Pradhan Mantri Awas Yojana (PMAY-U)



Proposal for 127 projects with 52,773 validated Beneficiaries under vertical 4 – BLC (N) Presented to 26th CSMC Dated 25-09-2017



State Urban Development Agency (SUDA), Government of Uttar Pradesh

PROGRESS OF PMAY (U)



| Indicators | Current Status (No.) |
|--|--|
| Cities Approved | 628 Nos |
| Total Application Received after De duplication | 27,34,293 |
| Total Physical Validation completed in ULB's Total no of Applications physically Validated Demand Survey Completed . SECC 2011 data linkage | 454 ULBs 17,70,594 415 ULBs 28% average |
| Cases accepted/rejected (including deduplication) | <u>5,89,736/4,09,497</u> (7,71,361 entry is in process) |
| Whether HFAPoA Submitted | 69 cities |
| Whether AIP Submitted | No |
| Whether HFAPoA & AIP entered in MIS | Under Progress |
| SLTC/CLTC staffs approved vs. placed | SLTC/CLTC staff will be placed by next month. |
| Target of DUs in 2017-18 | 5,00,000 Dus |
| State Budgetary Provision for PMAY (U) in 2017-18 | 3000 cr |



STATUS OF MANDATORY CONDITIONS

| Mandatory conditions | Current Status |
|--|---|
| Dispensing the need for separate Non Agricultural (NA) Permission | Complied |
| Prepare/amend their Master Plans earmarking land for Affordable Housing | Under Progress |
| Single-window, time bound clearance for layout approval and building permissions | Complied |
| Adopt the approach of deemed building permission and layout approval on the basis of pre-approved lay outs and building plans. | Complied |
| Amend or legislate existing rent laws on the lines of the Model Tenancy Act. | Under Progress |
| Additional Floor Area Ratio (FAR)/Floor Space Index (FSI)/ Transferable Development Rights (TDR) and relaxed density norms. | Provision for Additional FAR / FSI done and TDR is under process |

INTERFACE WITH MIS



| Indicators | Current Status (No.) |
|--|--|
| Survey entry made (%) | 38.10% |
| Projects approved: | 348 |
| Projects entered (7A/B/C/D) | 285 |
| DUs approved under BLC | 1,08,830 |
| Beneficiaries attached | 64105 |
| Houses geo-tagged | 1381 |
| Total fund transferred through DBT (Rs. Lakhs) | Fund Transferred is under process. |
| National Electronic Funds Transfer (NEFT) | - |
| ■PFMS/ DBT | SLNA registered under PFMS and ULBs registration is under progress |
| Aadhar Payment Bridge (APB) | - |

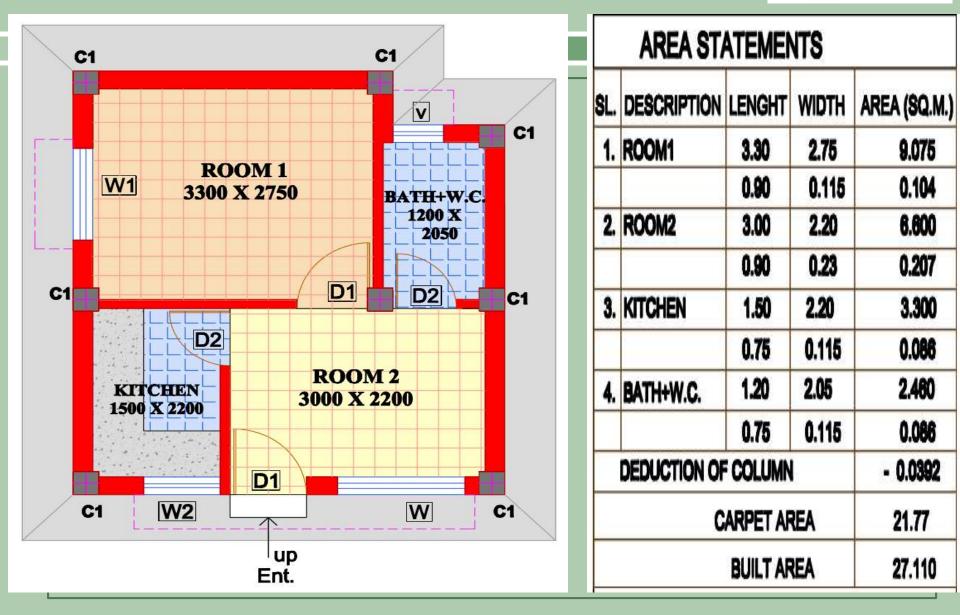
PROGRESS OF PROJECTS



| Verticals | Houses Approved | Tendered | Work order | Grou | Completed | | | |
|--|--------------------|----------|---------------|------------|-----------|------|-------|---|
| | Approved | | Issued | Foundation | Lintel | Roof | Total | |
| ■ISSR | - | - | - | - | - | - | - | - |
| ■AHP | - | - | - | - | - | - | - | - |
| ■BLC (New) | 1,08,330 | | | 1381 | | | | |
| ■BLC (Enhancement) | - | - | - | - | - | - | - | - |
| ■Total | - | - | - | - | - | - | - | - |
| •CLSS Till 26.09.2017, 1977 Loans sanctioned and amount disbursed is Rs. 15056.10 Lakhs | | | | | | | | |
| Note: Provide the details of relevant projects | | | | | | | | |

Proposed DU Layout Plan & Room Sizes





प्रधान मंत्री

आवास योजना-शहरी

Distribution of Allocation Letter in Varanasi



CM visit on PMAY (U) Model House, Lucknow











Awareness Programme in Gorakhpur





Newspaper Clippings

















Tentative Road Map - 2022



| Year | | Total in | | | |
|---------|----------|----------|------|------|-------|
| | BLC(N/E) | AHP | ISSR | CLSS | Lakh |
| 2017-18 | 2.00 | 2.00 | — | 1.00 | 5.00 |
| 2018-19 | 2.00 | 1.50 | 0.20 | 1.00 | 4.70 |
| 2019-20 | 0.50 | 1.00 | — | 1.00 | 2.50 |
| 2020-21 | _ | _ | _ | 1.00 | 1.00 |
| 2021-22 | _ | _ | — | 1.00 | 1.00 |
| Total | 4.50 | 4.50 | 0.20 | 5.00 | 14.20 |

Note:-

•Target of AHP component is related to Housing Department, Govt of UP.

•Target of ISSR component depend on consent of tenable slum dwellers on the Govt. Land.

•Target of CLSS component depends upon the loan sanctioning by banks / PLIs and for this component HUDCO and NHB.

Quarterly Target of EWS for Financial Year

<u>2017-18</u>



| Vertical | First Quarter (Apr 17 to Jun 17) | Second Quarter (Jul 17 to Sep17) | Third Quarter (Oct 17 to Dec 17) | Fourth Quarter (Jan 18 to Mar 18) | Total EWS Houses Numbers |
|----------|---|---|---|--|--------------------------------|
| ISSR | NIL | NIL | NIL | NIL | - |
| AHP# | - | 25,000 | 75,000 | 1,00,000 | 2,00,000 |
| BLC(N/E) | 25,000* | 35,000* | 40,000 | 1,00,000 | 2,00,000 |
| Total | 25,000 | 60,000 | 2,15,000 | 2,00,000 | 4,00,000 |
| CLSS** | 20,000 | 20,000 | 30,000 | 30,000 | 1,00,000 |

- # In Financial Year 2017-18, target given for Awas Department is 2,00,000 Houses
- *Against 25,000 Houses under BLC (N/E), 44,335 Houses were approved in first quarter and against 35,000 Houses 64,495 Houses were approved till August'2017
- **Progress of CLSS depends on approvals by banks

TARGET VS ACHIEVEMENT OF TILL DATE (BLC COMPONENT)

प्रधान मंत्री

आवास योजना-शहरी



PROJECT PROPOSAL BRIEF for



Verified Beneficiaries

Amount in Lakh

| Earth Quake Zone Classification | Proposed DUs under BLC N | Central Share (1.5L) | State Share (1L) | Beneficiary Share | Total Cost |
|------------------------------------|-----------------------------|----------------------|------------------|----------------------|------------|
| <u>Zone 2</u> | 848 | 1272.00 | 848.00 | 729.28 | 2849.28 |
| Zone 3 | 25932 | 38898.00 | 25932.00 | 22256.82 | 87086.82 |
| Zone 4 | 25521 | 38281.50 | 25521.00 | 33232.61 | 97035.11 |
| Black Cotton Soil | Black Cotton Soil 472 | | 472.00 | 613.83 | 1793.83 |
| Total | 52773 | 79159.50 | 52773.00 | 56832.54 | 188765.04 |

<u>Cost of DU in Zone II, Zone III – 3.36 Lakh & Cost of DU in BCS & Zone IV – 3.80</u> Lakh

PROJECT PROPOSAL BRIEF for



Verified Beneficiaries

| Verticals | | ISSR | ŀ | AHP | BL | .C (New) | BLC (E) | Remarks |
|---|------------------|------------------|------|-----------|---------|-----------|-------------|--------------------|
| ■No. of Projects | | - | | - | 127 Nos | | - | |
| ■No. of DUs | | | | | 52 | ,773 Nos | | |
| ■Project Cost in Lc | ıkh | | | | 1,8 | 88,765.04 | | |
| ■Central Share in | Lakh | | | | 79 | 9,159.50 | | |
| ■State Share in La | ıkh | | | | 52,773 | | | |
| ULB Share in Lakh | | | | | - | | | |
| ■Beneficiary Shar | e in Lakh | | | 56,832.54 | | | | |
| Verticals (Rs. Lakhs) | Per Unit Cost | Central Share | | State S | Share | ULB Share | Benf. Share | Completion Time |
| ■BLC N - Zone2 & Zone 3 | 3.36 | 1.50 | | 1.(| 1.00 - | | 0.86 | 15 months |
| ■BLC N – Zone II & Zone3 (BCS) & Zone 4 | 3.80 | 1.50 | 1.50 | | - 00 | | 1.30 | 15 Months |

PROJECT PROPOSAL BRIEF



| Checklist | Status (Y/N) |
|--|--|
| Layout plan(as per NBC norms) Attached | Yes, attached |
| SLAC/SLSMC approval/Minutes submitted | SLAC approval on 25/09/2017 & SLSMC approval on 25/09/2017 |
| Land title status (encumbrance free) | Yes for 52,773 Beneficiaries |
| Beneficiary list (BLC) submitted | Yes |
| No. of Beneficiaries with Aadhar ID | 52,773 Nos |
| No. of Beneficiaries with other Unique ID | - |
| No. of Aadhar seeded Bank accounts | - |
| Status of physical & social infrastructure | Provisions will be made at ULB Level |
| Implementation plan/Completion period | 15 Months |
| Beneficiary consent sought | Yes |

BEST PRACTICE/INNOVATION



Innovative technology Adopted

Best practice to be shared

1. Systematic approach has been adopted for demand survey.

2. Development of dedicated portal for Demand generation: Total demand generated through this portal is12,14,151 Nos.

Details of IEC initiatives

1. Organization of workshops at State Level, District Level an ULB Level.

2. Organization of Awareness camps at community level for better participation.

3. Frequent Newspaper Advertisement regarding demand survey under PMAY (U) and its benefits.

4. Verification of beneficiary through Call center

Progress of BSUP-IHSDP

Physical

Progress

| S. No. | Scheme Name | Total Sanction | No. | of DUs | Physical Progress | | | | Completion Certificate | | |
|-----------|----------------|-------------------|-----------------|--------------------|----------------------|--------------------|-----------------|----------|------------------------|-------------|--|
| | | Project | Sanction DUs | After Surrender | DUs Complete d | DUs in Progress | DUs Allotted | Occupied | Received | Sent to Gol | |
| 1 | 2 | 3 | 4 | 5 | 6 | 7 | 8 | 9 | 10 | 11 | |
| 1 | BSUP | 69 / 67 | 68217 | 45599 | 41400 | 4199 | 40885 | 36564 | 5 | 5 | |
| 2 | IHSDP | 164 / 159 | 47399 | 37818 | 33352 | 4466 | 28683 | 24427 | 15 | 14 | |
| | Total | 233 / 226 | 115616 | 83417 | 74752 | 8665 | 69568 | 60991 | 20 | 19 | |

Financial Progress

(Amt. in cr.)

| S. | Scheme Name | Project Cost | | Amount of ACA | | Release | ACA to | ACA | | Total UC | Balance UC |
|-----|----------------|--------------|--------------------|---------------|--------------------|------------------|--------------|----------|------------------------|----------|---------------|
| No. | | Sanction | After Surrender | Sanction | After Surrender | amount of ACA | be refund | refunded | ACA to be refund | sent | |
| 1 | 2 | 3 | 4 | 5 | 6 | 7 | 8 | 9 | 10 | 11 | 12 |
| 1 | BSUP | 2353.80 | 1637.66 | 1149.04 | 798.03 | 876.31 | 78.28 | 78.28 | 0.00 | 736.83 | 61.20 |
| 2 | IHSDP | 1325.10 | 987.67 | 845.76 | 624.41 | 718.19 | 93.78 | 93.78 | 0.00 | 571.2 | 53.21 |
| | Total | 3678.90 | 2625.33 | 1994.80 | 1422.44 | 1594.50 | 172.06 | 172.06 | 0.00 | 1308.03 | 114.41 |

PROGRESS OF BSUP & IHSDP



Thanks...