Pradhan Mantri Awas Yojana (PMAY-U)



Proposal for 12 projects with 10,131 EWS Houses under Vertical-3 AHP Proposal for 105 projects with 38,831 validated Beneficiaries under Vertical 4 – BLC (N) Proposal for 12 projects with 1,309 validated Beneficiaries under Vertical 4 – BLC (E)

Presented to 39th CSMC Dated 30-10-2018



State Urban Development Agency (SUDA), Government of Uttar Pradesh

PROGRESS OF PMAY (U)



Indicators	Current Status (No.)
Cities Approved	653 Nos
Total Application Received after De duplication	27,64,203
 Total Physical Validation completed in ULB's Total no of Applications physically Validated Demand Survey Completed . SECC 2011 data linkage 	635 ULBs 24,61,462 601 ULBs 28% average
 Cases accepted/rejected (including deduplication) 	15,55,252/11,36,044
Whether HFAPoA Submitted	29 HFAPoA submitted to MoHUA after SLSMC
Whether AIP Submitted	No
Whether HFAPoA & AIP entered in MIS	Under Progress
SLTC/CLTC staffs approved vs. placed	SLTC – 07 and CLTC – 75
Target of DUs in 2018-19	5,20,000 DUs
State Budgetary Provision for PMAY (U)	2217.24 Cr.

प्रधान मंत्री आवास योजना-शहरी Pradhan Mantri Awas Yojana-Urban

STATUS OF MANDATORY CONDITIONS

Mandatory conditions	Current Status
Dispensing the need for separate Non Agricultural (NA) Permission	Complied
Prepare/amend their Master Plans earmarking land for Affordable Housing	Under Progress
Single-window, time bound clearance for layout approval and building permissions	Complied
Adopt the approach of deemed building permission and layout approval on the basis of pre-approved lay outs and building plans.	Complied
Amend or legislate existing rent laws on the lines of the Model Tenancy Act.	Under Progress
Additional Floor Area Ratio (FAR)/Floor Space Index (FSI)/ Transferable Development Rights (TDR) and relaxed density norms.	Provision for Additional FAR / FSI done and TDR is under process

INTERFACE WITH MIS



Indicators	Current Status (No.)
Projects approved:	1987
Projects entered (7A/B/C/D)	1987
DUs approved under BLC	5,84,976
Beneficiaries attached	4,54,512
Houses geo-tagged	2,15,439
Total fund transferred through DBT (Rs. Lakhs)	2,30,575.67
 National Electronic Funds Transfer (NEFT) 	_
■PFMS/ DBT	In BLC vertical, Rs 2135.95 Cr. released to 1,76,152 beneficiaries through PFMS portal and in AHP vertical, Rs. 169.80 Cr. released to different development authorities and Awas Vikas Parishad, Lucknow as Ist installment
Aadhar Payment Bridge (APB)	

PROGRESS OF PROJECTS



Verticals	Houses Approved	Tendered	Work order	Gro	ounded/Ir	Completed		
			Issued	Foundation	Lintel	Roof	Total	
ISSR	-	-	-	-	-	-	-	-
AHP	98,049	25,998	23,790	1,808	3,287	526	5,621	-
BLC (N/E)	5,84,976	-	-	1,49,881	41,765	17,368	2,15,439	6,425
Total	6,83,025	-	-	1,51,689	45,052	17,894	2,21,060	6,425
CLSS		Till 25.10.2018, upfront subsidy of Rs 247.28 Cr. released to 11,799 beneficiaries.						

Note: Provide the details of relevant projects

PROJECT PROPOSAL BRIEF for



Verified Beneficiaries

Verticals	ISSR	AHP	BLC (New)	BLC (E)	Remarks
■No. of Projects	-	12	105	12	
■No. of DUs		10131	38831	1309	
Project Cost in Lakh		67912.33	140420.59	3294.84	
■Central Share in Lakh		15196.50	58246.50	1963.50	
■State Share in Lakh		10131.00	38831.00	1297.72	
■ULB/ IA Share in Lakh		22697.08	-	-	
Beneficiary Share in Lakh		19887.75	43343.09	33.62	

Amount in Lakh

Verticals	Per Unit Cost	Central Share	State Share	ULB/ IA Share	Benf. Share	Completion Time
AHP Project	4.50	1.50	1.00	2.50	2.00	18-24 Months
■BLC N - Zone2 & Zone 3	3.36	1.50	1.00	-	0.86	15 Months
■BLC N – Zone3 (BCS) & Zone 4	3.80	1.50	1.00	-	1.30	15 Months

PROJECT PROPOSAL BRIEF for



EWS Houses under AHP Vertical

12 Projects in 07 Districts comprising 10,131 EWS Dwelling Units under AHP was recommend for the approval by SLAC held on 26/10/2018.

#	Authority Name	District	Nos. of EWS DUs	Central Share	State Share	Ben. Share	IA Share	Project Cost
1	Aligarh Dev. Authority	Aligarh	4320	6480.00	4320.00	8640.00	13256.00	32696.00
	Muzaffarnagar Dev. Authority	Muzaffar nagar	400	600.00	400.00	800.00	530.27	2330.27
3	Varanasi Dev. Authority	Varanasi	454	681.00	454.00	908.00	796.00	2839.00
	M/s Mega Infradreams Consortium Bareilly Dev. Authority	Bareilly	1500	2250.00	1500.00	2700.00	0.00	6450.00
	M/s Sparsh Transport Carrier Pvt. Ltd. Bareilly Dev. Authority	Bareilly	192	288.00	192.00	345.60	0.00	825.60
	M/s SCC Builders Pvt. Ltd. Ghaziabad Dev. Authority	Ghaziabad	252	378.00	252.00	491.40	1995.07	3116.47

Saleable Cost of EWS DU as approved by State Rs. 4.50 Lakhs

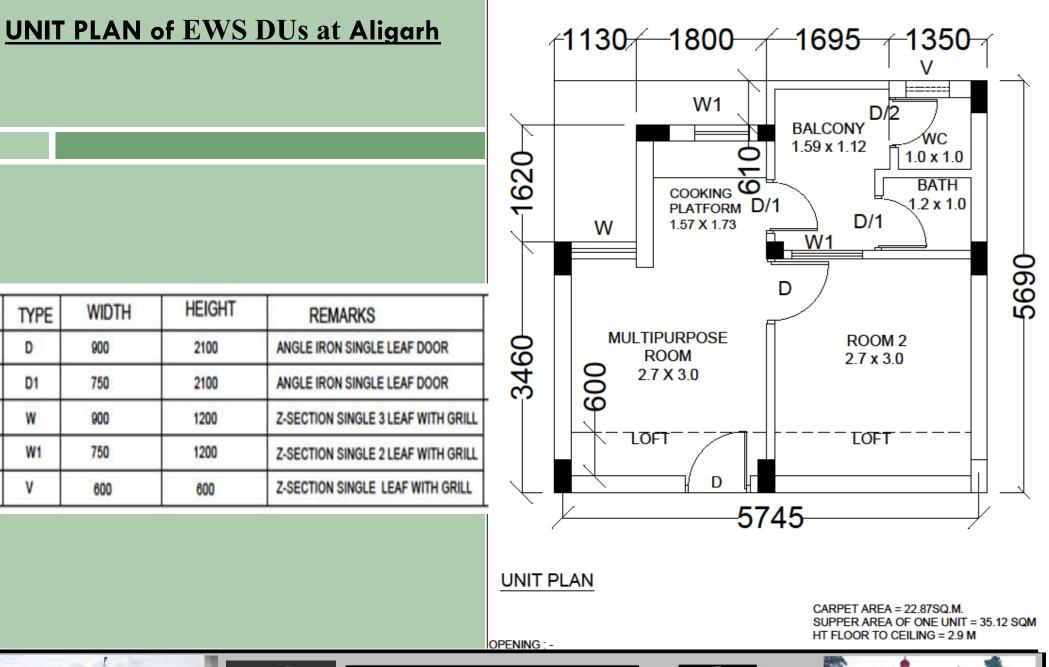
PROJECT PROPOSAL BRIEF for

EWS Houses under AHP Vertical



Amount in Lakh

#	Authority Name	District	Nos. of EWS DUs	Central Share	State Share	Ben. Share	IA Share	Project Cost
7	M/s Jai Ambey Estate P. Ltd. Ghaziabad Dev. Authority	Ghaziabad	147	220.50	147.00	286.65	1170.29	1824.44
8	M/s Ajnara India Ltd. Ghaziabad Dev. Authority	Ghaziabad	318	477.00	318.00	620.10	2725.00	4140.10
9	Hapur-Pilakhuwa Development Authority	Hapur	264	396.00	264.00	528.00	461.00	1649.00
10	M/s Radha Swami Infra Developers Pvt.Ltd. Jhansi Dev. Authority	Jhansi	1180	1770.00	1180.00	2360.00	849.60	6159.60
11	M/s Mac Infra City Pvt. Ltd. Jhansi Dev. Authority	Jhansi	624	936.00	624.00	1248.00	449.28	3257.28
12	M/s Surendra Rai Jhansi Dev. Authority	Jhansi	480	720.00	480.00	960.00	464.57	2624.57
	Total		10131	15196.50	10131.00	19887.75	22697.08	67912.33





PMAY GROUP HOUSING Aligarh Development Authority DESIGN EVOLUTION





Unit Plan of EWS DUs at Varanasi under AHP.


AFFORDABLE HOUSING, KURAHUA PARGANA UNDER PMA at Varanasi (Uttar Pradesh) Balcony (2000×900) Kitchen (1800x1320) Toilet (1000×2185) Drg Room Bed (2930x3600) Room (3115x2200) SINGLE UNIT LAYOUT CLIENT TECHNICAL CONSULTANT -

VARANASI DEVELOPMENT AUTHORITY

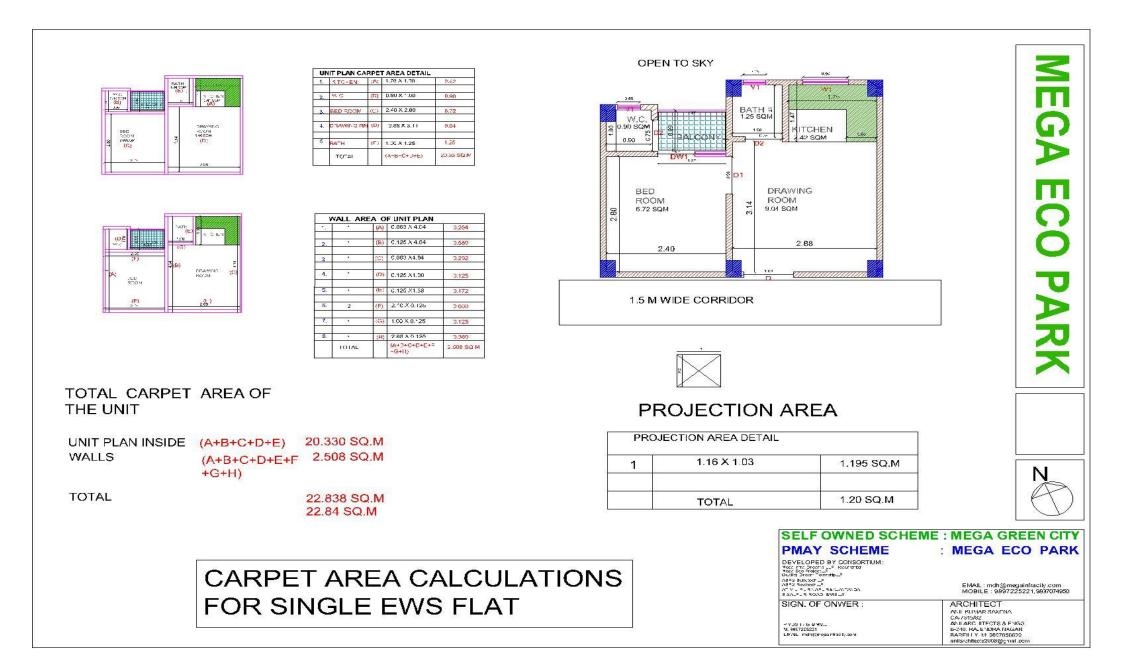
INTEGRATED STUDIO FOR ENVIRONMENTAL EFFORTS & DEVELOPMENT PVT LTD

Unit Plan of SCC Blassom (EWS DUs) at Ghaziabad under AHP.










Drawing & Design of EWS DUs at Jhansi under AHP.



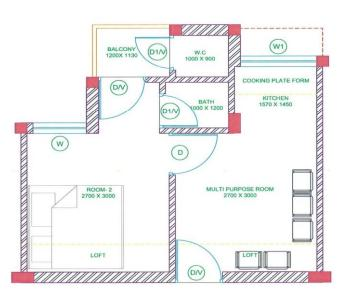
DOOR & WINDOW SCHEDULE							
S.No.	TYPE	WIDTH	HEIGHT	REMARK			
1	D/V	900	2700	ANGLE IRON SINGLE LEAF DOOR			
2	D1/V	750	2700	ANGLE IRON SINGLE LEAF DOOR			
3	D	900	2100	ANGLE IRON SINGLE LEAF DOOR			
4	D1	750	2100	ANGLE IRON SINGLE LEAF DOOR			
5	W	1200	1200	Z- SECTION SINGLE 3 LEAF WITH GRILL			
6	W1	1000	1050	Z- SECTION SINGLE 3 LEAF WITH GRILL			
7	V	600	600	Z- SECTION SINGLE LEAF WITH GRILL			

	AREA STATEMENT	
S.No.	DISCRIPTION	AREA- Sq.m
1.	CARPET AREA OF ONE UNIT (excluding balcony)	22.77
2.	SUPER AREA OF ONE UNIT (including balcony)	34.07



NOTE: 1 ALL DIMENSIONS ARE IN MM.UNLESS OTHER WISES OPECIFIED 2. WRITTEN DIMENSIONS & LEVELS ARE TO BE TAKEN IN PREFERENCE 1. THIS DRAWING IS THE COPYRIGHT OF THE DESIGN FRM AND IS THE COPYRIGHT OF THE REPRODUCED WITHOUT THE PERMISSION OF REPRODUCED WITHOUT THE PERMISSION OF

4. ANY DISCREPANCIES IN THE DRAWING SHOULD BE IMMEDIATELY BROUGHT INTO THE NOTICE OF THE ARCHITECT. 5 FOR PLUMBING & ELECTRICAL DETAILS PLEASE REFFER OUR DRAWINGS.







PROJECT PROPOSAL BRIEF for Verified Beneficiaries under BLC(N)

Amount in Lakh

Earth Quake Zone Classification	Proposed DUs under BLC (N)	Central Share (1.5L)	State Share (1L)	Beneficiary Share	Total Cost
Zone -III	16216	24324.00	16216.00	13921.03	54461.03
Zone -IV	22244	33366.00	22244.00	28939.76	84549.76
<u>BCS</u>	371	556.50	371.00	482.30	1409.80
Total	38,831	58,246.50	38,831.00	43,343.09	1,404,20.59

Cost of DU in Zone II/Zone III – 3.36 Lakh & Cost of DU in BCS & Zone IV – 3.80 Lakh



PROJECT PROPOSAL BRIEF for Verified Beneficiaries under BLC(E)

Amount in Lakh

Earth Quake Zone Classification	Proposed DUs under BLC (E)	Central Share (1.5L)	State Share (upto 1L)	Beneficiary Share	Total Cost
Zone -III	998	1497.00	998.00	33.62	2528.62
Zone -IV	311	466.50	299.72	0.00	766.22
Total	1309	1963.50	1297.72	33.62	3294.84

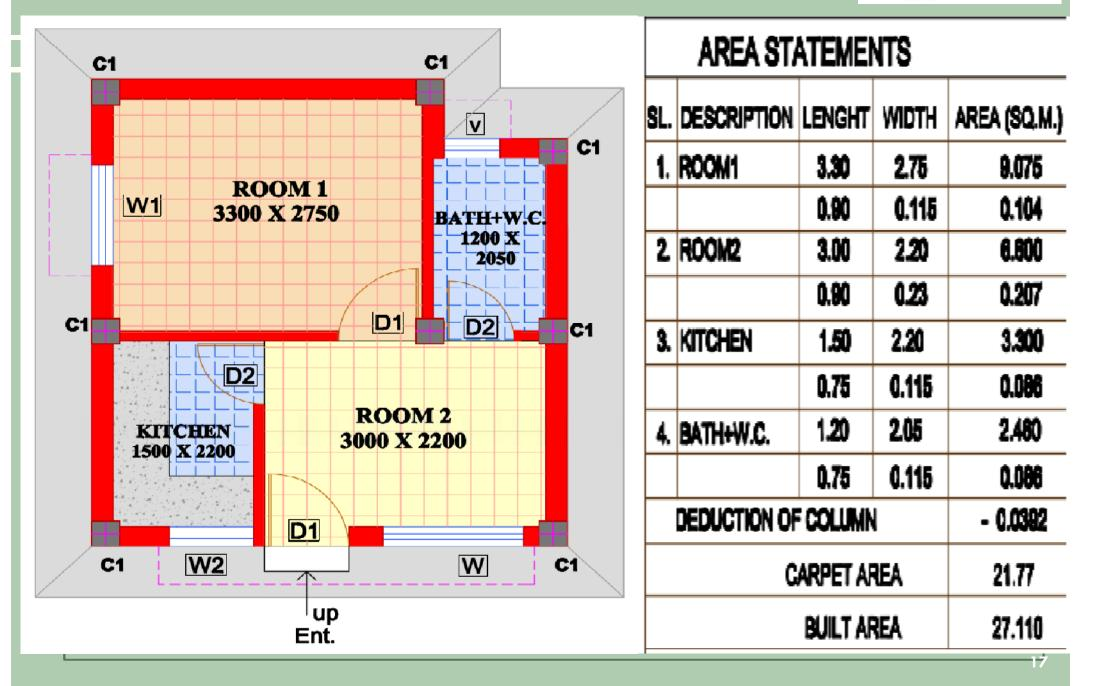
PROJECT PROPOSAL BRIEF



Checklist	Status (Y/N)
Layout plan(as per NBC norms) Attached	Yes, attached
SLAC/SLSMC approval/Minutes submitted	SLAC approval on 22/10/18 & 27/10/18 AND SLSMC approval on 27/10/18
Land title status (encumbrance free)	Yes for 40,140 Beneficiaries
Beneficiary list (BLC) submitted	Yes
No. of Beneficiaries with Aadhar ID	40,140 Nos
No. of Beneficiaries with other Unique ID	-
No. of Aadhar seeded Bank accounts	-
Status of physical & social infrastructure	Provisions will be made at ULB Level
Implementation plan/Completion period	15 Months
Beneficiary consent sought	Yes

Proposed DU Layout Plan & Room Sizes under BLC(N)





Completed houses under PMAY(U) in Varanasi district





श्रीमती मन्नी पत्नी श्री राजेश एस 25/26ए,भोजुबीर,सरसौली, श्विदासपुर,वाराणसी

श्रीमती मालती देवी पत्नी श्री नन्द लाल मौर्य १८/५६,हाल गांव,जैतपुरा, बघवा नाला,पहड़िया,वाराणसी

Completed houses under PMAY(U) in Varanasi district





श्रीमती कमला देवी पत्नी श्री हुबलाल 22/71,पुराना पुल, पुलकोहना,वाराणसी

श्रीमती रीता देवी पत्नी श्री गौरीशंकर मौर्य ए १८/५६,हाल गांव,जैतपुरा, बघवा नाला,पहड़िया,वाराणसी

Completed houses under PMAY(U) in Gorakhpur district





श्रीमती मतिया देवी पत्नी श्री कोइल राजमर नकहा न0 1, वार्ड न0 19,गोरखपुर

श्रीमती आशा पत्नी श्री दिनेश वार्ड न० ७,गोरखपुर

Completed houses under PMAY(U) in Lucknow district





श्रीमती जगरानी पत्नी श्री जयपाल बक्शी का तालाब लखनऊ

श्रीमती मीरा पत्नी श्री रोशन लाल 149,बक्शी का तालाब

लखनऊ

Completed houses under PMAY(U) in Ambedkar Nagar district





श्री धमेन्द्र पुत्र श्री रामदास 262,किछौछा, अकबरपुर,अम्बेडकर नगर

श्रीमती शीला पत्नी श्री सुरजन वार्ड न० ७,अकबरपुर, अम्बेडकर नगर

प्रधान मंत्री आवास योजना-शहरी Pradhan Mantri Awas Yojana-Urban

Completed houses under PMAY(U) in Muzaffar Nagar district



श्री ईश्वर दयाल पुत्र श्री तुंगल सिंह पछाला पूर्वी,वार्ड न0 2,बुढाना, मुजफ्फर नगर

श्री **पंकज कुमार** पुत्र श्री श्रद्वानन्द बाजार खुर्द वार्ड न0 4, मुजफ्फर नगर

Completed houses under PMAY(U) in Farrukhabad district





श्री वाजिद अली पुत्र श्री अमजद अली वार्डन0 15, कायमगंज, फर्रुखाबाद

श्रीमती रामा देवी पत्नी श्री रामनाथ स्वामीविवेकानन्द **नगर,वार्ड न0 2,** फर्रुखाबाद

Tentative Road Map - 2022



Year		Total in			
Ital	BLC(N/E)	AHP	ISSR	CLSS	Lakh
2017-18	2.00	2.00	ó	1.00	5.00
2018-19	2.00	1.50	0.20	1.00	4.70
2019-20	0.50	1.00	ó	1.00	2.50
2020-21	ó	ó	ó	1.00	1.00
2021-22	ó	ó	ó	1.00	1.00
Total	4.50	4.50	0.20	5.00	14.20

Note:-

ÉTarget of AHP component is related to Housing Department, Govt of UP.

ÉTarget of ISSR component depend on consent of tenable slum dwellers on the Govt. Land.

ÉTarget of CLSS component depends upon the loan sanctioning by banks / PLIs and for this component HUDCO and NHB.

BEST PRACTICE/ INNOVATION



Innovative technology Adopted

Best practice to be shared

- 1. Systematic approach has been adopted for demand survey.
- 2. Provision of giving fund of **Rs 0.50 Lac** to beneficiaries of BLC vertical as 1^{st} installment at zero level for construction of their house.

Details of IEC initiatives

- 1. Organization of workshops at State Level, District Level an ULB Level.
- 2. Organization of Awareness camps at community level for better participation.
- 3. Frequent Newspaper Advertisement regarding demand survey under PMAY (U) and its benefits.
- 4. Verification of beneficiary through Call center.

RAY – AT A GLANCE

Financial Status -

							(Amt in Cr.)	
project Approved	No of cities covered	Total Project Cost	ACA Committed	ACA released	Total fund released by SUDA (CS+SS)	Total Expenditure against fund released	UC sent to Gol	
18	16	574.26	279.22	170.61	285.97	207.22	109.31	

(Amt in Cr)

RAY – AT A GLANCE

Physical Status -

project Approved	DUs Sanctioned	DUs Type	DUs Completed	DUs in Progress	DU Occupied	DUs Unoccupied
18	8409	IN-SITU / Relocation	4166	578	4166	0

Progress of ray - Pokhar Purva slum of Kanpur (Housing)



Progress of ray - Jhansi (Housing)




Progress of BSUP-IHSDP

Physical Progress

S. No.	Scheme Name	Total Sanction Project	No. o	f DUs	Physical Progress				Completion Certificate		
			Sanction DUs	After Surrender	DUs Complete d	DUs in Progress	DUs Allotted	Occupied		Sent to Gol	
1	2	3	4	5	6	7	8	9	10	11	
1	BSUP	69 / 67	68217	45599	42827	2772	44998	38706	6	6	
2	IHSDP	164 / 159	47399	37818	34734	3084	30079	27744	26	26	
	Total	233 / 226	115616	83417	77561	5856	75077	66450	32	32	

Financ	Financial Progress (Amt. in cr.)										
S.	Scheme Name	Project Cost		Amount of ACA			ACA to be		Balance	Total UC	Balance
No.		Sanction	After Surrender	Sanction	After Surrender	amount of ACA	refund	refunded	ACA to be refund	sent	UC
1	2	3	4	5	6	7	8	9	10	11	12
1	BSUP	2353.80	1637.66	1149.04	798.03	876.31	78.28	78.28	0.00	736.83	61.20
2	IHSDP	1325.10	987.67	845.76	624.41	718.19	93.78	93.78	0.00	590.95	33.46
	Total	3678.90	2625.33	1994.80	1422.44	1594.50	172.06	172.06	0.00	1327.78	94.66

PROGRESS OF BSUP & IHSDP



Thanks...