



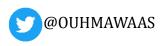


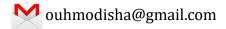
49 Projects for approval under BLC vertical Presented to 38th CSMC on 26th Sept. 2018 at New Delhi

Housing and Urban Development Department Government of Odisha

AWAAS : Odisha Urban Housing Mission (OUHM)











Progress of PMAY (U)



Progress of PMAY (U)



Indicators	Current Status
 Cities Approved 	111
 Demand Survey Completed 	Yes
 Total Demand 	6.87 Lakhs
 Demand received through Common Service Centre and Online Application 	4508
 Cases accepted/rejected (out of CSC demand) 	Accepted-1432, Pending- 3050, Rejected-26
 Whether HFAPoA Submitted 	Yes
 Whether AIP Submitted 	Will be submitted along with HFAPoA
 Whether HFAPoA & AIP entered in MIS 	-
 SLTC/CLTC staffs approved vs. placed 	SLTC- 1/ CLTC- 72 (Agreement Signed)
 Target of DUs in 2018-19 	1,83,000
State Budgetary Provision for PMAY (U) in 2018-19	700 Cr.

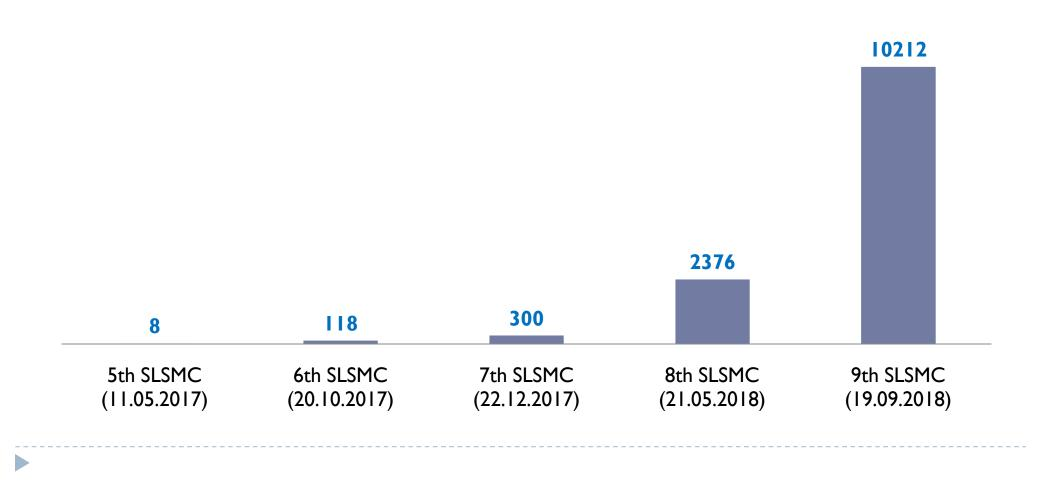
Key interventions In Legislative/ Regulatory Reforms



- Establishment of AWAAS- Odisha Urban Housing Mission
- Establishment of District Urban Housing Societies in 30 +1 districts.
- **CDP Land Implementation Policy (CLIP)**, 2015
- Policy on Housing for All in urban areas of Odisha, 2015
- ODA Amendment Act, 2015
- Odisha Apartment Ownership Act
- TDR Rules notified
- Policy on Rehabilitation of slum / project evicted people notified
- The Odisha Land Rights to Slum Dwellers Act, 2017

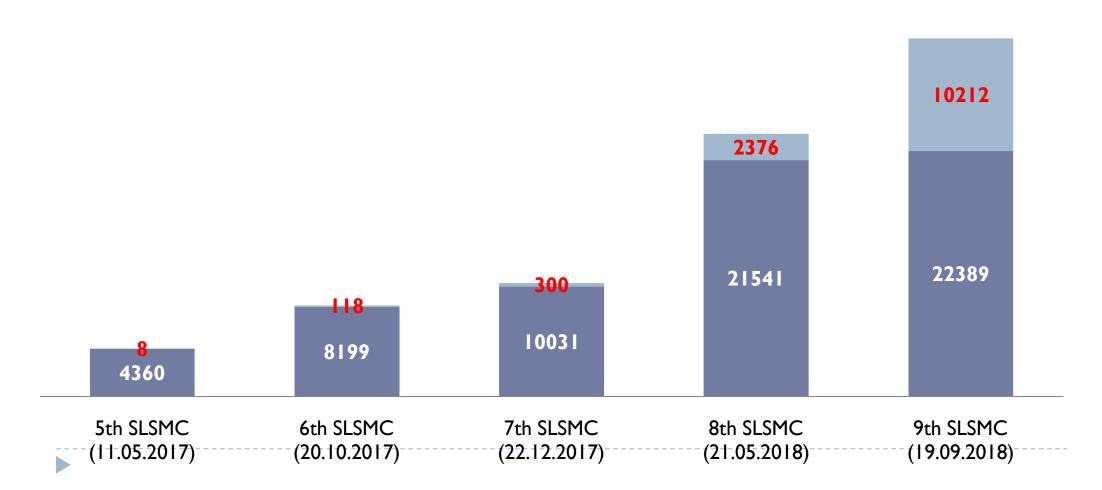
Physical Progress of BLC-PMAY

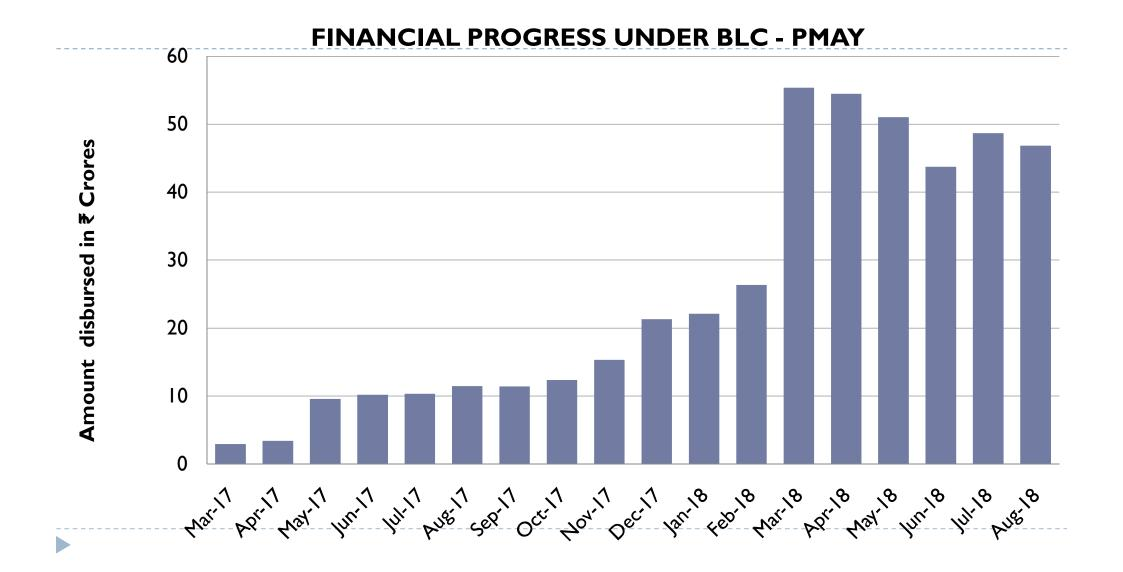
Completed



Physical Progress under BLC-PMAY







Progress of on-going projects under PMAY (U)

Verticals	Houses	Tendered	Work order	Gro	unded/I	n Progress	5	Completed	
verticals	Approved	Tenuereu	Issued	Foundation	Lintel	Roof	Total	completeu	
• ISSR	7300	Yes	2500	Condition precedent period is going on					
• AHP	6462	Yes	5262	-do-					
BLC (New)	59121	NA	41753	3042	6873	12474	22389	10212	
 BLC (Enhancement) 									
• Total	72891		49515	3042	6873	12474	22389	10212	
• CLSS	No. of loan s	anctioned							



Interface with MIS



Indicators	Current Status (No.)
 Survey entry made 	83,401
Projects approved:	234 (BLC-227, ISSR-3, AHP-4)
 Projects entered (7A/B/C/D) 	232
 DUs approved under BLC 	59,121
 Beneficiaries attached 	48280(TOTAL),45923(BLC)
 Houses geo-tagged 	35,222
Total fund transferred through DBT (Rs. Lakhs)	Rs. 48004 Lakh
 National Electronic Funds Transfer (NEFT) 	76.30 Lakh
PFMS/ DBT	48080.30
 Aadhar Payment Bridge (APB) 	

Roadmap for PMAY in Odisha

	De	emand		Year-wise Phasing Plan							
SI. No.	Vertical Survey conduct		SI. No	Vertical							
		for HFAPoA	I	ISSR	30,000	60000	38,830	1,28,830			
1	ISSR	1,28,830									
2	АНР	94,896	2	AHP	5,000	40,000	49896	94,896			
3	CLSS	3,404	3	BLC	I,48,000	57,566	0	2,05,566			
4	BLC	2,05,566									
	TOTAL	4,32,696		Total	I,83,000	I,57,566	88,726	4,29,292			

Distribution of Land Rights Certificates and PMAY (U)

Schedule for Distribution of Land Rights Certificates (LRC)									
SI.No.	Month/Year	No. of ULBs	No. Of Slums	No. of LRC					
T	Sept. 2018	35	268	15,000					
2	Oct. 2018	34	620	49,000					
3	Dec. 2018	30	991	1,20,000					
	Total	99	1879	1,84,000					

PHASING PLAN UNDER PMAY (U) FOR F.Y. 2018-19

Components	September	October	November	December	January	February	March	Total
ISSR	0	0	0	0	10,000	10,000	10,000	30,000
АНР	0	0	0	5,000	0	0	0	5,000
BLC	12,000	16,000	20,000	30,000	30,000	20,000	20,000	1,48,000
Total	12,000	16,000	20,000	35,000	40,000	30,000	30,000	1,83,000





Project proposals for approval under BLC of PMAY (U)



PROJECT PROPOSAL BRIEF



Verticals		ISSR	AHP	BLC (New)	BLC (E)	Remarks
 No. of Proje 	No. of Projects		-	49	-	
• No. of DUs		-	-	13421	-	
Project Cos	t (In lakhs)	-	-	39970.50	-	
Central Sha	ire	-	-	20131.5	-	
 State Share 		-	-	6710.5	-	
• ULB Share		-	-	0.00	-	
Beneficiary Share		-	-	13128.5	-	
Verticals (Rs. Lakhs)	Per Unit Cost	Central Share	State Share	ULB Share	Benf. Share	Completion Time

(Rs. Lakhs)	Per Unit Cost	Central Share	State Share	ULB Share	Benf. Share	Time	
 ISSR 	-	-	-	-	-	-	
• AHP	-	-	-	-	-	-	
 BLC (N/E) 	3.00	1.50	0.50	0.00	1.00	120 days	-



PROJECT PROPOSAL BRIEF



Checklist	Status (Y/N)		
 Layout plan(as per NBC norms) 	Yes		
 SLAC/SLSMC approval/Minutes submitted 	Yes, SLAC on 18-09-2018 SLSMC on 19-09-2018		
 Land title status (encumbrance free) 	Yes		
 Beneficiary list (BLC) submitted 	Yes		
 No. of Beneficiaries with Aadhar ID 	13421		
 No. of Beneficiaries with other Unique ID 	-		
 No. of Aadhar seeded Bank accounts 	13421		
 Status of physical & social infrastructure 	Available in all ULBs		
 Implementation plan/Completion period 	120 days		
 Beneficiary consent sought 	Yes		





PROPOSALS OF 9TH SLSMC



Other Recommendations of the 9th SLSMC Submitted For Approval of CSMC



I. II9 CLTC professionals for II4 ULBs with I professional each for the I09 Municipalities and NACs and 2 each for the 5 corporations.

Currently, 72 professionals have been engaged in 114 ULBs.

2. Substitution of 43 deceased beneficiaries by their legal heirs.

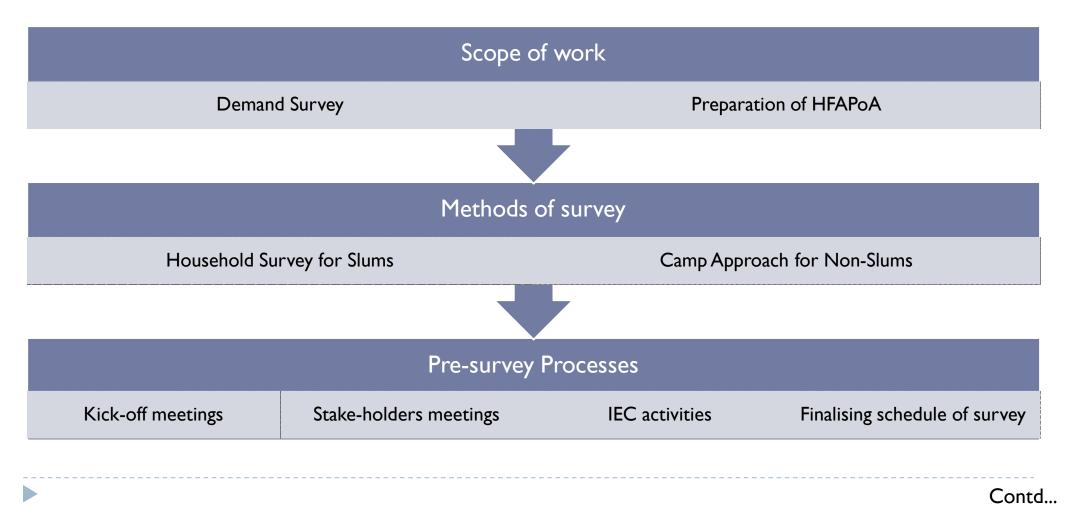
3. HFAPoA reports of four towns.

Another 65 HFAPoAs shall be submitted in the month of October. Balance HFAPoAs shall be submitted in November. AIPs shall be submitted along with HFAPoAs.



Methodology and Approach Adopted for Preparation of HFAPoA

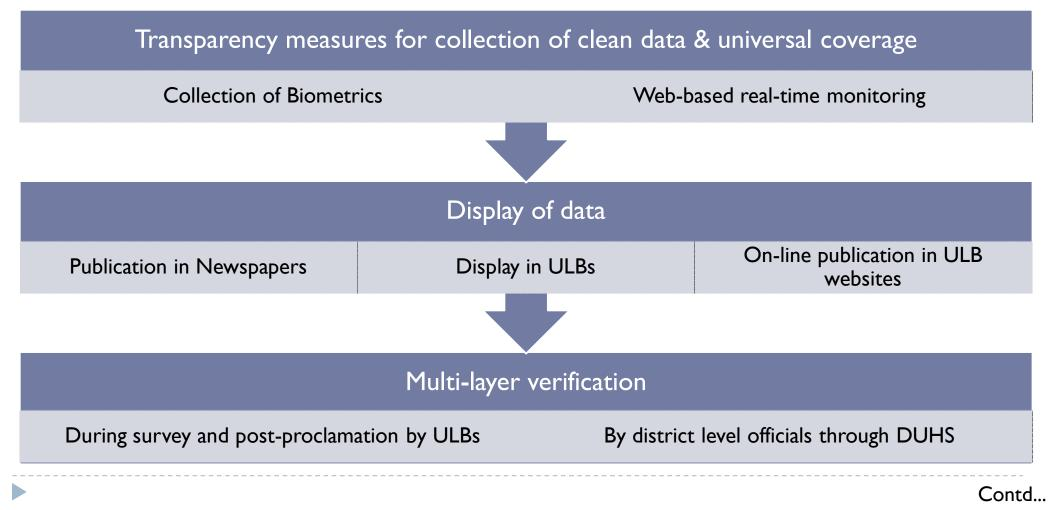






Methodology and Approach Adopted for Preparation of HFAPoA

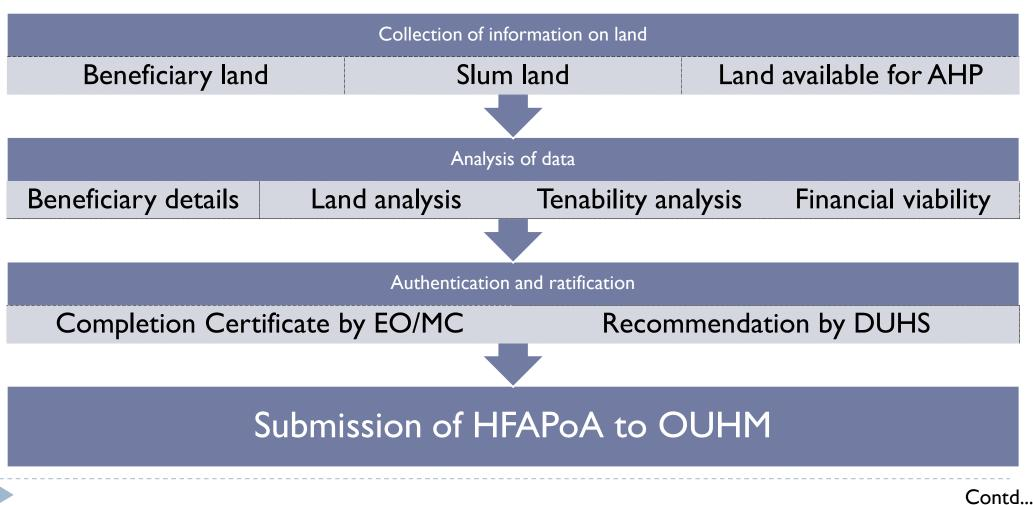






Methodology and Approach Adopted for Preparation of HFAPoA







Details of The HFAPoAs



SI	Name of ULBs	Name of Agency	Housing Shortage As per DS for HFAPoA				Total	Housing Shortage	
No.			AHP	BLC	ISSR	CLSS		as per SECC	
1	Jaleswar Municipality		88	1592	0	441	2121	1975	
2	Nilagiri NAC	Vision EIS Consulting Pvt. Ltd.	1217	52	0	0	1269	2343	
3	Nuapada		650	1206	0	0	1856	1644	
4	Udala NAC		0	43	791	0	834	982	

Physical status of RAY Projects in Odisha

	PHYSICAL STATUS											
SI. No.	Name of the ULB	DUs Sar	nctioned	DUs Complete	ed	DUs to be surrendered	DUs in progress					
		DUs	Transit Houses	DUs	Transit Houses							
I	Bhubaneswar	2771	845	1440	120	-	33					
2	Berhampur	5053	-	646	-	3013	1394					
3	Cuttack	602	263	312	-	-	290					
4	Jajpur	1501	200	515	200	-	986					
	Total	9927	1308	2913	320	3013	4001					

Financial Status of RAY Projects in Odisha

	FINANCIAL STATUS											
SI. No	Name of the ULB	No. of	Approved Project	Funds r	eleased (ir	n Lakh)	UC Submitted (in Lakh)					
•		Proje cts	cost (in Lakh)	Central Share	State Share	Total	Central Share	State Share	Total			
Ι.	Bhubaneswar	4	19488.87	6185.52	5758.02	14048.08	4212.94	4436.88	8649.82			
2.	Cuttack	I	2583.32	431.11	1185.02	1616.13	431.11	444.32	875.43			
3.	Berhampur	9	27762.95	5553.20	8184.10	13737.30	3097.77	5556.02	8653.79			
4.	Jajpur	2	8373.01	1638.74	2736.81	4375.55	1395.97	1365.67	2761.64			
	TOTAL		58208.15	13808.57	17863.95	33777.06	9137.79	802.89	20940.68			



RAY Projects at Bhubaneswar






RAY Projects at Bhubaneswar



Patharabandha Slum Improvement Project



RAY Projects at Berhampur





RAY Projects at Bhubaneswar



Patharabandha Slum Improvement Project



RAY Projects in Berhampur and Bhubaneswar



Uttarmukhi site at Berhampur



Rangamatia site at Bhubaneswar



RAY Projects in Berhampur



Status of BSUP

JNOURM

BSUP

01	Name of the Project	:	Basic Services to Urban Poor (BSUP)
02	No. of Mission Cities	:	Two (Bhubaneswar & Puri)
03	Total Project Cost Approved	:	₹ 74.62 Cr
04	Total ACA Committed & Released	:	₹ 54.18 Cr & ₹ 46.72 Cr (86.23%)
05	Total Amount with ULB/IA	:	₹ 60.57 Cr (81.17%)
06	Total Expenditure made by ULB/IA	:	₹ 48.61 Cr (80.25%)
07	Total UC Submitted Gol	:	₹ 38.11 Cr. (78.39%)
08	Total DUs Approved (N+U)	:	2508 Nos.(2263 Nos. New DUs & 245Nos UG)
09	Total DUs Surrendered (N+U)	:	427 Nos. (232 Nos. New DUs & 195 Nos. UG)
10	Total DU s Completed & Occupied	:	1778 (85.43 %) & 1778 (85.43 %)
П	Total DU s under progress	:	57 (2.27 %)
12	To be surrendered	:	246 Nos.
12	Likely Date of Completion	:	Dec 2018

Status of IHSDP

	IE	S D P	
01	Name of the Project	:	Integrated Housing & Slum Development Programme (IHSDP)
02	No. of Projects	:	38 Nos.
02	No. of Towns/Cities Covered	:	35 Nos.
03	Total Project Cost Approved	:	₹ 289.50 Cr
04	Total ACA Committed & Released	:	₹ 194.53 Cr & ₹ 167.59 Cr (86.15%)
05	Total Amount with ULB/IA	:	₹ 222.54 Cr (76.87%)
06	Total Expenditure made by ULB/IA	:	₹ 187.60 Cr (84.30 %)
07	Total UC Submitted	:	₹ 182.30 Cr. (81.91 %)
08	Total DUs Approved (N+U)	:	13097Nos.(12821Nos.New DU &276Nos UG)
09	Total DUs Surrendered (N+U)	:	355 Nos. (355 Nos. New DUs)
10	Total DUs Completed & Occupied	:	11,166 (87.63 %) & 11,166 (87.63 %)
П	Total DUs under progress	:	1092 (8.57 %)
12	To be Surrendered	:	484 Nos
12	Likely Date of Completion	:	Dec 2018

Thank You



Odisha Urban Housing Mission Housing & Urban Development Department 371- AWAAS Building, Vivekananda Marg, Bhubaneswar-751014 Odisha

