### Pradhan Mantri Awas Yojana (PMAY-U)



## Proposal for Construction of 24,571 DUs under BLC (N) & Proposal for Construction of 488 DUs under AHP

Presented to 42<sup>nd</sup> CSMC on 30<sup>th</sup> Jan 2019

**Government of Kerala** 







### **Progress of Projects**

Verticals	Houses	Work order	Grounded/In Progress				Completed
verticals	Approved	Issued	Foundation	Lintel	Roof	Total	Completed
BLC (New)	82,583	53,145	12,483	10,328	13,594	36,405	10,359
CLSS	No. of loan sanctioned	4,925					

#### Note:

- Additional 1,147 houses grounded and completed recently for which project wise details are awaited.
- Additional 1,187 beneficiaries have availed interest loan subsidy for which city wise details are awaited

HFAPoA Submitted	93 Cities (100%)
Geotagging	Houses Started -47,911 Geotagged -42,616 (89%)
Projects uploaded in MIS	330( including proposed projects)-100% Approved online 330
Social Audit	Started in 9 ULBs
Capacity Building Plan	2019-20 Submitted for Approval
Adhaar validation	Attached beneficiaries 74342 Valid adhaar 74081(99%)
Online application	Application received 47846 Approved 27155 Rejected 3099 Pending 17581
State Budget provision	State Share (2018-19) 50,000Lakhs



### **BLC( NEW) - PROJECT PROPOSAL BRIEF**

#### **Rs in Lakhs**

Verticals	ULB	Agglomeration Dev. authorities	Total
No. of Projects	72	3	75
No. of DUs	21020	3551	24571
Project Cost	84080.00	14,204.00	98284.00
Central Share	31,530.00	5,326.50	36856.50
State +ULB Share	52,550.00	8,878.00	61428.00

### **AHP PROJECT PROPOSAL BRIEF**



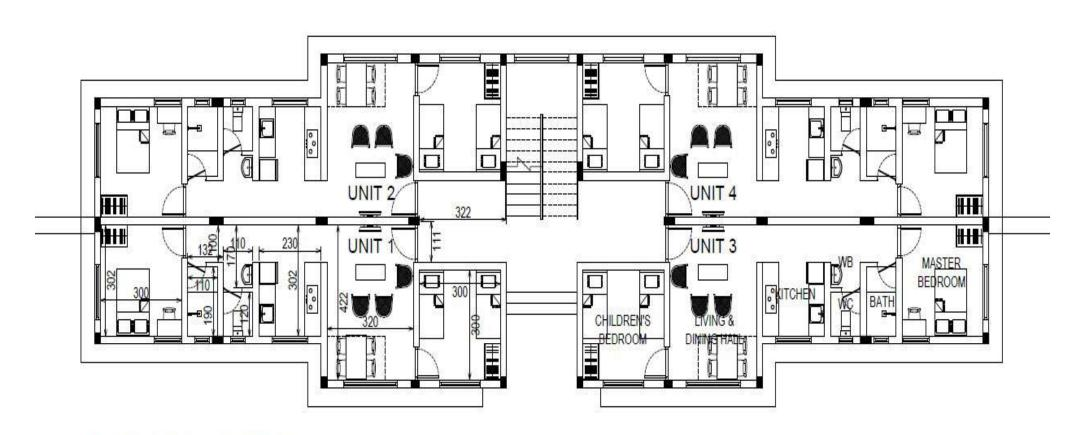
#### Rs in Lakhs

	Peritnathamanna	GCDA	Total
No. of DUs	400	88	488
Project Cost	4400.00	1232.00	5632.00
Central Share	600.00	132.00	732.00
State Share	2000.00	924.00	2924.00
ULB Share	1600.00	_	1600.00
Beneficiary Share	200.00	_	200.00
CSR	-	176.00	176.00

### Perinthalmanna

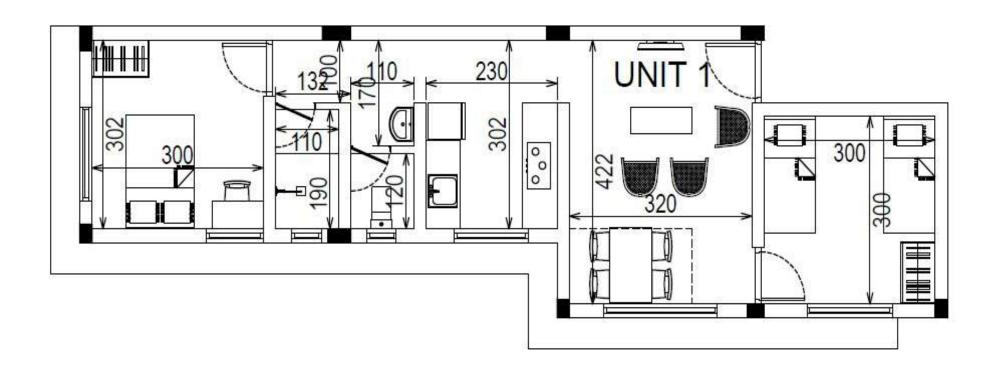
Unit cost	Rs.11 lakh
No:of dwelling units	400
Total cost	Rs. 4,400 lakhs
Central share	<b>Rs.600 lakhs</b> (@Rs.1.5 lakh/DU)
LIFE share	<b>Rs.2,000 lakhs</b> (@Rs.5 lakh/DU)
ULB share	<b>Rs.1,600 lakh</b> (@ Rs. 4lakh/DU)
Beneficiary share	Rs.200 lakh (@Rs. 0.5 lakhs/DU)
Land extent	6.96 Acre
Land ownership	Perinthalamanna Municipality

# AHP project of Perinthalmanna Municipality



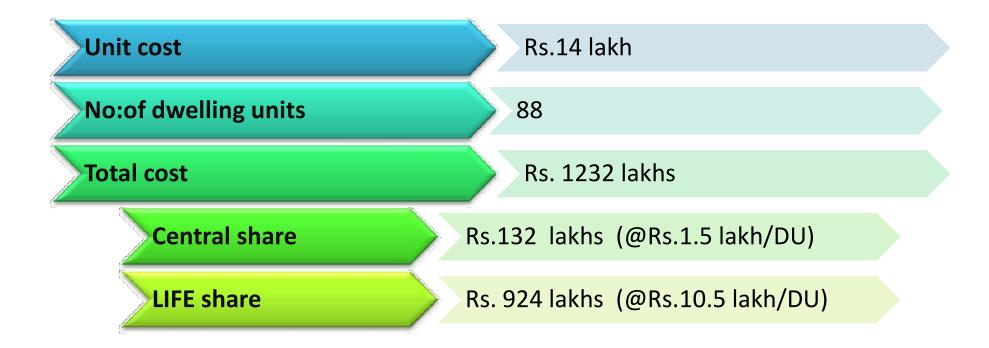
**GROUND FLOOR PLAN** 

# AHP project of Perinthalmanna Municipality

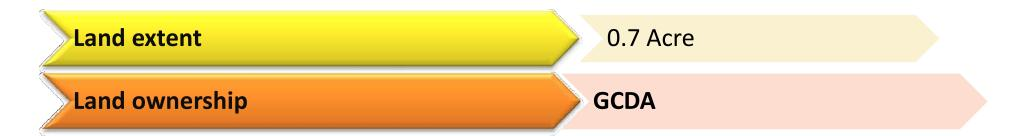


**Details of One Unit** 

### **GCDA**



Balance amount will be mobilized through CSR assistance



## **AHP project of GCDA**



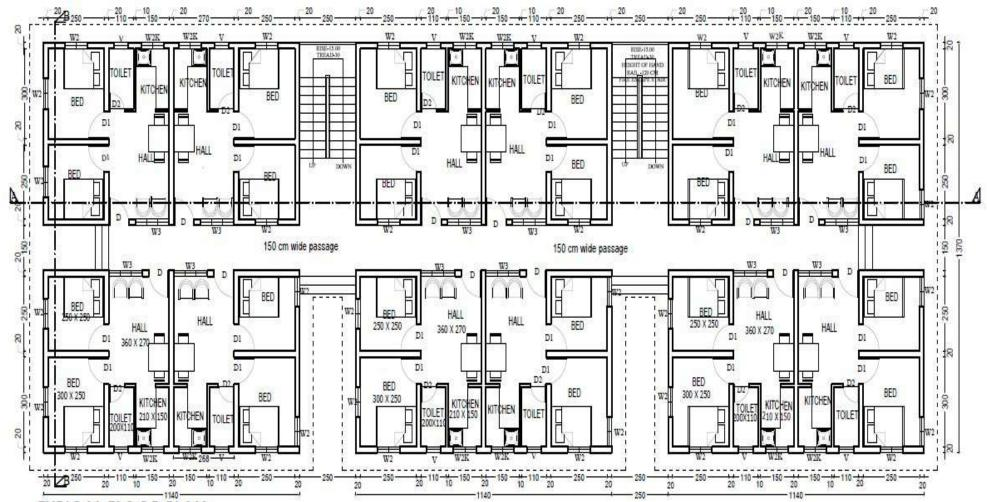
### **AHP project of GCDA**

No of Tower/ Blocks	2 Nos
No of Floors	G +3
Number of DUs	88
No of Rooms	2 bedrooms + Dining cum Hall + Kitchen+ toilet
Facilities	<ul> <li>Water Supply,</li> <li>Electricity,</li> <li>Access ,</li> <li>Drainage</li> <li>Sewage Treatment Plant</li> <li>Fire Protection system</li> </ul>
Total Built up Area	3725.96 sqm
Each DU's Area	34.62 sqm

### **AHP project of GCDA**



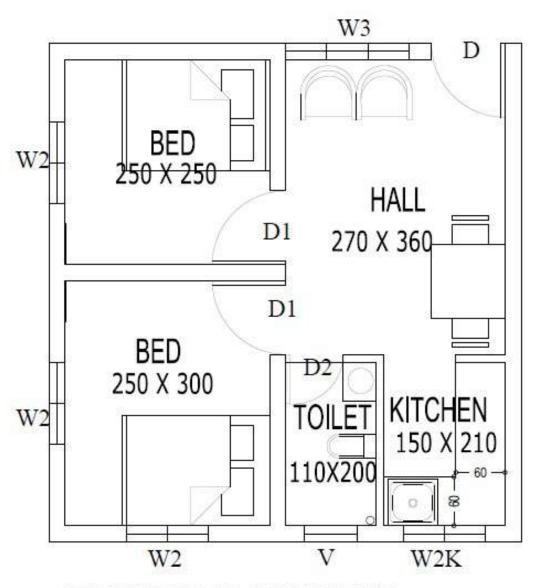
SCALE 1:100



TYPICAL FLOOR PLAN

**GROUND FLOOR TO SECOND FLOOR** 

**SCALE 1:100** 



DETAILED PLAN OF ONE UNIT

## Kodungalloor

Unit cost	Rs.10 lakhs	
No:of dwelling units	12	
Total cost	Rs. 120 lakhs	
Central share	<b>Rs.18 lakhs</b> (@Rs.1.5 lakh/DU)	
MLA Fund	<b>Rs.78 lakhs</b> (@Rs.6.5 lakh/DU)	
<b>ULB</b> share	<b>Rs.24 lakh</b> (@ Rs. 2 lakh/DU)	
Land extent	30 Cent	
Land ownership	Kodungalloor Municipality	

## Project revision



### Agenda item 5

# Exclusion of ineligible beneficiaries from approved DPRs- Approval of revised list.



No Land	beneficiary Not exist/not able to locate	already have home	Availed/prefer CLSS loan	CRZ not resolvable	prefer estension and rennovation of house
2,914	951	4188	1031	105	1,930

Not interested	Financial crisis	OTHERS	received financial assistance from other department	Land in panchayeth
2,121	1,321	2,014	942	524

### **Best Practices**



No of Construction Units	No of Houses Started
58	14

# Convergence between PMAY and AUEGS

It is the initiative of Kudumbashree, State Poverty Eradication Mission, Kerala

A PMAY beneficiary gets registered as a worker for the participation in the construction of their own house.

Financial Assistance provided through PMAY (4 Lakhs) alone is not enough for the completion of construction

The beneficiary can receive an additional amount of Rs.24390 (Rs. 271 for 90 wage days).

### Convergence with NULM Skill training

PMAY beneficiaries covered in the campaign : 20126

beneficiaries who got orientation under EST&P: 12418

PMAY beneficiaries Enrolled : 600

PMAY beneficiaries placed : 149

### **PMAY BLC New Houses**







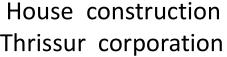



### **PMAY BLC New Houses**

House construction Thrissur corporation











### RAY Cochin corporation Thuruthy colony Beneficiary led construction




- Owned by 4 families
- Separate entrance from front and back
- 3 cent plot
- 120 SqM residential complex having 4 DUs (30SqM each)

### NULM Trivandrum corporation Karimadom Colony



### IHSDP Malappuram Municipality Kainod Flat Units



## IHSDP Kannur Corporation Pettipalam colony 76DUs



### IHSDP Thrissur Corporation Mattampuram 120 Flat Units



### BSUP Trivandrum corporation Karimadom colony



## BSUP Trivandrum corporation Kalladimugham colony 318 DUs



## RAY Trivandrum corporation Mathippuram colony Flat units under construction




## RAY Trivandrum corporation Mathippuram colony Flat units under construction



**BSUP scheme Cochin Corporation Asraj Parambu 25 Flat Units** 



### **BSUP scheme Trivandrum Corporation Kannamoola Flat Units**



## BSUP scheme Trivandrum Corporation Kalladimugham Destitute rehabilitation centre



## Photographs — Best Projece







**ON-GOING CONSTRUCTION** 



# Photographs — Best Projece





### **ON-GOING CONSTRUCTION**



Photographs — Best Projece





### **ON-GOING CONSTRUCTION**



# Photographs — Best Projece





**ON-GOING CONSTRUCTION** 








**SCREENING** 

**LAND CLEARING** 

DDOOLOO





**SETTING OUT** 

Practical – Construction using






CONSTRUCTION USING BRICKS

**Brick level Testing** 





BATHRROOM CONSTRUCTION

ARCH CONSTRUCTION





**RAT TRAP BONDING** 

**ENGLISH BONDING** 





**WELL CONSTRUCTION** 





**TILE WORKS** 

PLUMBING AND SANITARY





**PAINTING WORKS** 

**STONE MASONARY** 



### State Budgetary Provision

No of DUs Approved	8	32,487
State budget –State share 2017-18		Cr
State budget –State share 2018-19		.Cr

## Target of DUs (BLC New )

Target Year	2018-19	
No of DUs Target	20,000	
Submitted for Approv	25,900	

### **HFAPoA**

HFAPoA fund releas	3.99 Cr
HFAPoA/AIP su	bmitted 93Nos(100%)
HFAPoA/AIP ap	praised 93

## Geotagging

BLC Approved		82487
Houses grounded		23,596
Geotagged		22,734( 96%)

#### Beneficiaries with ADHAAR

Approved	77,414
Beneficiaries in MIS	52,140
Having valid ADHHAR	47,123
% of valid ADHHAR	90%

Not able to attach because of invalid ADHAAR information is given by beneficiary

### MIS Entry

Projects Approved		304 298+6	
Uploaded into MIS		328 (included proposed Projects)	
Approved by CSMC in MIS		262	
% of Upload (Approved Projects)		100%	

### **Social Audit**

Tender Floating status	Floated
Selection process	Being Done
Amount	5.5 Lakhs

## **Capacity Building Plan**

Submission Status to Gol	<b>Submitted on 22.03.2018</b>
Proposed Amount (approved by SLSMC)	Central Share-833.3 Lakhs StateShare-132.6 Lakhs Total 965.9 Lakhs
IEC Plan Amount Plan	70Lakhs

## Online application

Application received	47,308
Uploaded Accepte	d <b>25,479</b>
rejected	17,737
Pending for decision	n 4,092

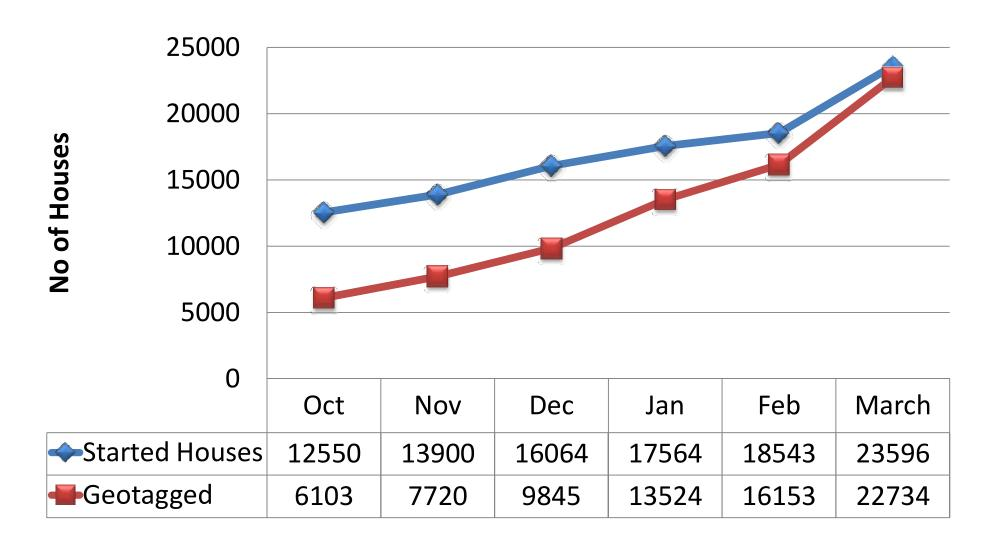
## SLTC/CLTC Approved and Placed

Cities included		93	
SLTC -Approved → placed		6→5	
CLTC -Approved → placed		81→75	

### Demand and Achievement

Component	Demand	Approved	Pending	Coverage %
BLC New	84,000	77,414+5,073 82,487	1,513	98%
CLSS	54,766	6,112	48,654	11%
АНР	74,670	0	74,670	0%
Insitu	146	0	146	0%
Total	2,15,082	88,599	97,983	47%

#### **Started Vs Geotagging**



### **General Details**

Total Population	336Lakhs
Housing Shortage	5.4 Lakhs
Adhaar coverage	100%
Cities included	93

## **Demand Survey**

Total Demand		2,20,000 Nos		
Demand met		77,414 Nos		
% demand met	35%			

#### **Reforms Status**

1 NA permission	2017-18
2 Earmarking Land	2018-19
3 Single window	
4 Building permission	
5 Model tenancy act	2018-19
6 Additional FAR/FSI/TDR	
Total	3/6

CSMC approval date	CSMC No	Fund released	Pending	Approved beneficiaries	Started	Completed
26 May 2016	9	14.89	0	2630	1605	136
27 Oct 2016	14	35.81	0	5968	2213	469
18 Jan 2017	18	30.49	0	4021	2143	318
21 Mar 2017	20	68.88	0	12824	8400	845
24 Apr 2017	21	0.11	3.74	643	317	2
29 May 2017	22	1.52	18.41	3416	1338	70
27 Sept 2017	26	0	48.23	7237	2885	31
30 Oct 2017	27	0	127.19	21388	3980	103
29 Nov 2017	28	0	59.02	9826	667	0
07 Feb 2018	30	0	56.77	9461	48	0
<b>Grand Total</b>		151.7	313.36	77414	23596	1974



### **Progress of Projects**

Verticals	Houses	Tendered	Work order Issued	Grounded/In Progress				Completed
verticals	Approved			Foundation	Lintel	Roof	Total	Completed
BLC (New)	82,487	NA	4,434	12,483	10,328	13,594	36,405	11,506
Total	82,487	NA	4,434	12,483	10,328	13,594	36,405	11,506
CLSS	No. of loan sanctioned		6,112	NA				