

Govt. of Punjab Department of Housing & Urban Development Punjab Urban Planning & Development Authority



151 Proposals under 78 Towns for Beneficiaries led Construction / Enhancement Under PMAY Vertical – IV

Date:- 27/10/2016

STATE PROFILE

Population	2,77,43,338
Urban Population	1,03,99,146
Nos of ULB	163
Slum Population	14,60,518



Source: 2011 Census

INCEPTION OF HFA IN PUNJAB

- MoA signed between State & MoHUPA for PMAY
- Punjab Urban Development & Planning Authority (PUDA) is declared as State Level Nodal Agency (SLNA)
- Chief Administrator, Punjab Urban Development & Planning Authority (PUDA) as Nodal Officer for HFA
- State Level Sanctioning & Monitoring Committee (SLSMC) constituted under the chairmanship of Chief Secretary, GoP.
- State Level Appraisal Committee (SLAC) constituted under the chairmanship of Chief Administrator, Punjab Urban Development & Planning Authority (PUDA).

BENEFICIARY-LED INDIVIDUAL HOUSE CONSTRUCTION/ENHANCEMENT

□ <u>IMPLEMENTATION METHODOLOGY ADOPTED BY Punjab Govt.</u>

- Applications were invited in vernacular dailies on 10.03.2016 & 23.04.2016 from the beneficiaries in all the 163 ULBs in the State of Punjab.
- The application forms were got printed in local language i.e. Punjabi.
- Total 1,86,487 applications as a first wave were intimated to be received for 163 ULBs.
- Verification of these applications in respect of eligibility criteria, ownership of land, condition of existing house has been done by the ULBs. After verification by the ULBs only 65,461 applicants were found eligible.
- During the process of site visit for preparation of plans for enhancement / new construction and to check condition of existing house / plot by consultants of PUDA the No. of valid applicants has reduced from 22042 to 15209 in the 78 Towns for which DPRs are being submitted.
- DPRs after verification are hereby submitted for approval.



SELECTION PROCEDURE OF BENEFICIARIES

- A person having his/her own land, Aadhar card & a bank account can avail the benefits of this scheme.
- A person having his/her own land and stays in a Katcha house can have new construction of 21 30 Sq. mt. carpet area.
- A person having his/her own land and stays in a Semi-Pucca house with deteriorated/dilapidated condition can also have new construction of 21 -30 Sq. mt. carpet area.
- A person fulfilling above criteria should also be willing to bear the cost of construction over and above the Central and State share.
- A person having his/her own land and stays in a Pucca/Semi-pucca house with carpet area less than 21 Sq. mt. can get benefit of enhancement of up to total carpet area of 30 Sq. mt.

PROPOSED PROJECTS

- 151 detail Project Reports (78 for New Construction & 73 for Enhancement) prepared for 15209 DUs in 78 ULBs under Vertical-4.
- DPRs approved in SLAC meeting held on 10th October 2016.
- DPRs approved in SLMC meeting held on 24th October 2016.
- Total project cost of DPRs is Rs. 42394.845 lacs. Out of which:
- The central share is Rs. 21704.07 lacs.
- State share is Rs. 3284.25 lacs which is in the form of Rs. 25,000/- per DU towards the cost of infrastructure in the shape of Roads, Water Supply, Sewerage & Electricity already provided to these DUs by the State / ULBs for which no separate provision in the State budget is required.
- Beneficiary share is Rs. 17406.5 lacs.
- No. of beneficiaries for new construction cases are 13137 & for enhancement cases are 2072.

REGARDING LAND OWNERSHIP DOCUMENTS OF BENEFICIARIES

- The land ownership record of the beneficiaries as per the availability has been incorporated in the DPRs.
- Beneficiaries who have lands within Red-Line area (Abadi-Deh) of villages which have become part of ULBs and don't have land ownership documents, their possession of land has been verified by ULBs and are eligible under PMAY as the total area under the Abadi-Deh is entered as one unit in land records and is not assessed for land Revenue.
- ULBs have identified / Verified beneficiaries under PMAY Scheme even who have not submitted Land Ownership documents as same were not readily available with the beneficiaries. Land record for these beneficiaries shall be submitted as and when received from the beneficiary and the benefit shall only be passed after the submission of valid documents.

Sr. No	ULB	No of Beneficiaries	Central Share @ 1.5 Lac/DU	State Share @ 0.25 Lac/DU*	Beneficiary Share (Rs in Lac)	Total Project Cost (Rs in Lac)
1	Ajnala	341	511.5	85.25	451.825	1048.575
2	Alwalpur	63	94.5	15.75	83.475	193.725
3	Amritsar	2403	3604.5	600.75	3183.98	7389.225
4	Balachaur	197	295.5	49.25	261.025	605.775
5	Banga	87	130.5	21.75	115.275	267.525
6	Batala	602	903	150.5	797.65	1851.15
7	Begowal	36	54	9	47.7	110.7
8	Bhikhiwind	89	133.5	22.25	117.925	273.675
9	Bhogpur	38	57	9.5	50.35	116.85
10	Bhulath	43	64.5	10.75	56.975	132.225

Sr. No	ULB	No of Beneficiaries	Central Share @ 1.5 Lac/DU	State Share @ 0.25 Lac/DU*	Beneficiary Share (Rs in Lac)	Total Project Cost (Rs in Lac)
11	Chamkaur Sahib	137	205.5	34.25	181.525	421.275
12	Dasua	87	130.5	21.75	115.275	267.525
13	Dhilwan	49	73.5	12.25	64.925	150.675
14	Fatehgarh Churian	95	142.5	23.75	125.875	292.125
15	Gardhiwala	38	57	9.5	50.35	116.85
16	Garhshankar	101	151.5	25.25	133.825	310.575
17	Goraya	93	139.5	23.25	123.225	285.975
18	Hariana	61	91.5	15.25	80.825	187.575
19	Hoshiarpur	170	255	42.5	225.25	522.75
20	Kapurthala	76	114	19	100.7	233.7

Sr. No	ULB	No of Beneficiaries	Central Share @ 1.5 Lac/DU	State Share @ 0.25 Lac/DU*	Beneficiary Share (Rs in Lac)	Total Project Cost (Rs in Lac)
21	Kartarpur	49	73.5	12.25	64.925	150.675
22	Kharar	483	724.5	120.75	639.975	1485.225
23	Lohian Khas	83	124.5	20.75	109.975	255.225
24	Mahetpur	274	411	68.5	363.05	842.55
25	Majitha	633	949.5	158.25	838.725	1946.475
26	Morinda	104	156	26	137.8	319.8
27	Mukerian	148	222	37	196.1	455.1
28	Nadala	49	73.5	12.25	64.925	150.675
29	Nakodar	89	133.5	22.25	117.925	273.675
30	Nawanshahr	76	114	19	100.7	233.7
31	Nurmahal	130	195	32.5	172.25	399.75

Sr. No	ULB	No of Beneficiaries	Central Share @ 1.5 Lac/DU	State Share @ 0.25 Lac/DU*	Beneficiary Share (Rs in Lac)	Total Project Cost (Rs in Lac)
32	Patti	322	483	80.5	426.65	990.15
33	Phillaur	207	310.5	51.75	274.275	636.525
34	Quadian	183	274.5	45.75	242.475	562.725
35	Rayya	214	321	53.5	283.55	658.05
36	Roop Nagar	181	271.5	45.25	239.825	556.575
37	Shahkot	74	111	18.5	98.05	227.55
38	Sham Chaurasi	50	75	12.5	66.25	153.75
39	Shri Hargobindpur	89	133.5	22.25	117.925	273.675
40	Sultanpur Lodhi	181	271.5	45.25	239.825	556.575
41	Talwara	61	91.5	15.25	80.825	187.575
42	Urmar Tanda	23	34.5	5.75	30.475	70.725

Sr. No	ULB	No of Beneficiaries	Central Share @ 1.5 Lac/DU	State Share @ 0.25 Lac/DU*	Beneficiary Share (Rs in Lac)	Total Project Cost (Rs in Lac)
43	Zira	197	295.5	49.25	261.025	605.775
44	Ahmedgarh	123	184.5	30.75	162.975	378.225
45	Amloh	133	199.5	33.25	176.225	408.975
46	Bareta	205	307.5	51.25	271.625	630.375
47	Bariwala	34	51	8.5	45.05	104.55
48	Bathinda	234	351	58.5	310.05	719.55
49	Bhadson	194	291	48.5	257.05	596.55
50	Bhai Rupa	86	129	21.5	113.95	264.45
51	Bhawanigarh	131	196.5	32.75	173.575	402.825
52	Bhikhi	238	357	59.5	315.35	731.85
53	Bhucho Mandi	55	82.5	13.75	72.875	169.125

Sr. No	ULB	No of Beneficiaries	Central Share @ 1.5 Lac/DU	State Share @ 0.25 Lac/DU*	Beneficiary Share (Rs in Lac)	Total Project Cost (Rs in Lac)
54	Cheema	236	354	59	312.7	725.7
55	Dhuri	180	270	45	238.5	553.5
56	Dirba	29	43.5	7.25	38.425	89.175
57	Faridkot	69	103.5	17.25	91.425	212.175
58	Ghagga	216	324	54	286.2	664.2
59	Jagraon	85	127.5	21.25	112.625	261.375
60	Jaitu	112	168	28	148.4	344.4
61	Khamanon	135	202.5	33.75	178.875	415.125
62	Khanauri	87	130.5	21.75	115.275	267.525
63	Kot Fatta	26	39	6.5	34.45	79.95
64	Kot Kapura	174	261	43.5	230.55	535.05

Sr. No	ULB	No of Beneficiaries	Central Share @ 1.5 Lac/DU	State Share @ 0.25 Lac/DU*	Beneficiary Share (Rs in Lac)	Total Project Cost (Rs in Lac)
65	Kot Shamir	191	286.5	47.75	253.075	587.325
66	Lehra Mohabbat	100	150	25	132.5	307.5
67	Longowal	71	106.5	17.75	94.075	218.325
68	Malerkotla	283	424.5	70.75	374.975	870.225
69	Maloud	79	118.5	19.75	104.675	242.925
70	Maluka	81	121.5	20.25	107.325	249.075
71	Moonak	132	198	33	174.9	405.9
72	Mullanpur Dakha	69	103.5	17.25	91.425	212.175
73	Nathana	45	67.5	11.25	59.625	138.375
74	Patiala	111	166.5	27.75	147.075	341.325
75	Sanaur	70	105	17.5	92.75	215.25

Sr. No	ULB	No of Beneficiaries	Central Share @ 1.5 Lac/DU	State Share @ 0.25 Lac/DU*	Beneficiary Share (Rs in Lac)	Total Project Cost (Rs in Lac)
76	Sangat	48	72	12	63.6	147.6
77	Sangrur	104	156	26	137.8	319.8
78	Talwandi Sabo	265	397.5	66.25	351.125	814.875
	TOTAL	13137	19705.5	3284.25	17406.5	40396.275

Sr. No	ULB	No of Beneficiaries	Total Project Cost (Rs in Lac)	Central Share (Rs in Lac)
1	Ajnala	21	19.48	19.48
2	Alwalpur	0	0	0
3	Amritsar	328	336.63	336.63
4	Balachaur	9	9.04	9.04
5	Banga	6	5.58	5.58
6	Batala	239	225.25	225.25
7	Begowal	0	0	0
8	Bhikhiwind	2	2.08	2.08
9	Bhogpur	2	2.16	2.16
10	Bhulath	3	3.2	3.2

Sr. No	ULB	No of Beneficiaries	Total Project Cost (Rs in Lac)	Central Share (Rs in Lac)
11	Chamkaur Sahib	20	20.51	20.51
12	Dasua	4	3.83	3.83
13	Dhilwan	2	1.92	1.92
14	Fatehgarh Churian	18	17.7	17.7
15	Gardhiwala	7	6.66	6.66
16	Garhshankar	7	6.99	6.99
17	Goraya	2	1.75	1.75
18	Hariana	10	10.36	10.36
19	Hoshiarpur	14	12.69	12.69
20	Kapurthala	0	0	0

Sr. No	ULB	No of Beneficiaries	Total Project Cost (Rs in Lac)	Central Share (Rs in Lac)
21	Kartarpur	0	0	0
22	Kharar	103	105.08	105.08
23	Lohian Khas	9	8.78	8.78
24	Mahetpur	3	3.12	3.12
25	Majitha	25	23.48	23.48
26	Morinda	30	28.89	28.89
27	Mukerian	17	15.45	15.45
28	Nadala	9	8.62	8.62
29	Nakodar	2	2.08	2.08
30	Nawanshahr	7	7.15	7.15

Sr. No	ULB	No of Beneficiaries	Total Project Cost (Rs in Lac)	Central Share (Rs in Lac)
31	Nurmahal	7	6.36	6.36
32	Patti	22	19.7	19.7
33	Phillaur	5	4.91	4.91
34	Quadian	51	47.6	47.6
35	Rаууа	24	23.52	23.52
36	Roop Nagar	87	86.29	86.29
37	Shahkot	4	4	4
38	Sham Chaurasi	18	17.66	17.66
39	Shri Hargobindpur	34	30.17	30.17
40	Sultanpur Lodhi	5	5.28	5.28

Sr. No	ULB	No of Beneficiaries	Total Project Cost (Rs in Lac)	Central Share (Rs in Lac)
41	Talwara	6	6.19	6.19
42	Urmar Tanda	1	1.04	1.04
43	Zira	107	93.79	93.79
44	Ahmedgarh	14	13.4	13.4
45	Amloh	31	31.58	31.58
46	Bareta	8	8.03	8.03
47	Bariwala	11	11.6	11.6
48	Bathinda	33	32.76	32.76
49	Bhadson	135	134.36	134.36
50	Bhai Rupa	2	2.12	2.12

Sr. No	ULB	INO OT BENETICIALIES	Total Project Cost (Rs in Lac)	Central Share (Rs in Lac)
51	Bhawanigarh	17	16.43	16.43
52	Bhikhi	50	44.82	44.82
53	Bhucho Mandi	0	0	0
54	Cheema	34	31.25	31.25
55	Dhuri	35	30.86	30.86
56	Dirba	10	10.60	10.60
57	Faridkot	6	5.8	5.8
58	Ghagga	38	37.02	37.02
59	Jagraon	9	9.23	9.23
60	Jaitu	16	16.55	16.55

Sr. No	ULB	No of Beneficiaries	Total Project Cost (Rs in Lac)	Central Share (Rs in Lac)
61	Khamanon	14	13.39	13.39
62	Khanauri	5	4.58	4.58
63	Kot Fatta	13	12.51	12.51
64	Kot Kapura	16	15.44	15.44
65	Kot Shamir	4	4.2	4.2
66	Lehra Mohabbat	53	47.78	47.78
67	Longowal	4	4.2	4.2
68	Malerkotla	4	4.16	4.16
69	Maloud	9	8.86	8.86
70	Maluka	71	58.24	58.24

Sr. No	ULB	No of Beneficiaries	No of Beneficiaries Total Project Cost (Rs in Lac)	
71	Moonak	12	11.58	11.58
72	Mullanpur Dakha	7	6.78	6.78
73	Nathana	9	9 9.23	
74	Patiala	4	3.5	3.5
75	Sanaur	10	10.07	10.07
76	Sangat	26	23.13	23.13
77	Sangrur	38	35.62	35.62
78	Talwandi Sabo	54	53.9	53.9
	TOTAL	2072	1998.57	1998.57

Sr No	111.0	No of Beneficiaries		Total Project Cost (Rs in Lac)	
Sr. No.	ULB	New Construction	Enhancement	New Construction	Enhancement
1	Ajnala	341	21	1048.575	19.48
2	Alwalpur	63	0	193.725	0
3	Amritsar	2403	328	7389.225	336.63
4	Balachaur	197	9	605.775	9.04
5	Banga	87	6	267.525	5.58
6	Batala	602	239	1851.15	225.25
7	Begowal	36	0	110.7	0
8	Bhikhiwind	89	2	273.675	2.08
9	Bhogpur	38	2	116.85	2.16
10	Bhulath	43	3	132.225	3.2

Cr. No.		No of Beneficiaries		Total Project Cost (Rs in Lac)	
Sr. No	ULB	New Construction	Enhancement	New Construction	Enhancement
11	Chamkaur Sahib	137	20	421.275	20.51
12	Dasua	87	4	267.525	3.83
13	Dhilwan	49	2	150.675	1.92
14	Fatehgarh Churian	95	18	292.125	17.7
15	Gardhiwala	38	7	116.85	6.66
16	Garhshankar	101	7	310.575	6.99
17	Goraya	93	2	285.975	1.75
18	Hariana	61	10	187.575	10.36
19	Hoshiarpur	170	14	522.75	12.69
20	Kapurthala	76	0	233.7	0

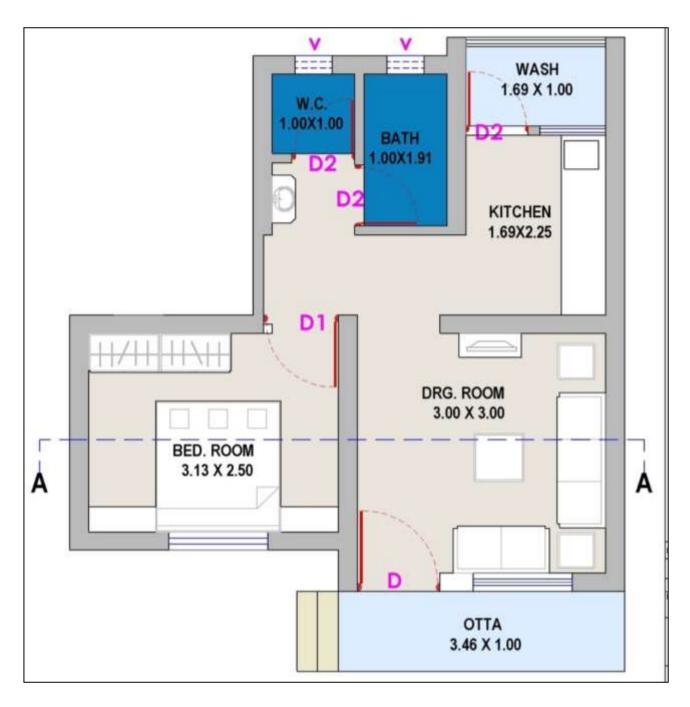
Sr No		No of Beneficiaries		Total Project Cost (Rs in Lac)	
Sr. No	ULB	New Construction	Enhancement	New Construction	Enhancement
21	Kartarpur	49	0	150.675	0
22	Kharar	483	103	1485.225	105.08
23	Lohian Khas	83	9	255.225	8.78
24	Mahetpur	274	3	842.55	3.12
25	Majitha	633	25	1946.475	23.48
26	Morinda	104	30	319.8	28.89
27	Mukerian	148	17	455.1	15.45
28	Nadala	49	9	150.675	8.62
29	Nakodar	89	2	273.675	2.08
30	Nawanshahr	76	7	233.7	7.15
31	Nurmahal	130	7	399.75	6.36
32	Patti	322	22	990.15	19.7

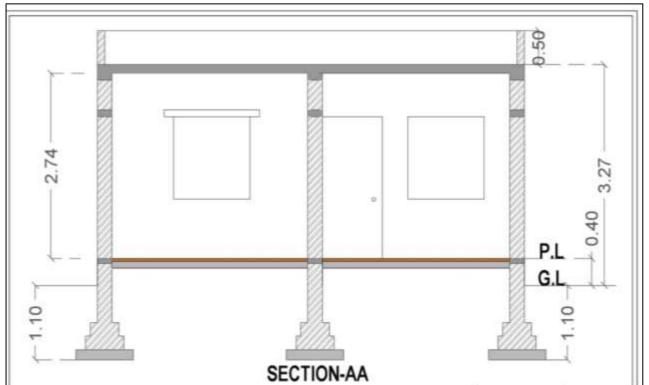
Sr. No	No of Beneficiaries		Total Project Cost (Rs in Lac)		
	ULB	New Construction	Enhancement	New Construction	Enhancement
33	Phillaur	207	207	636.525	4.91
34	Quadian	183	183	562.725	47.6
35	Rayya	214	214	658.05	23.52
36	Roop Nagar	181	181	556.575	86.29
37	Shahkot	74	74	227.55	4
38	Sham Chaurasi	50	50	153.75	17.66
39	Shri Hargobindpur	89	89	273.675	30.17
40	Sultanpur Lodhi	181	181	556.575	5.28
41	Talwara	61	61	187.575	6.19
42	Urmar Tanda	23	23	70.725	1.04
43	Zira	197	197	605.775	93.79
44	Ahmedgarh	123	123	378.225	13.4

Sr No		No of Beneficiaries		Total Project Cost (Rs in Lac)	
Sr. No	ULB	New Construction	Enhancement	New Construction	Enhancement
45	Amloh	133	31	408.975	31.58
46	Bareta	205	8	630.375	8.03
47	Bariwala	34	11	104.55	11.6
48	Bathinda	234	33	719.55	32.76
49	Bhadson	194	135	596.55	134.36
50	Bhai Rupa	86	2	264.45	2.12
51	Bhawanigarh	131	17	402.825	16.43
52	Bhikhi	238	50	731.85	44.82
53	Bhucho Mandi	55	0	169.125	0
54	Cheema	236	34	725.7	31.25
55	Dhuri	180	35	553.5	30.86
56	Dirba	29	10	89.175	10.60

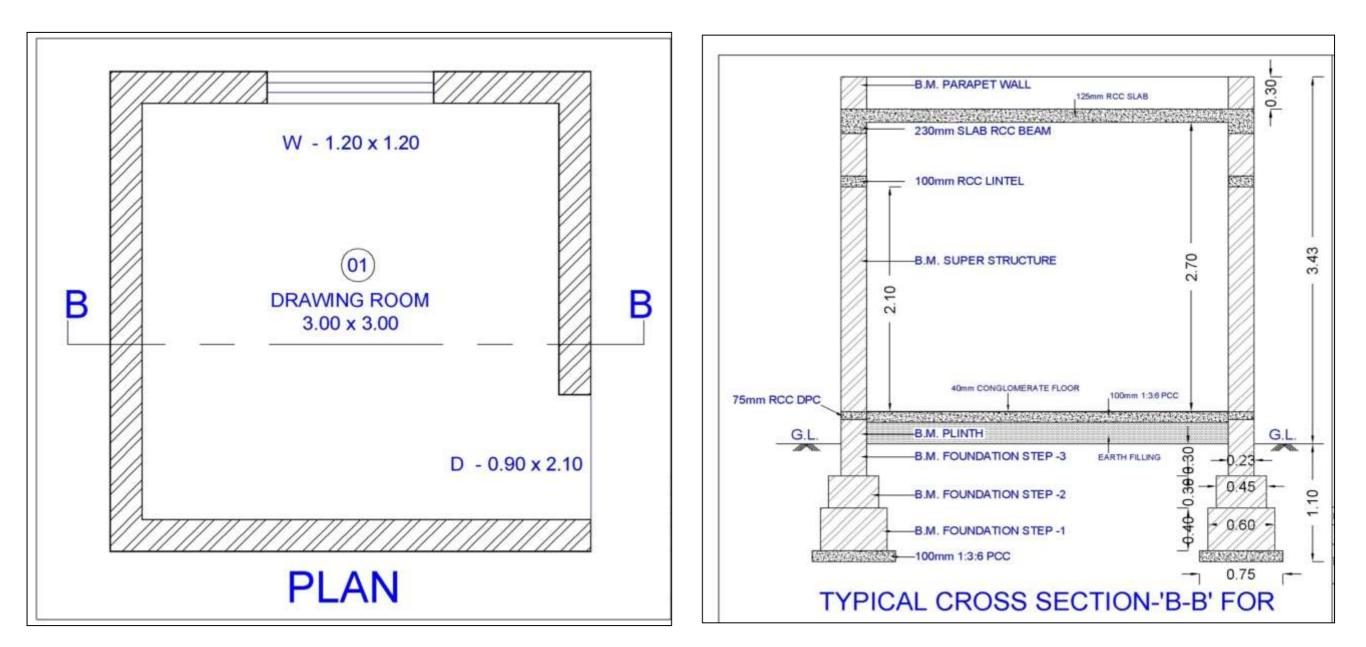
Sr No		No of Beneficiaries		Total Project Cost (Rs in Lac)	
Sr. No	ULB	New Construction	Enhancement	New Construction	Enhancement
57	Faridkot	69	6	212.175	5.8
58	Ghagga	216	38	664.2	37.02
59	Jagraon	85	9	261.375	9.23
60	Jaitu	112	16	344.4	16.55
61	Khamanon	135	14	415.125	13.39
62	Khanauri	87	5	267.525	4.58
63	Kot Fatta	26	13	79.95	12.51
64	Kot Kapura	174	16	535.05	15.44
65	Kot Shamir	191	4	587.325	4.2
66	Lehra Mohabbat	100	53	307.5	47.78
67	Longowal	71	4	218.325	4.2
68	Malerkotla	283	4	870.225	4.16

Sr No		No of Ben	eficiaries	Total Project Cost (Rs in Lac)	
Sr. No	ULB	New Construction	Enhancement	New Construction	Enhancement
69	Maloud	79	9	242.925	8.86
70	Maluka	81	71	249.075	58.24
71	Moonak	132	12	405.9	11.58
72	Mullanpur Dakha	69	7	212.175	6.78
73	Nathana	45	9	138.375	9.23
74	Patiala	111	4	341.325	3.5
75	Sanaur	70	10	215.25	10.07
76	Sangat	48	26	147.6	23.13
77	Sangrur	104	38	319.8	35.62
78	Talwandi Sabo	265	54	814.875	53.9
	TOTAL	13137	2072	40396.275	1998.57
	GRAND TOTAL	152	209	42394	4.845

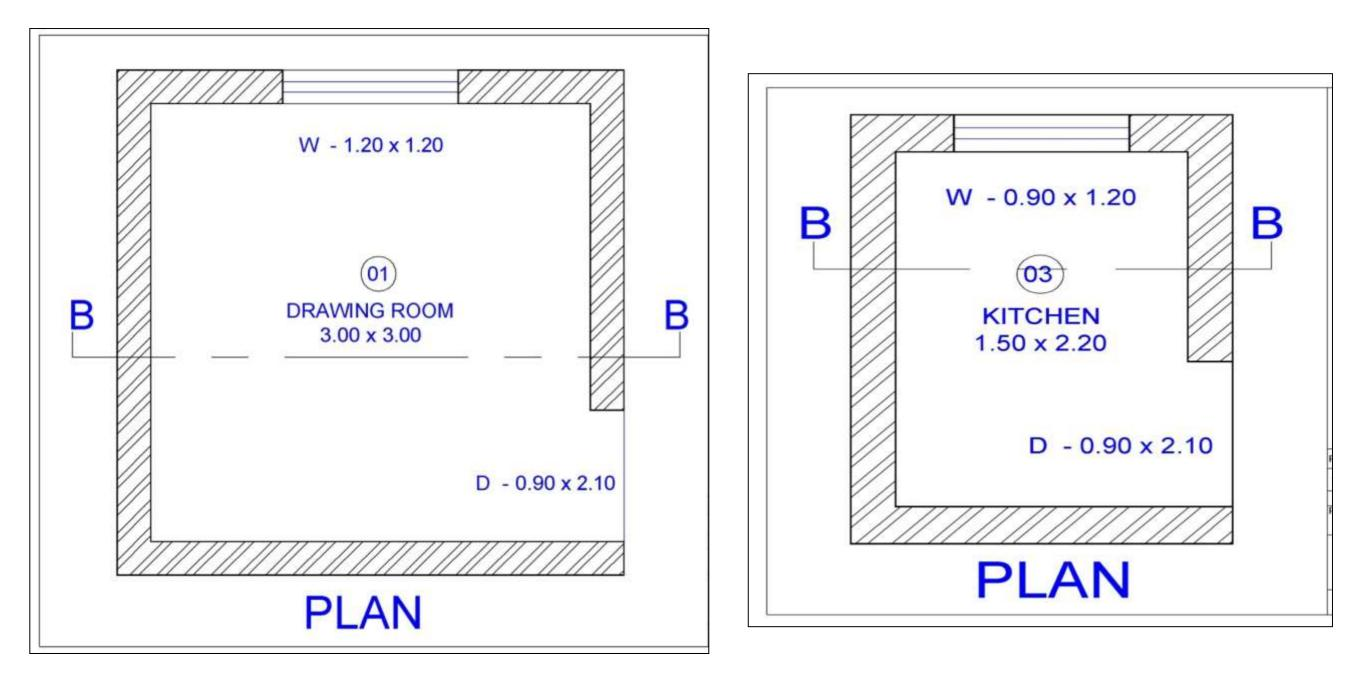




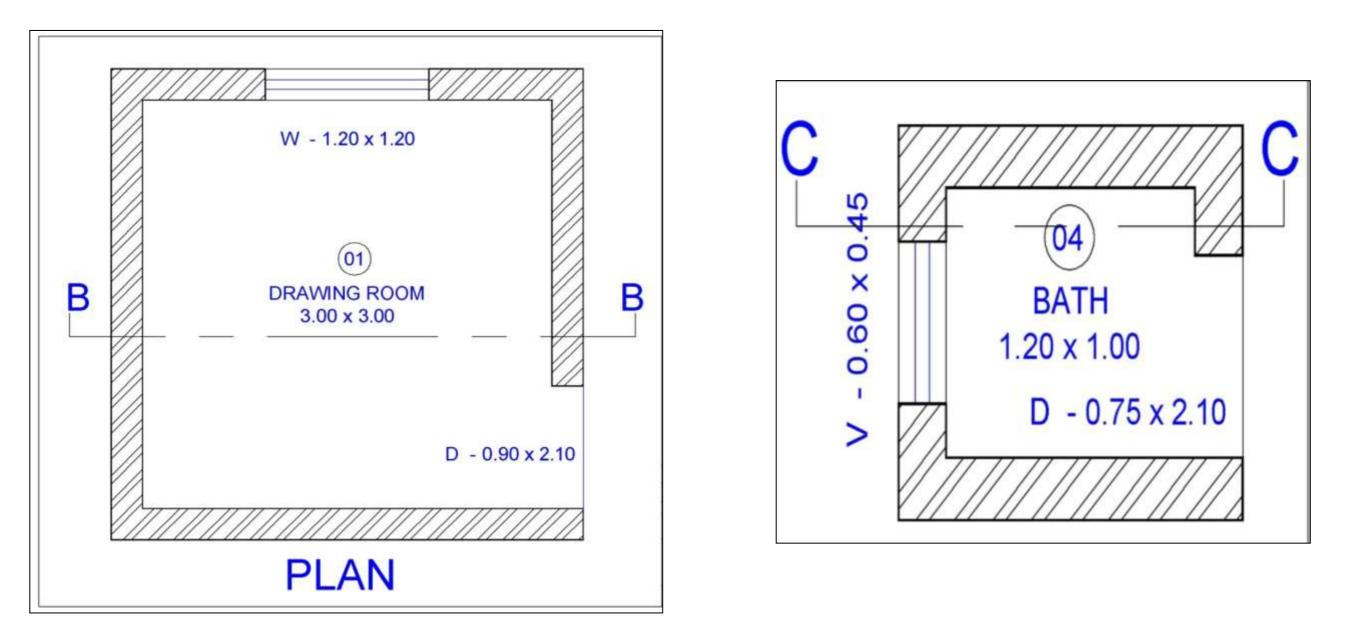
New DU Cost with	Central Share @ 1.5	State Share @ 0.25	Beneficiary Share (Rs in
Infrastructure Rs in Lac)	Lac/DU	Lac/DU*	Lac)
3.075	1.5	0.25	1.325



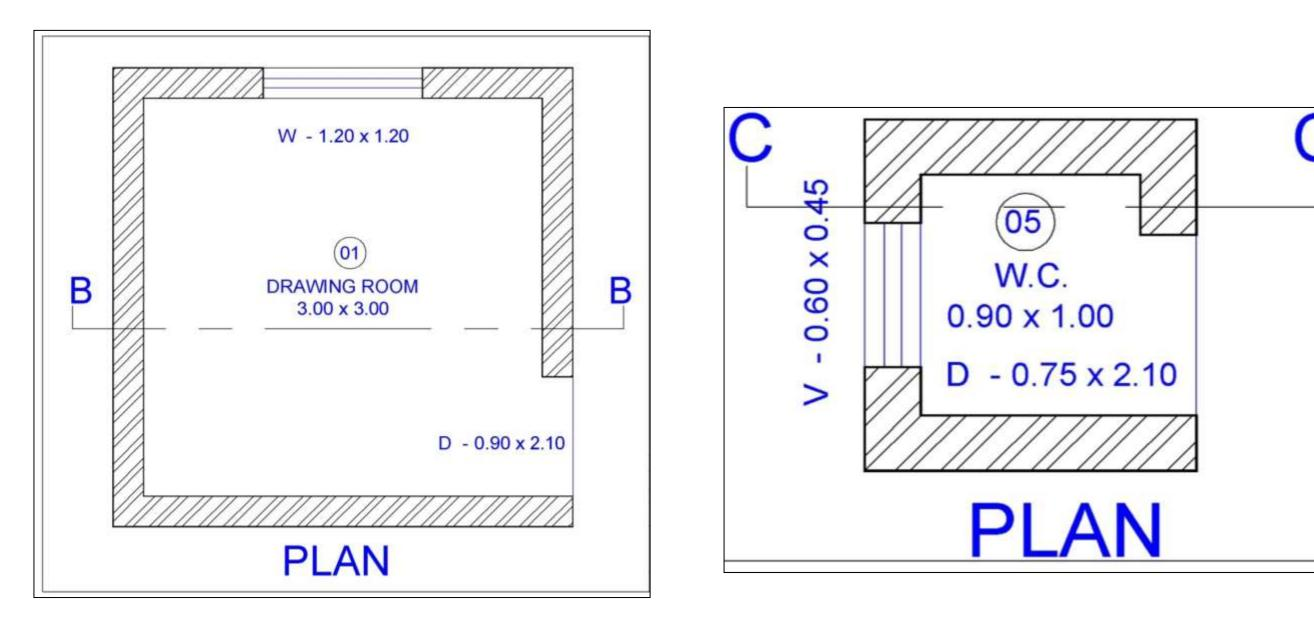
Cost of a Room	Central Share upto 1.5	State Share @ 0.25	Beneficiary Share (Rs in
(Rs in Lac)	Lac/DU	Lac/DU*	Lac)
0.71	0.71	-	-



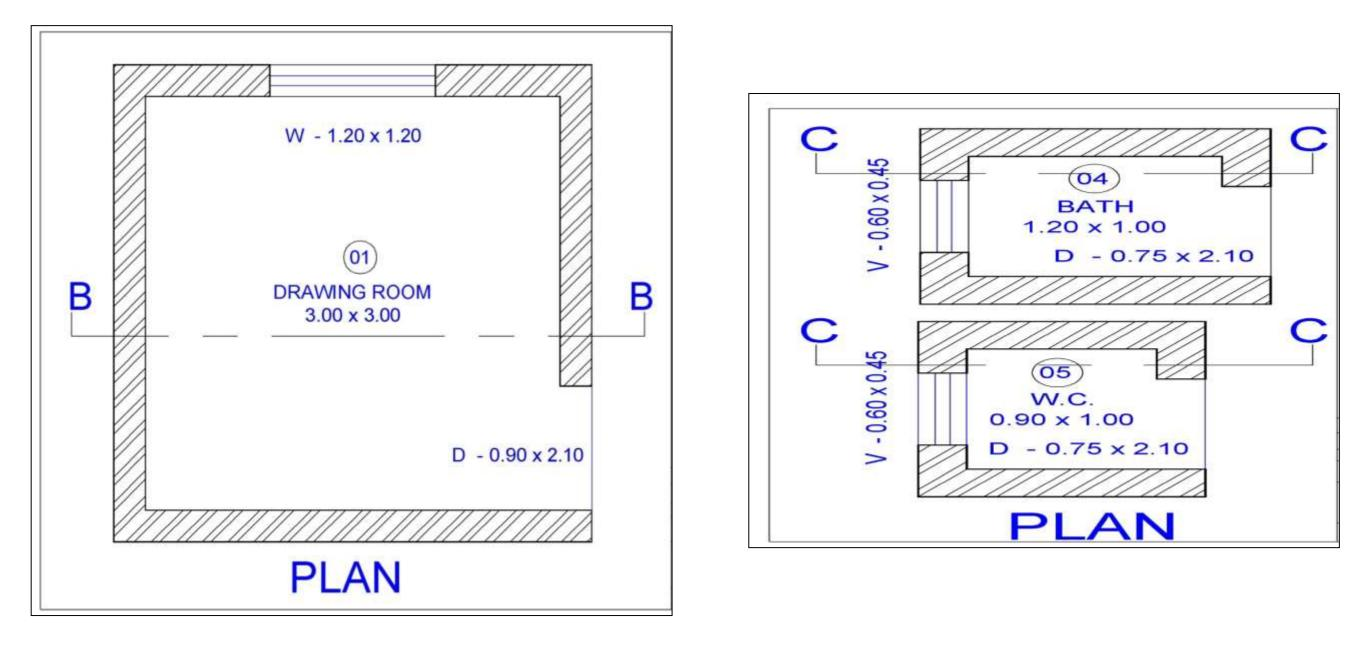
Cost of a Room + Kitchen	Central Share upto 1.5	State Share @ 0.25	Beneficiary Share (Rs in
(Rs in Lac)	Lac/DU	Lac/DU*	Lac)
1.04	1.04	-	-



Cost of a Room + Bath	Central Share upto 1.5	State Share @ 0.25	Beneficiary Share (Rs in
(Rs in Lac)	Lac/DU	Lac/DU*	Lac)
0.91	0.91	-	-



Cost of a Room + Toilet	Central Share upto 1.5	State Share @ 0.25	Beneficiary Share (Rs in
(Rs in Lac)	Lac/DU	Lac/DU*	Lac)
0.88	0.88	-	-



Cost of a Room +Bath+ Toilet (Rs in Lac)	Central Share upto 1.5 Lac/DU	State Share @ 0.25 Lac/DU*	Beneficiary Share (Rs in Lac)
1.08	1.08	-	-

PHOTOS (NEW CONSTRUCTION)





PHOTOS (ENHANCEMENT)





PHOTOS (REJECTED)







- ANOTHER OPPORTUNITY WAS GIVEN TO THE LEFT OUT BENEFICIARIES BY THE GOVERNMENT OF PUNJAB TO SUBMIT APPLICATIONS UNDER BLC – VERTICAL IV WITH THE LAST DATE AS 07-09-2016.
- ACCORDINGLY ADDITIONAL APPLICATIONS ARE BEING RECEIVED IN THE TOWNS WHERE DPRS HAVE ALREADY BEEN SUBMITTED / APPROVED BY GOI.
- THEREFORE ADDITIONAL DPRs FOR SUCH TOWNS SHALL BE SUBMITTED SUBSEQUENTLY.



REGARDING GEO-TAGGING

- CSMC IN ITS 13TH MEETING HAD APPROVED DPRS OF 30 TOWNS FOR STATE OF PUNJAB UNDER VERTICAL – IV (BLC).
- NOW THE STATES ARE REQUIRED TO DEVELOP A SYSTEM FOR TRACKING PROGRESS OF SUCH HOUSES THROUGH GEO-TAGGED PHOTOGRAPHS.
- IT IS REQUESTED THAT AGENCIES/CONSULTANTS MAY BE ALLOWED TO DO THE WORK OF GEO-TAGGING IN THE STATE OF PUNJAB & FUNDS FOR THE SAME IN THE RATIO 75:25 MAY BE ALLOWED.

THANK YOU