File No: N-11011/46/2019-HFA-III-UD (E. No. 9066504) Government of India Ministry of Housing & Urban Affairs (HFA Directorate)

Nirman Bhawan, New Delhi, Dated: 24th July, 2019

OFFICE MEMORANDUM

Subject: Minutes of the 44th meeting of the Central Sanctioning and Monitoring Committee (CSMC) for Pradhan Mantri Awas Yojana (Urban) -Housing for All.

The undersigned is directed to forward herewith a copy of the minutes of the 44th meeting of the Central Sanctioning and Monitoring Committee (CSMC) for Pradhan Mantri Awas Yojana (Urban) -Housing for All Mission held on 28.06.2019 at New Delhi with Secretary, Ministry of Housing & Urban Affairs in chair, for information and necessary action.

Encl: As above

(Vinod Gupta) Under Secretary to the Govt. of India Tel: 011- 2302859

Τo,

Members of the CSMC as follows:

- 1. Secretary, Ministry of Housing & Urban Affairs, Nirman Bhavan, New Delhi
- 2. Secretary, Department of Expenditure, Ministry of Finance, North Block, New Delhi.
- 3. Secretary, Ministry of Social Justice and Empowerment Shastri Bhavan, New Delhi.
- 4. Secretary, Department of Health and Family Welfare, Nirman Bhawan, New Delhi.
- 5. Secretary, Department of Financial Services, Ministry of Finance.
- 6. Secretary, Ministry of Labour & Employment, Shram Shakti Bhawan, New Delhi
- 7. Secretary, Ministry of Minority Affairs, Paryavaran Bhawan, New Delhi
- 8. Addl. Secretary (Housing), M/o HUA, Nirman Bhawan, New Delhi
- 9. Joint Secretary (NULM), MoHUA. Nirman Bhawan, New Delhi
- 10. Joint Secretary and Financial Adviser, Ministry of HUA, Nirman Bhavan, New Delhi.
- 11. Mission Director (Smart Cities), MoHUA.
- 12. Joint Secretary & Mission Director -in charge of HFA, MoHUA

Copy to:

- i. The Secretary, Urban Development Government of UP Navchetna Kendra, 10, Ashoka Marg, Lucknow- 226001
- ii. The Principal Secretary (Housing, Government of Maharashtra Room No 425, 4th Floor, Mantralaya, Mumbai-400032.
- iii. The Principal Secretary Urban Local Bodies Department, New Civil Secretariat, Government of Haryana, Sector 17, Chandigarh 160017.
- iv. The Principal Secretary, Urban Development Department, Government of Tripura, Agartala 799001

- v. Addl. Chief Secretary, Guwahati Development Department and Urban Development Deptt., Govt. of Assam, D Block, 3rd Floor, Assam Secretariat Civil, Dispur, Guwahati-781006.
- vi. The Principal Secretary, Urban Development and Housing Department, State Government of Bihar, Vikash Bhavan, Mailey Road, New Sectt. Patna-15
- vii. The Principal Secretary, Deptt of Urban Development, Govt. of Chhatisgarh, Block-D, 4th Floor, Nai Raipur 492002, Chhatisgarh.
- viii. The Additional Chief Secretary, Department of Housing & Urban Development, Government of Gujarat, 14th Block, 9th Floor, Sachivalaya, Gandhinagar.382010, Gujarat.
- ix. The Principal Secretary(UD), Govt. of Jharkhand, HEC Project Bldg. Room No.412, 4th Floor, Dhurva Ranchi-834004, Jharkhand.
- x. The Commissioner & Secretary, Urban Affairs Department, Government of Meghalaya, Secretariat, Shillong 793001.
- xi. The Principal Secretary (Urban Development & Housing), Government of Nagaland, Kohima 797001.
- xii. The Secretary to Government, H &UD Department, Govt. of Tamil Nadu, Secretariat, Chennai-600009

Copy also to:

- 1. CCA, M/o (HUA)
- 2. General Manager (Projects), HUDCO, India Habitat Centre, Lodhi Road, New Delhi 110003
- 3. Executive Director, BMTPC, Core 5A, India Habitat Centre, Lodhi Road, New Delhi 110003
- 4. Director-(HFA-I)/ Director (HFA-IV)/Director (HFA-V), M/o HUA
- 5. Director (IFD), M/o HUA
- 6. Director, NBO.
- 7. Dy. Chief MIS, HFA Mission Directorate, New Delhi with a request to upload it on M/o HUA website immediately.
- 8. PMU, HFA Mission Directorate, New Delhi
- 9. Under Secretary-HFA-1/HFA-4/HFA-5
- 10. Section Officer-HFA-1/HFA-2/HFA-3/HFA-4/HFA-5
- 11. Asst. Accounts Officer (JNNURM/RAY/HFA).

(Vinod Gupta) Under Secretary to the Govt. of India Tel: 011- 2302859

Table of Contents

Sr No.	Contents	Page Number			
1	Confirmation of the minutes of the 43 nd meeting of CSMC under PMAY (U) held on 25.02.2019 (Agenda 1)	2			
2	Consideration for Central Assistance for 33 BLC (New) projects submitted by State of Assam (Agenda 2)	2			
3	Consideration for Central Assistance for 12 BLC (New) projects submitted by the State of Bihar (Agenda 3)				
4	Consideration for Central Assistance for 50 BLC (New) projects submitted by State of Chhattisgarh (Agenda 4)	5			
5	Consideration for Central Assistance for 17 AHP and 58 BLC (New) projects submitted by the State of Gujarat (Agenda 5)	6			
6	Revision/Modification in project parameters (number of Houses/ project cost/GoI share) in respect of 3 AHP projects and 01 BLC project approved for the State of Gujarat	8			
7	Consideration for Central Assistance for 38 BLC (New) projects submitted by State of Jharkhand (Agenda-7)	9			
8	Proposal for revision of 7 AHP projects for the State Government of Jharkhand approved earlier by CSMC in its 28 th meeting	11			
9	Consideration for Central Assistance for 9 BLC (New Construction) and 6 BLC (Enhancement) projects submitted by the State of Meghalaya (Agenda 9)	12			
10	Consideration for Central Assistance for 08 BLC (New Construction) and 7 BLC (Enhancement) projects submitted by the State of Nagaland (Agenda 10)	13			
11	Consideration for Central Assistance for 17 AHP and 68 BLC (New) projects submitted by the State of Tamil Nadu (Agenda 11)	14			
12	Consideration for Central Assistance for 309 BLC (N), 57 BLC (E) and 7 AHP (4 on Govt land and 3 on Private land) projects submitted by State of Uttar Pradesh (Agenda 12)	16			
13	Proposal for cancellation of projects under AHP vertical approved in 34 th CSMC meeting held on 30.5.2018 submitted by State of Uttar Pradesh (Agenda 13)	18			
14	Consideration for Central Assistance for 01 AHP, 15 AHP (PPP) and 35 BLC (New) projects submitted by State of Maharashtra (Agenda 14)	19			
15	Ratification of revision in project parameters in 02 AHP (PPP) projects of Maharashtra approved in 33 rd and 36 th CSMC under PMAY (U) submitted by State of Maharashtra (Agenda 15)	21			
16	Proposal for withdrawal of 4 BLC projects of Maharashtra for construction of 302 EWS houses which were inadvertently repeated in 39 th , 40 th and 43 rd CSMC meetings. (Agenda 16)	22			

17	Consideration for proposals for construction of 40 Demonstration Housing Projects (DHP) under PMAY (U) each submitted by the State of Haryana and Tripura under Technology Sub-Mission (TSM) of PMAY (U) (Agenda 17)	23
18	Proposal for consideration of HFAPoAs for Arunachal Pradesh, Andaman & Nicobar Islands,Bihar, Jharkhand, Gujarat, Manipur, Nagaland and Punjab (Agenda 18)	27
19	Presentation on MIS-PMAY (U) Mobile Application and PMAY (U) Awards	32
20	GENERAL OBSERVATIONS	33

Minutes of the 44thmeeting of the Central Sanctioning and Monitoring Committee (CSMC) under Pradhan Mantri Awas Yojana (Urban) - Housing for All Mission held on 28th June, 2019.

The 44thmeeting of the Central Sanctioning and Monitoring Committee (CSMC) under Pradhan Mantri Awas Yojana (Urban) [PMAY (U)] was held on 28th June, 2019 at 01.30 p.m. in the Conference Room, Nirman Bhawan, New Delhi, with Secretary, Ministry of Housing and Urban Affairs in Chair. The list of participants is at Annexure-I.

2. At the outset, the Secretary, Ministry of Housing & Urban Affairs (MoHUA) welcomed the participants/representatives from the State Governments, participants/officers of the Ministry and other Departments. Following observations were made for compliance by all State/UTs Governments.

- i. The Pradhan Mantri Awas Yojana (Urban) has completed four years and many State Governments have shown remarkable progress in achieving Government of India's target for providing Housing for All by 2022. Given that 81 lakh houses have been sanctioned so far, the prime focus is now to complete the houses sanctioned as early as possible.
- ii. State/UT Governments should now get their demand saturated and send proposals under PMAY (U) for approval of CSMC by December, 2019 so that the houses sanctioned are progressievely completed by 2021.
- iii. States/UTs must upload Online Monthly Progress Reports (MPRs) of all sanctioned projects in PMAY(U)-MIS latest by 10th of every month.
- iv. CSMC is an apex Committee under Chairmanship of Secretary, MoHUA. Therefore, the Principal Secretary/Secretary/Mission Director looking after the PMAY(U) matters in the State/UT Governments should participate in the CSMC meetings. States/UTs should avoid deputing only Junior officials/Consultants etc. to attend CSMC meeting(s) as they may not have required information on policy level decisions and interventions required at the State/UT Government level. No project proposals will be considered in the absence of concerned Principal Secretary/Secretary/Mission Director in charge of PMAY (U) in the States/UTs.
- v. With regard to unspent balance available with the State Governments, it was reiterated that para 14.7 of the PMAY (U) scheme guidelines allow State Governments to utilize the fund for other ongoing sanctioned projects of PMAY(U). Similarly, matching State/ULB share in the sanctioned projects under PMAY (U) may be released in time so that progress of construction of houses is not affected.
- vi. With respect to SLTC and CLTCs, States/UTs were advised to engage qualified and efficient professionals as per the capacity building financial guidelines and norms. This will help States/UTs deliver quality output in PMAY (U) activities and monitoring.
- vii. Logo of the PMAY (U) scheme must prominently be displayed (stone plate embossed) in all houses constructed with Central Assistance under PMAY (U).



- viii. The role of Banks/financial institutions is extremely useful in extending benefit of CLSS scheme to the beneficiaries. The developers have also been requesting for continuous support for the CLSS component under PMAY (U) to encourage beneficiaries to own their houses.
- ix. The HFA Directorate has formulated guidelines/directions to allot unoccupied completed houses under JnNURM scheme to beneficiaries of PMAY (U) and also for utilizing the houses for other purposes, which will be cirulcated soon.
- x. The representative of the Ministry of Health and Family Welfare suggested that the State/UT Governments may ensure all basic sectoral amenties like primary health centres, schools etc. in close vicinity of the project sites for the beneficiaries of PMAY (U).

3. Thereafter, Joint Secretary and Mission Director (HFA) introduced the agenda for the meeting. The agenda items also form part of the minutes. The item-wise minutes are recorded as follows:

Confirmation of the minutes of the 43rd meeting of CSMC under PMAY (U) held on 25.02.2019 (Agenda 1)

The minutes of the 43^{rd} meeting of CSMC under PMAY (U) held on 25.02.2019 were confirmed.

2

1

Consideration for Central Assistance for 33 BLC (New) projects submitted by State of Assam (Agenda 2)

A. **Basic Information:**

The proposal for consideration for CSMC was for Central Assistance for 33 BLC (New) projects submitted by the State of Assam. The salient details of the proposal are as under:

Component				Central Assistance (Rs. in lakh)	share	(Rs. in lakh)	Date Appraisal SLAC approval SLSMC	of by / of
BLC (N)	33(31)	12,171	12,171	18,256.50	6,085.50	9,432.694	21.06.2019/ 24.06.2019	

B. Additional information by the State:

i.	Demand Assessment has been completed in 98 approved cities under HFA
ii.	The total housing demand in the State is around 2,18,780. Validation is in progress.
iii.	23 numbers of HFAPoAs and AIPs are being submitted. Preparation for the remaining
	HFAPoA is in progress and these will be submitted soon.
iv.	Locally available materials and Assam type design house construction will be done which

	is prevalent in North-Eastern Region.
v.	55,870 BLC (N) beneficiaries have been attached in PMAY(U)-MIS. It was informed that
	exemption for Aadhaar for BLC beneficiaries may be considered for the State as a special case
	until Aadhaar enrolment process is complete in the State.
vi.	Mandatory conditions except non-agriculture land permission have been achieved.
vii.	100% payment through DBT/PFMS is being done.
viii.	Progress:
	BLC(N): Out of 58,573 houses approved, work order has been issued for 44,824 houses
	of which 13,255 houses have been completed. About 25,000 houses will be completed by
	October, 2019 under under PMAY (U).
ix.	JnNURM: There are 60 non-occupied houses which will be allotted soon.

C. CSMC observations:

i.	The State Government should submit the proposal as per the Demand Survey and get them approved in next six months so that the projects can be completed well in time.
ii.	State Government may ensure primary health centres in the close vicinity of the projects for the beneficiaries.
iii.	The progress of completion of sanctioned projects is very poor. The projects sanctioned in the years 2016 and 2017 should have been completed by now. The State must expedite completion of houses and report to the Mission Directorate at the earliest.
iv.	The progress of CLSS in the State is very less. HUDCO and NHB to pursue with the banks in the State and sort out the issues hindering the progress in CLSS in the State.
v.	The NBC norms for construction of houses must be ensured keeping in view the disaster vulnerability of the region.
vi.	State Government may ensure clear land title of the beneficiary under PMAY (U).
vii.	Unspent balance of Rs. 383.76 crore is lying with the State Government under PMAY (U). Further, Utilization Certificates of Rs. 13.65 crore is pending under PMAY (U). State should expedite submission of pending UCs.
viii.	Out of 58,573 houses sanctioned earlier, beneficiaries attached with valid Aadhaar are only 267 and rest are attached with any other ID proof. State Government may consider organising camps for Aadhaar enrolment in the State at the earliest.
ix.	JnNURM: The State should expedite allotment of un-occupied houses to the eligible beneficiaries and also furnish pending UCs immediately.

D. CSMC Decisions:

In view of the above, the CSMC approved Central Assistance and recommended for release of first instalment of the Central Assistance for the State of Assam as under:

Component	No. of Projects	No. of EWS houses	Central Assistance (Rs. in lakh)	1ª instalment (40%) of Central Assistance (Rs. in lakh)	Condition(s), if any, for release of 1 st instalment
BLC (New)	33(31)	12,171	18,256.50	7,302.60	-

4

Project-wise details are given at Annexure II.

3 Consideration for Central Assistance for 12 BLC (New) projects submitted by the State of Bihar (Agenda 3)

A. Basic Information:

The proposal under consideration of CSMC was for Central Assistance for 12 BLC (New) projects submitted by the State of Bihar. The salient details of the proposal are as under:

(Rs. in lakh)

Component	No. of Projects (cities)	No. of EWS houses proposed	Central Assistance	State share	Beneficiary contribution	Date of Appraisal by SLAC / approval of SLSMC
BLC (New)	12(12)	13,165	19,747.50	6,582.50		24.06.2019/ 02.07.2019

B. Additional information given by the State:

i.	Demand survey in 140 approved HFA cities/towns is in progress. As on date, validated
	demand is 5,04,893 houses.
ii.	Out of 2,39,538 BLC houses approved, 1,61,033 beneficiaries have been attached in
	PMAY (U)-MIS. Further, 67,601 houses have been geo-tagged.
iii.	Except Model Tenancy law, all mandatory reforms have been achieved.
iv.	Progress: Out of 2,39,538 houses sanctioned, work order has been issued for 1,02,007
	houses, 28,316 houses have been completed and 49,160 houses are at different stages of
	construction.
v.	CLSS: 4,934 beneficiaries have availed interest subsidy.
vi.	Not-started projects under JnNURM and RAYwill be surrendered.
vii.	State Government has finalised "Bihar Affordable Housing Policy". The AHP projects
	will be submitted in the next CSMC meeting.

C. CSMC observations:

1.	In spite of repeated requests, online Monthly Progress Report is not being uploaded on
	time. The State should ensure timely uploading of online MPR by 10 th of every month.
ii.	It was clarified that para 14.7 of the PMAY (U) scheme guidelines allow State
	Governments to utilize the fund for other ongoing sanctioned projects of PMAY(U) to
	utilize the unspent balance available with the State Governments.
iii.	The focus of State Government should now be on execution of sanctioned projects so as
	to avoid cost overrun. Further, geo-tagging of houses may be ensured for all sanctioned
	projects.
iv.	Adequate infrastructure such as individual water, sanitation and electricity connections
	and convergence with health schemes needs to be ensured by the State.
v.	Unspent balance of Rs. 755.47 crore is lying with the State Government under PMAY
	(U). Further, Utilization Certificates for Rs 26.73 cr. under PMAY (U), Rs. 26.92 crore
	under JnNURM and Rs. 80.94 crore under RAY projects is pending. State should

Ą

	expedite submission of pending UCs.					
vi.	ri. JnNURM and RAY: 192 houses under JnNURM and 3,932 houses under RAY ar					
	reported as not-started. Further, all unoccupied houses may be occupied immediately.					
vii.	State Government may submit remaining HFAPoAs at the earliest.					

D. CSMC Decision:

After deliberations, the CSMC approved Central Assistance and recommended for release of first instalment of Central Assistance for the State of Bihar as under:

Component	No. of Projects			Central Assistance	Condition(s), if any, for release of 1 st instalment of Central Assistance
BLC (New)	12(12)	13,165	19,747.50	,	Aadhaar seeded beneficiary entries in MIS of PMAY (U).

Project-wise details are given at Annexure IV.

	Consideration for Central Assistance for 50 BLC (New) projects submitted by St
4	ate of Chhattisgarh (Agenda 4)

A. Basic Information:

The proposal for consideration of CSMC was for Central Assistance for 50 BLC (New) projects under PMAY (U) submitted by State of Chhattisgarh. The salient details of the proposal are as under:

Rs.	in	lakh
-----	----	------

Component	Projects	proposed	EWS houses	Central Assistance (Rs. in lakh)	State share (Rs. in lakh)	ULB share	Beneficiary contribution (Rs. in lakh)	-
BLC (N)	50(50)	6231	6231	9,346.50	5,123.92	0.00	-,	18.06.2019/ MoM awaited

B. Additional information given by the State:

i.	Progress:
	TOOD OCT O

ISSR- Of the 8 projects for 5,946 houses approved earlier, no houses have been grounded so far.

AHP- Out of the 75,442 houses approved in 137 projects, 31,507 have been grounded of which 5,952 are complete.

BLC- Out of the 132,212 houses approved in 1057 projects, 30,104 houses have been completed, 92,438 houses are at different stages of construction and remaining 39,565 houses are yet to start.

ii.	About 10,000 more houses under BLC vertical will be completed by October, 2019.
iii.	72% of the beneficiaries have been attached in MIS-PMAY (U).70% of BLC, 76% of
	AHP and 87% of ISSR-PPP projects have been geo-tagged.
iv.	All the mandatory reforms under PMAY (U) have been implemented
v.	JnNURM/RAY: About 2,787 houses under JnNURM are unoccupied which will be
	allotted soon. All sanctioned houses under RAY have been completed and allotted.

C. CSMC observations:

i.	State Government may complete at least 50% of the sanctioned houses by October, 2019. The progress of AHP projects is very poor and State Government needs to expedite construction of sanctioned AHP projects without any further delay.
11.	Unspent balance of Rs. 515.07 crore is lying with the State Government under PMAY (U). Utilization Certificates for Rs. 70.25 crore under PMAY (U) and Rs. 22.95 crore under JnNURM are pending. The State should expedite submission of the pending UCs.
<u>iii</u> .	Out of 2,13,600 houses sanctioned earlier, beneficiaries attached with valid Aadhaar are 1,42,354. State to expedite all MIS entries and beneficiary attachment.
iv.	The State should submit HFAPoAs for all the cities approved under the Mission at
the	earliest.
v.	State Government should ensure that ownership of house is either in the name of woman or jointly with spouse in all projects under PMAY (U).
vi.	The State Government is to submit the copy of the SLSMC Minutes at the earliest.

D. CSMC Decision:

In view of the above, CSMC approved Central Assistance and recommended for release of first instalment of the Central Assistance for the State of Chhattisgarh as under:

(Rs. in lakh)

Component	Projects			of Central Assistance	Condition(s), if any, for release of 1 st instalment of Central Assistance
BLC (N)	50	6231	9,346.50	3,738.60	Aadhaar seeded beneficiary entries in MIS of PMAY (U) and compliance at para 4C(vi).

Project-wise details are given at Annexure V.

Consideration for Central Assistance for 17 AHP and 58 BLC (New) projects submitted by the State of Gujarat (Agenda 5)

A. Basic Information:

5

The proposal under consideration of CSMC was for Central Assistance for 17 AHP and 58 BLC (New) projects submitted by the State of Gujarat. The salient details of the proposal are as under:

E

(R.s. in lakh)

Component	Projects (cities)	No. of houses	EWS	Central Assistance		шы.к	Beneficiary contribution	Date of Appraisal by SLAC / approval of SLSMC
AHP	17(04)	7,058	7,058	10,587.00	10,587.00	11,775.82	35,699.00	12.06.2019/
BLC	58(55)	6,666	6,666	9,999.00	13,735.35	0.00	3,986.57	18.06.2019
Total	•		13,724	20,586.00	24,322.35	11,775.82	39,685.57	

B. Additional information given by the State:

i. Against total demand of 7,64,926 houses, the 5,09,716 houses have been sanctioned. Similarly, under CLSS, approval for 1,79,601 beneficiaries have been granted for interest subsidy.

ii. Progress:

AHP: Out of 1,83,592 houses approved, 70,602 houses have been completed and 61,753 houses are in different stages of construction.

ISSR: Out of 56,126 houses approved, 2,976 houses have been completed and 29,932 houses are in progress.

BLC: Out of 61,815 houses approved, 14,973 houses have been completed and 35,124 houses are in progress.

- iii. At a number of locations, the number of houses is less than 250 houses mandated under AHP vertical of PMAY (U), which are part of the demand of the city under AHP vertical. The CSMC has been requested to relax the condition as per para 6.4 of the PMAY (U) guidelines to facilitate construction of houses.
- iv. JnNURM/RAY: 4,681 houses under JnNURM and 5,408 houses under RAY are unoccupied which will be allotted soon. Further, about 2700 houses will be proposed for dropping under RAY projects.
- v. State Government has made a budgetary provision of Rs. 1120 crore in the FY 2019-20 for PMAY (U).

vi. Out of 3,01,533 houses, 1,11,231 beneficiaries have been attached in MIS. Further 48,437 houses have been geotagged.

C. CSMC observations:

- i. It was clarified that para 14.7 of the PMAY (U) scheme guidelines allow State Governments to utilize the unspent fund for other ongoing sanctioned projects under PMAY(U). This may be suitably put in use in case of unspent balance available with the State Governments.
- ii. The State should complete construction of 1 lakh houses (other than CLSS) by October, 2019.
- iii. NBC norms in respect of size of rooms, and disaster resilient feature for all projects must be ensured.

iv.	Technology neutral tenders should be floated for AHP projects.
v.	1 st instalment of Central Assistance for AHP projects will be released on confirmation
	by State Government about selection of Developer for the projects, registration of the
	projects under RERA Act, and that work order has been issued.
vi.	Identificaton of the beneficiaries for AHP projects may be completed at the earliest.
vii.	Out of 3,01,533 houses sanctioned earlier, beneficiaries attached with valid Aadhaar are
	1,14,894. The State should expedite all MIS entries and beneficiary attachment.
viii.	Unspent balance of Rs. 961.21 crore is lying with the State Government under PMAY
	(U). Further, Utilization Certificates for Rs 295.52 cr. under PMAY (U), Rs. 4.95 crore
	under JnNURM and Rs. 43.46 crore under RAY is pending. State should expedite
	submission of the pending UCs.
ix.	There is considerable delay in allotment of houses constructed under JnNURM. The
	State should expedite allotment of un-occupied houses to the eligible beneficiaries
	immediately.

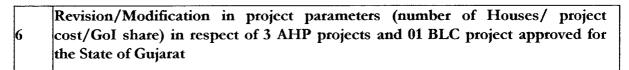
D. CSMC Decision:

In view of the above, CSMC

- i. accorded relaxation as per the provision at para 6.4 of PMAY (U)-HFA guidelines in respect of the AHP projects having less than 250 houses; and
- ii. approved Central Assistance and recommended for release of first instalment of the Central Assistance for the State of Gujarat as under:

Component	Projects	No. of EWS houses	Central Assistance (Rs. in lakh)	(40%) of Central	Condition(s), if any, for release of 1 st instalment of Central Assistance
AHP	17(04)	7,058	10,587.00	4234.80	Compliance to the observations at Para 5C(v).
BLC	58(55)	6,666	9,999.00	3999.60	Aadhaar seeded beneficiary entries in MIS of PMAY (U).

Project-wise details are given at Annexure V-A and V-B.



A. Basic Information:

The proposal under consideration of CSMC was for approval to the revision/modification in project parameters such a number of houses/project cost/GoI share etc. in respect of 3 AHP projects and 01 BLC project which were approved by the State by CSMC under PMAY (U) Mission in its 15th, 32nd and 38th meeting held on 22.11.2016, 23.03.2018 and 26.09.2018 respectively. The revision/modification proposal has been approved by the SLSMC in its meeting held on 18.06.2019. The changes proposed in the 03 AHP and 01 BLC projects have been captured in the matrix as under:-

(Rs. in lakh)

Name		Origina	ally App	proved De	Revised Project Details				
of City	Vertical	CSMC Date	No of Hous cs	Project Cost	GOI Share	Revised No of Houses	Revised Project Cost	Revised GOI Share	
Rajkot	AHP	26.09.2018	1022	9749.24	1533.00	756	9240.68	1134.00	
Bhavnagar	AHP	26.03.2018	2449	16597.00	3673.50	2489	17670.44	3733.5	
Jamnagar	AHP	26.09.2018	240	1928.20	360.00	272	2646.07	408.00	
Mahesana N agarpalikaPh ase-I		22.11.2016	846	3603.31	1269.00	515	2026.58	772.50	
		Total	4557	31877.75	6835.50	4032	31583.77	6048.00	

Due to change in the parameters of the houses in above projects, the number of houses, project cost and GoI share stand revised as mentioned in the table mentioned above.

B. CSMC Decision:

After deliberations, CSMC approved revision of project parameters (number of houses/ project cost/GoI share) in respect of 3 AHP projects and 01 BLC project approved for the State of Gujarat and directed that the necessary modification may be made in the MIS-PMAY (U). Any excess ACA drawn may also be adjusted against subsequent releases in respect of the said projects.

7 Consideration for Central Assistance for 38 BLC (New) projects submitted by State of Jharkhand (Agenda-7)

A. Basic Information:

The proposal for consideration of CSMC was for Central Assistance for 38 BLC (New) projects submitted by the State of Jharkhand. The salient details of the proposal are as under:

Component	Projects	Total No. of houses proposed	No. of EWS houses proposed		share	contribution (Rs. in lakh)	
BLC (N)	38(38)	19,333	19,333	28,999.50	14,499.75	26,505.543	27.05.2019/ 21.06.2019

B. Additional information given by the State:

i. Out of the approved 51 towns, demand survey is complete in 45 towns. Demand assessed is 2.49 lakh houses.

ii.	For SLTC, out of the approved 10 experts, 8 are deployed. For CLTC, out of the
	approved 74 experts, 26 are deployed. Recruitment of the remaining experts is in
	process.
iii.	State Government has made a budgetary provision of Rs. 182.50 crore for the F.Y. 2019-
	20 for PMAY (U).
iv.	Out of 1,00,571 beneficiaries under BLC (N), 97,708 beneficiaries have been attached in
	the PMAY(U)-MIS.
v.	All the mandatory conditions required under PMAY (U) have been implemented.
vi.	Progress:
	BLC(N): Out of 1,00,571 houses approved, work orders for 96,192 houses have been
	issued and 53,421 houses have been completed.
	AHP: Out of 44,222 sanctioned houses, work orders for 8,285 have been issued and
	240 houses have been completed.
	ISSR: Construction of 15,517 sanctioned houses is yet to start.
vii.	Rs. 1289.60 crore has been released to the beneficiaries through DBT mode.
viii.	About 1.00 lakh more houses will be completed by October, 2019.
ix.	100% occupancy in case of RAY projects will be completed shortly.

C. CSMC observations:

i.	The progress of construction of houses is very poor. The State needs to expedite the									
	grounding of the remaining projects/houses so that they are completed within the									
	scheduled timeline.									
ii.	The State Government may ensure clear land title of all beneficiaries in case of BLC									
	projects. Aadhar linked authenticated beneficiaries should be entered in MIS-PMAY (U)									
	before release of 1 st instalment in case of all BLC projects.									
iii.	Out of 1,60,310 houses sanctioned earlier, beneficiaries attached with valid									
	Aadhaar are 1,03,361. State to expedite all MIS entries and beneficiary attachment									
	immediately.									
iv.	Unspent balance of Rs. 575.21 crore is lying with the State Government under PMAY									
	(U). Further, Utilization Certificates of Rs. 5.87 crore under JnNURM and Rs. 38.64									
	crore under RAY are pending. The State should expedite submission of the pending									
	UCs.									
v.	HFAPoAs to be submitted for all cities.									
vi.	Online Monthly Progess Reports be uploaded regularly by 10th of every month. State									
	Government to make necessary action in this regard.									

D. Decision by CSMC

In view of the above, the CSMC approved Central Assistance and recommended for release of first instalment of the Central Assistance for the State of Jharkhand as under:

Component	No. of Projects	No. of EWS houses	Central Assistance (Rs. in lakh)	%) of Central	Condition(s), if any, for release of 1 st instalment
BLC (N)	38(38)	19,333	28,999.50	11,599.80	Aadhaar seeded beneficiary entries in MIS of PMAY (U).

Project-wise details are given at AnnexureVI.

8 Proposal for revision of 7 AHP projects for the State Government of Jharkhand approved earlier by CSMC in its 28th meeting

A. Basic Information:

CSMC in its 28th meeting held on 29.11.2017 had, inter-alia, approved 7 AHP projects for 28,477 EWS houses with total project cost of Rs. 20,8081.75 lakh involving Central Assistance of Rs. 42,715.50 lakh. Susequently, few AHP projects at 7 different locations were revised in the 43rd CSMC meeting held on 25.02.2019 with increased number of EWS houses as 30,850.

Now, the State Government of Jharkhand has proposed for revisoin of 175 EWS houses to 180 EWS houses with G+3 structures intead of G+4 structures under AHP project near Birsa Munda Smriti Park and Karamtoli Talab in Ranchi, Jharkhand. The DPR has been revised from G+4 to G+3, hence the blocks has been increased from 7 to 9, thereby changing project cost from Rs. 14.36 crore to Rs. 17.37 crore due to change in foundation and associated infrastrure. Due to increase of houses, the Central Assistance has also been increased. The approval of SLAC (27.5.2019) and SLSMC (21.06.2019) have been obtained. The revised details are as under:

(Rs. in lakh)

	City	No. of Houses	Total project cost	Central Assistance	State Share	Beneficiary Share	1 st Installment of Central Assistance (40%)
Project approved in 28 th CSMC meeting	Ranchi	175 (with G+4 structures)	1436.26	262.50	1086.26	87.50	105.00
Revised proposal	Ranchi	180 (with G+3 structures)	1737.02	270.00	1377.02	90.00	108.00

B. CSMC Decision:

After deliberations, CSMC approved revision of the AHP project parameters at Ranchi (approved in 28th CSMC meeting) and directed that the necessary modification may be made in the MIS-PMAY (U). The CSMC also directed that the balance of first instalment of Central Assistance due to increase in number of houses may be released as per the conditions of release mentioned as per original sanction of AHP project.

9 Consideration for Central Assistance for 9 BLC (New Construction) and 6 BLC (Enhancement) projects submitted by the State of Meghalaya (Agenda 9)

A. Basic Information:

Due to heavy rain, the representative of the State Government did not attend the CSMC. It was, informed that the State Government has requested to take up the proposal for consideration by the CSMC. In the absence of State representative, Director (HFA-V), MoHUA briefed the proposal as under:

The State Government of Meghalaya has submitted for consideration of CSMC for Central Assistance for 9 BLC (New) and 6 BLC (Enhancement) projects submitted by the State of Meghalaya. The salient details of the proposal are as under:

Rs. in lakh

Component	No. of Projects (cities)	No. of EWS houses proposed	Central Assistance	State share	ULB Share	Beneficiary contribution	Date of Appraisal by SLAC / approval of SLSMC
BLC (New)	09(09)	2069	3103.50	Nil	Nil	5,572.77	20.06.2019/
BLC (E)	06(06)	353	529.50	Nil	Nil	139.93	20.06.2019

B. CSMC observations:

1.	Out of 2132 houses sanctioned earlier, beneficiaries attached with valid Aadhaar are only 72. The State should expedite all MIS entries and beneficiary attachment immediately.
ii.	There is considerable delay in grounding of sanctioned BLC projects. State Government should expedite construction of these sanctioned projects and also consider contributing its share in the projects to extend financial benefits.
iii.	Utilization Certificates for Rs. 0.19 crore under PMAY (U) and Rs. 5.21 crore under JnNURM are pending. State should expedite submission of the pending UCs.
iv.	HFAPoAs should be submitted for remaining cities at the earliest.

C. CSMC Decision:

In view of the above, CSMC approved Central Assistance and recommended for release of first instalment of the Central Assistance for the State of Meghalaya as under:

(Rs. in lakh)

Component No. of No. of			ofCentral	1 st instalment (40%)	Condition(s), if any, for release
	Projects EWS		Assistance	of Central Assistance	of 1 st instalment of Central
		houses			Assistance
BLC (N)	09(09)	2069	3103.50	1241.40	Aadhaar seeded beneficiary entries in
BLC (E)	06(06)	353	529.50	211.80	MIS of PMAY (U)

Project-wise details are given at Annexure VII-A and VII-B.

10 Consideration for Central Assistance for 08 BLC (New Costruction) and 7 BLC (Enhancement) projects submitted by the State of Nagaland (Agenda 10)

A. Basic Information:

The proposal under consideration of CSMC was for Central Assistance for 8 BLC (New Construction) and 7BLC (Enhancement) projects submitted by the State of Nagaland. The salient details of the proposal are as under:

Component	No. of Projects (cities)	No. of houses		(Rs. in			(Rs. in lakh)	Appraisal by
BLC (New)	08(08)	2767	2767	4150.50	Nil	Nil	7147.02	19.06.2019/
BLC (Enhancement	07(07)	216	216	324.00	Nil	Nil	1	25.06.2019

B. Additional information given by the State:

i.	23,098 against sanction of 24,700 beneficiaries have been uploaded on the PMAY(U)-
	MIS. Further 17,025 houses have been geo-tagged.
ü.	Ekra walls, lighter than brick, is being used for construction of houses and is safe against
	earthquake.
iii.	Local materials like bamboo and wood which are easily available are being used. The cost
	of locally available construction material is less than that of brick walls.
iv.	Progress:
	Out of 24,700 houses sanctioned, 14,549 houses have been grounded and 408 houses
	have been completed.
v.	JnNURM and RAY: 1440 houses under JNNURM and 455 houses under RAY are
	unoccupied and will be allotted soon to the beneficiaries.

C. CSMC observations:

i.	The progress of construction of sanctioned houses is very poor. State Government to expedite the construction work.
ii.	The issue with regard to geo-tagging was discussed. With regard to distance criteria and network affecting geo-tagging, the State is advised to communicate the fencing area required so that appropriate action is taken.
<u>iii</u> .	There is no State/ULB share in the projects proposed. State Government may consider contributing its share to reduce burden on the beneficiaries in BLC projects.
iv.	Convergence with other Central/State Government schemes like Swachch Bharat

	Mission etc. may be explored.
v.	Disaster resilient construction techniques be adopted for construction of houses under
	PMAY (U).
vi.	As per MIS information, out of 24,700 houses sanctioned earlier, beneficiaries attached
	with valid Aadhaar are 18,405. The State should expedite all MIS entries and beneficiary
	attachment immediately.
vii.	Unspent balance of Rs. 111.26 crore lying with the State Government. Further,
	Utilization Certificates for Rs. 60.54 crore are pending under PMAY (U). State should
	expedite submission of pending UCs immediately.

D. CSMC Decision:

In view of the above, CSMC approved Central Assistance and recommended for release of first instalment of the Central Assistance for the State of Nagaland as under:

					(Rs. in lakh)		
Component	Projects	No. o EWS houses	fCentral Assistance	1 st instalment (40 %) of Central Assistance	Condition(s), if any, for release of 1 st instalment of Central Assistance		
BLC (New)	08	2767	4150.50	1,660.20	Andhann and ad han affringer antria		
BLC (Enhancement)	07	216	324.00	129.60	Aadhaar seeded beneficiary entries in MIS of PMAY (U).		

Project-wise details are given at Annexure VIII A and VIII B.

11	Consideration :	for	Central	Assistance	for	17	AHP	and	68	BLC	(New)	projects
11	submitted by th	ie S	tate of I	amil Nadu	(Age	nd	a 11)					

A. Basic Information:

The proposal under consideration of CSMC was for Central 17 AHP and 68 BLC (New) projects submitted by the State of Tamil Nadu. The salient details of the proposal are as under: (Rs. in lakh)

							(Its. III lakil)
Component	No. of	Total	No. of	Central	State	Beneficiary	Date of Appraisal by
	Projects	No. of	EWS	Assistance	share	1	SLAC / approval of
	(cities)	houses	houses				SLSMC
		proposed	proposed				
AHP	17(8)	7,704	7,704	11,556.00	53,928.00	5043.60	24.06.2019/
BLC(New)	68(56)	10,350	10,350	15,525.00	5,269.80	7904.70	24.06.2019

B. Additional information given by the State:

i.	The demand survey is complete in all the 666 HFA towns. Total demand as per demand
	survey is 13,91,609 houses (ISSR :0, CLSS:484,105, AHP:389,141 and BLC:518,363).
ü.	Against the total demand of 13,91,609 houses in 4 verticals, 5,97,025 houses have been
	approved in BLC and AHP vertical.
iii.	Progress:

	AHP- Out of 1,29,273 houses approved, 22,115 houses have been completed; 46,435
	houses are in progress. 32,802 beneficiaries have been attached in MIS.
	BLC: Out of 4,67,752 sanctioned houses, 109,157 houses have been completed;
	1,41,546 houses are in progress. 4,22,492 beneficiaries have been attached in MIS.
iv.	91% houses under AHP and 69% houses under BLC (N) have been geo-tagged.
v.	CLSS: Number of loans sanctioned under CLSS is 28,163. Rs. 3891.02 Crore has been
	disbursed and Rs. 493.12 crore as subsidy amount under CLSS vertical has been
	transferred to the beneficiaries.
vi.	The Government of Tamil Nadu has exempted the approval of building plan for the
	construction of houses under BLC (EWS / LIG) as per the Clause 11.4 of PMAY(U)
	guidelines, vide G.O.(Ms.) No.83 Housing and urban Development (UD4(3))
	Department, dated:11.06.2019.
vii.	About 32,000 more houses will be completed by September, 2019.
viii.	At a number of locations, the number of houses are less than 250 houses mandated
	under AHP vertical of PMAY (U), which are part of the demand of the city under AHP
	vertical. The CSMC has been requested to relax the condition as per para 6.4 of the
	PMAY (U) guidelines to facilitate construction of houses.
ix.	TPQM reports have been submitted. The State has requested for early release of fund to
	complete the houses.
x.	By March, 2020, about 60% of the houses sanctioned will be completed.
xi.	It was also requested for dropping of 51,353 beneficiaries and also modification of 2,200
	BLC beneficiaries and 11 beneficaireis in AHP projects. The reasons cited includes
	ineligible beneficiaries on verifications, land disputes, non-avaialabillity of valid land
	documentsand duplication of beneficiaries. This proposal has approval of SLSMC in
	their meetings held on 26.9.2018, 27.11.2018 and 25.1.2019.

C. CSMC observations:

i.	State Government should ensure online submission of MPRs of all sanctioned projects
	under PMAY (U).
ü.	With regard to dropping of beneficiaries and modifications in beneficiaries as proposed
	by the State Government, CSMC-wise and project-wise details of changes of
	beneficiaries in the BLC and AHP projects along with revised project cost, State share,
	beneficiary contribution, ULB share (if any) etc. need to be furnished for changes in the
	PMAY (U)-MIS.
iii.	There are some name mismatch issues in PMAY (U)-MIS. State Government may get
	the same rectified at the earliest.
iv.	Logo of the PMAY (U) scheme may suitably be displayed on all houses constructed
	with Central Assistance under PMAY (U).
v.	JnNURM & RAY: In spite of repeated assurances, 1881 houses in JnNURM are lying
	vacant. The State should take necessary action immediately so that vacant houses
	are occupied without any further delay. Further Central Assistance of not-started houses
	under JnNURM should be refunded with applicable interest immediately.

The State is required to take necessary measures to ground all the not-started projects vi. under PMAY (U) immediately. vii. Out of 5,97,025 houses sanctioned earlier, beneficiaries attached with valid Aadhaar are 4,44,084. The State should expedite all MIS entries and beneficiary attachment. viii. Unspent balance of Rs. 581.72 crore is lying with the state Government under PMAY (U). Further, Utilization Certificates for Rs. 0.98 crore under JnNURM and Rs. 3.65crore under RAY are pending. The State should expedite submission of the pending UCs. 1st instalment of Central Assistance for AHP projects will be released on confirmation ix. by State Government about selection of Developer for the projects, registration of the projects under RERA Act, and that work order has been issued.

D. CSMC Decision:

After deliberations, the CSMC accorded

- i. In-principle approval for dropping of 51,353 beneficiaries and also modification of 2200 beneficiaries in BLC and 11 beneficiaries in AHP projects subject to receipt of CSMC-wise and project-wise details of changes of beneficiaries in the BLC and AHP projects along with revised project cost, State share, beneficiary contribution, ULB share (if any) etc. for effectiving necessary changes in the PMAY (U)-MIS.
- ii. relaxation as per the provision at para 6.4 of PMAY (U)-HFA guidelines in respect of the AHP projects having less than 250 houses; and
- iii. approval for Central Assistance and recommended for release of first instalment of the Central Assistance for the State of Tamil Nadu as under:

Component	tNo. of	No. of	Central	1 st instalment (40 %)	Condition(s), if any, for release
	Projects	EWS	Assistance	of Central Assistance	of 1 st instalment of Central
		houses	(Rs. in lakh)	(Rs. in lakh)	Assistance
AHP	17	7,704	11,556.00	4622.40	Compliance to the observations at 11C(ix).
BLC (New)	68	10,350	15,525.00	6210.00	Aadhaar seeded beneficiary entries in MIS of PMAY (U).

Project-wise details are given at Annexure IX A, IX B.

	Cor	nsider	ation	for C	ent	ral .	Assistan	ce for .	309 BLC	(N), 57 BLC	C (E) and '	7 A	HP (4
12	on	Govt	land	and	3	on	Private	land)	projects	submitted	by	State	of	Uttar
	Pra	desh (Agen	da 12)									

A. Basic Information:

The proposal under consideration of CSMC was for Central Assistance for 309 BLC (N), 57 BLC (E) and 7 AHP (4 on Govt land and 3 on Private land) projects submitted by State of Uttar Pradesh. The salient details of the proposal are as under:

R-

Component	No. of Projects (cities)	Total No. of houses proposed	No. of EWS houses proposed	Central Assistance (Rs. in lakh)	State share (Rs. in lakh)	Beneficiary contribution (Rs. in lakh)	Date of Appraisal by SLAC / approval of SLSMC
BLC(New)	309(309)	1,27,267	1,27,267	1,90,900.50	1,27,267.00	1,47,815.46	05.03.2 019, 24.06.2 019,
BLC (Enhancement)	57(57)	6,196	6,196	9,294.00	5,780.36	39.31	26.06.2 019/ 27.06.2 019
AHP (Private Land)	3(01)	3,298	3,298	4,947.00	3,298.00	6,563.02	
AHP (Govt Land	4(4)	1,008	1,008	1,512.00	1,008.00	2,016.00	

B. Additional information given by the State:

i.	Out of 9,77,057 BLC sanctioned houses, 8,85,374 beneficiaries have been attached in
	PMAY (U)-MIS and 4,75,511 houses have been geo-tagged.
ü.	10 SLTC and 75 CLTC professionals have been placed.
iii.	Out of six mandatory conditions, three have been complied with and balance under
	progress.
iv.	Progress:
	BLC: Out of 9,77,057 houses sanctioned, 4,78,549 houses have been grounded, and
	2,63,654 houses have been completed.
	AHP: Out of 129,849 sanctioned houses, work order for 33,157 has been issued.
	Work on 21,184 houses has been started and 110 houses have been completed.
v.	CLSS: Till 27.06.2019, upfront subsidy of Rs 966.11 crore released to 44,335
	beneficiaries.
vi.	Rs. 5120.54 crore has been transferred through DBT mode in case of BLC vertical.
vii.	There are some infrastructure issues in case of BSUP project at Agra under JnNURM
	due to which these houses are unoccupied. State Government is in the process of
	resolving the issues so that these hosues are allotted soon.
viii.	About 3 lakh houses will be completed by October, 2019.
ix.	State Government has submitted 337 HFAPoAs.

C. CSMC observations:

i.	Geo-tagging of all houses under construction must be ensured.
ii.	The State should expedite the construction of approved projects/houses and monitor
	the quality of construction.
iii.	JnNURM/RAY: Completed 10,635 houses under JnNURM and 167 houses under RAY
	are still unoccupied. State Government should hand over the completed houses to the
	beneficiaries immediately.
iv.	There could be a huge demand in NOIDA, Greater NOIDA and Yamuna Industrial

	Development Authorities for houses. State Government may explore and submit projects in four verticals.							
v.	Out of 11,06,906 houses sanctioned earlier, beneficiaries attached with valid Aadhaar are							
	8,85,431. The State should expedite all MIS entries and beneficiary attachment immediately.							
vi.	Utilization Certificates for Rs. 99.13 crore under JNNURM and Rs. 95.67 crore under							
	RAY are pending. Similarly, in case of PMAY (U), out of Rs. 5449.58 crore released, UCs							
	received is only for Rs. 1456.29 crore. The State should expedite submission of the							
	pending UCs immediately as the State has unspent balance of Rs. 4090.50 crore under							
	PMAY (U).							
vii.	First instalment of Central Assistance for AHP projects will be released on confirmation							
	by State Government about selection of Developer for the projects, registration of							
	projects under RERA Act, and that work order has been issued.							
viii.	The State should submit HFAPoAs for remaining cities approved under the Mission at							
	the earliest.							

D. CSMC Decision:

In view of the above, the CSMC approved Central Assistance and recommended for release of first instalment for the State of Uttar Pradesh as under:

					(Rs. in lakh)
Component	No. of Projects	No. of EWS houses	Central Assistance	1 st instalment (40 %) of Central Assistance	Condition(s), if any, for release of 1 st instalment
BLC(New)	309	127,267	1,90,900.50	76,360.20	Aadhaar seeded beneficiary entries in PMAY (U)-MIS
BLC (Enhancement)	57	6,196	9,294.00	3,717.60	
AHP (Private Land)	3	3,298	4,947.00	1,978.80	Compliance to the observations at para
AHP (Govt Land	4	1,008	1,512.00	604.80	12C(vii) above.

Project-wise details are given at Annexure X-A, X-B and X-C.

Proposal for cancellation of projects under AHP vertical approved in 34th CSMC 13 meeting held on 30.5.2018 submitted by State of Uttar Pradesh (Agenda 13)

A. Basic Information:

The State Government of Uttar Pradesh has submitted a proposal for consideration of CSMC for cancellation of 1,740 houses in 03 AHP projects which were sanctioned in 34th CSMC meeting held on 30.5.2018 under PMAY (U). SLSMC in its meeting held on 28.01.2019 has approved cancellation of above projects. The Central Assistance in respect of these AHP projects was not released to the State. The details of 03 projects proposed for cancellation is mentioned hereunder: E.

Rs in lakh

City	Project Name	EWS houses approved	Project cost	Central Assistance
Ghaziabad	Migsan Aharva Atharva Yojana	772	8878.08	1158.00
Kanpur	J.K. C.MII	440	3720.00	660.00
Kanpur	J.K. C.MII	528	3788.00	792.00
	Total	1,740	16,386.08	2,610.00

B. CSMC Decision:

After deliberations, the CSMC approved cancellation of 03 AHP projects approved in 34th CSMC meeting held on 30.05.2018 and directed to update in PMAY(U)-MIS accordingly.

¹⁴ Consideration for Central Assistance for 01 AHP, 15 AHP (PPP) and 35 BLC (New) projects submitted by State of Maharashtra (Agenda 14)

A. Basic Information:

The proposal under consideration of CSMC was for Central Assistance for 01 AHP, 15 AHP (PPP) and 35 BLC (New) projects submitted by State of Maharashtra. The salient details of the proposal are as under:

	No. of Projects (cities)	Total No. of houses proposed	EWS	Assistance	1 :	(contribution	(R.s. in lakh) Date of Appraisal by SLAC / approval of SLSMC
АНР	01(01)	418	418	627.00	418.00	Nil	-)	18.06.2019,
AHP (PPP)	15(9)	5,868	5,868	8,802.00	5,868.00	Nil	66,187.09	24.06.2019 (minutes awaited)/
BLC(New)	35(32)	18,955	18,955	28,432.50	18,955.00	122.55		25.06.2019 (minutes awaited)

B. Additional information given by the State:

Progress:
 ISSR: Out of 2,23,237 houses, work order for 69,548 houses have been issued and 2360 houses have been completed.
 BLC: Out of 1,54,753 houses sanctioned, work order for 23,975 houses have been given and 4,954 houses have been completed.
 AHP: Out of 4,20,006 sanctioned houses, work order for 42,582 has been issued and 3,674 houses have been completed.

Minutes of the 44th CSMC/28.06.2019

.

ü.	All the mandatory conditions except Rental Law have been achieved.
iii.	At number of locations, the number of houses are less than 250 houses mandated under
	AHP vertical of PMAY (U), which are part of the demand of the city under AHP
	vertical. The CSMC has been requested to relax the condition as per para 6.4 of the
	PMAY (U) guidelines to facilitate construction of houses.
iv.	About 15,000 more houses will be completed by October 2019.
v.	In case of AHP (PPP), part of the houses will be sold on ready reckoner basis and
	balance on open market rate. It was requested that benefit of PMAY (U) may be allowed
	to beneficiaries who buy these houses on open market rate.
vi.	For allotment of houses constructed under JnNURM, a Committee has been constituted
	to look into the issue of allotment of these houses to PMAY (U) beneficiaries.

C. CSMC observations:

i.	A large amount of Central Assistance released to the State under PMAY (U) is pending
	for utilisation. It was reteriated that para 14.7 of the PMAY (U) scheme guidelines may
	be followed in the interest of ongoing projects under PMAY (U).
ii.	State assembly election is due this year. It is therefore desired that maximum sanction of
	houses against validated demand may be proposed for consideration by CSMC before
	MCC is enforced in the State.
iii.	With regard to allowing PMAY (U) benefits to the eligible beneficiaries of AHP projects
	where the houses are sold on market rate, it was clarified that as long as the beneficiary
	meet the income criteria and other conditions as per PMAY (U) guidelines, the benefit
	under PMAY (U) may be allowed.
iv.	Grounding of houses needs to be expedited so that the construction can be completed
	as per schedule timeline. State Govt should at least complete 1 lakh houses in next three
	month time period.
v.	Out of 7,97,996 houses sanctioned earlier, beneficiaries attached with valid
	Aadhaar are 1,68,561 only (21%). The State should expedite all MIS entries and
	beneficiary attachment.
vi.	Utilization Certificates for an unspent balance of Rs. 742.18 crore under PMAY (U), Rs.
	283.97 crore under JnNURM are pending. State should expedite submission of
	pending UCs.
vii.	JnNURM: 26,104 completed houses constructed under JnNURM are still vacant. These
	houses may be allotted to the beneficiaries of PMAY (U) after following due procedure.
	All the vacant houses must be allotted before September, 2019.
viii.	For AHP projects, State Government may place on record all required approvals
	from the concerned authorities in a time bound manner. Similarly, BIS standard
	and relevant provisions of NBC should be ensured in all projects. Funds for
	AHP projects will be released on confirmation by State Government about selection of
	Developer for the project, registration of projects under RERA Act, and that work
	order has been placed.

4

- ix. State Government should ensure the submission of DPRs and annexures as per PMAY(Urban) guidelines in AHP and AHP-PPP projects.
- x. Minutes of the SLAC and SLSMC for the proposals are awaited; so the proposal is considered subject to decisions taken by SLSMC.

D. CSMC Decision:

In view of the above and after deliberations, CSMC

- i. accorded relaxation as per the provision at para 6.4 of PMAY (U)-HFA guidelines in respect of the AHP projects having less than 250 houses; and
- ii. approved Central Assistance and recommended for release of first instalment of the Central Assistance for the State of Maharashtra as under:

-		No. of EWS h ouses			Condition(s), if any, for relea se of 1 st instalment
АНР	01	418	627.00	250.80	i) subject to compliance to the observations at para 14 C(viii
AHP (P PP)	15	5,868	8,802.00	3,520.80)&(x) above.
BLC(Ne w)	35	18,955	28,432.50	11,373.00	Compliance to the observatio ns at para 14C(x) and Aadhaar seeded beneficiary entries in MIS of PMAY (U).

Project-wise details are given at Annexure XI-A, XI-B, XI-C.

Ratification of revision in project pamaeters in 02 AHP (PPP) projects of Maharashtra approved in 33rd and 36th CSMC under PMAY (U) submitted by State of Maharashtra (Agenda 15)

A. Basic Information:

State Government of Maharashtra has submitted proposal to CSMC for ratification in project parameters in respect of 02 AHP(PPP) projects from the State which were approved by CSMC under PMAY(U) mission in 33rd and 36th CSMC held on 27.04.2018 and 24.07.2018 respectively. The SLSMC in its 18th meeting held on 26.12.2018 has ratified the revision in the project parameters and recommended the same for placing them before CSMC for its ratification.

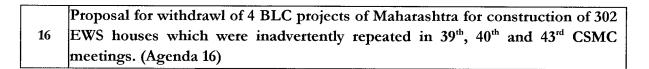
In the 41st CSMC meeting held on 27.12.2018, 07 AHP(PPP) projects from Maharashtra were considered for ratification, which were in-principle approved in 33rd, 36th, 38th and 39th CSMC meeting. In case of following two projects, inadvertently locations of the projects were wrongly mentioned in the 41st CSMC minutes. There is, however, no change in number of houses, project cost and Central Assistance. The correct locations of 02 AHP(PPP) projects are captured in the matrix as under:

E.

Sr. No.	0	correction by MHADA
1	Houses under PPP on private	
2	Construction of 5120 EWS Houses under PPP at Vadwal and Devnhave near to Khanav tal. Khalapur Dist. Raigad	Houses at Khopoli, Dist.

B. CSMC Decision:

After deliberations, the Committee ratified revision in project parameters in 02 AHP(PPP) projects from the State of Maharashtra under PMAY(U) mission envisaged as per details mentioned above and directed MIS-PMAY (U) to make necessary data correction in this regard.



A. Basic Information:

The CSMC was informed that CSMC in its 39th and 42nd meetings held on 30.10.2018 and 30.01.2019, had accorded approval to 04 BLC projects of 66 EWS houses at Dahiwadi Nagar Panchayat, Dist. Satara, 68 EWS houses at Satara, Dist. Satara, 100 EWS houses at Dudhani Dist. Solapur and 68 EWS houses at Kagal, Dist. Kolhapur, which were inadvertently repeated and approved in 40th and 43rd CSMC meetings held on 28.11.2018 and 25.02.2019 respectively. Now, State Government of Maharashtra has submitted proposal for withdrawal of following 04 BLC projects which were inadvertently repeated.

Sr. No.	CSMC Meeting	Sr. No. in CSMC meeting annexure	Implementing Agency	No. of beneficiaries	Project Cost (In Lakhs)
1	40 th	31	Dahiwadi Nagar Panchayat	66	434.02
2	39 th	65	Satara Municipal Council	68	228.76
3	40 th	44	Dudhani Municipal	100	584.81

			Council		
4	43 rd	17	Kagal Municipal Council	68	473.00

B. CSMC Decision:

After deliberations, the CSMC allowed State Government of Maharashtra to withdraw 4 BLC projects as proposed above and State Government may ensure that such cases are not repeated. MIS-PMAY (U) to update/modify the data accordingly.

Consideration for proposals for construction of 40 Demonstration Housing Projects (DHP) under PMAY (U) each submitted by the State of Haryana and Tripura under Technology Sub-Mission (TSM) of PMAY (U) (Agenda 17)

A. Basic Information:

In order to showcase the field application of new emerging technologies, the then Ministry of Housing and Urban Poverty Alleviation (MoHUPA) had taken an initiative to construct Demonstration Housing Projects (DHPs) through Building Materials & Technology Promotion Council (BMTPC) as a part of the Technology Sub-Mission under PMAY (U). BMTPC vide its letter No BMT/S/2019-DHP dt. 24.05.2019 has forwarded 2 proposals for DHP received from the State Government of Haryana and Tripura. The details are given hereunder:

1.	SLSMC approval	Yes, 17.09.2018
2.	Usage of project	Rental basis
		(Working Women Hostel)
3.	Town	Panchkula
4.	Location	Sector – 27
5.	Nodal Agency	Panchkula Municipal Corporation
6.	Project Land Area	1412.36 sqmt.
7.	No. of Units proposed	40 units, One Guest Room, One Medical
		Room, one Caretaker Room, One Day
		Care Centre, One Common / Dining
		Room and one Laundry Room
8.	Types of structure	Multistoried (G+3)
9.	Carpet area / plinth area	21.86 sqmt / 31.51 sqmt
	Total plinth area	2015.95 sqmt or 21691.62 sqft.
10.	Innovative technology	Lost in place formwork system -Plaswall
		panel OR
		Stay in place PVC wall forms OR
		Structural stay-in-place formwork system
11.	Certification of Technologies	Certified by BMTPC under PACS
12.	Infrastructure proposed	Roads & pavements, external water

i. Haryana

		supply, sewerage, drainage, rain water harvesting, external electrification, solar street lights, landscaping, boundary wall etc.
13.	Project period (Months)	Nine
14.	Status of work	The detailed drawings of the project have been completed. The estimates based on drawings have also been prepared and e- tender would be invited on CPPP Portal and open advertisement in the newspapers
15.	Scheduled Completion	Nine months to be reckoned after 15 days of the date of award of work or from the first day of handing over the site whichever is later.
16.	SOR adopted	Building work on Plinth Area Rates of CPWD with upto date Cost Index and infrastructure work on DSR 2018.
17.	Cost Index	18% over PAR 2012 of CPWD for building work and no cost index on infrastructure work
18.	Estimated cost Total for Building Work Total for infrastructure Provision for GST (Affordable Housing) @ 1% Provision for insurance charges @ 0.52% Contingency @ 3%	5.57
19.	Final cost of the project	After award of contract (Rs. in lakh)
20.	Budget i. Estimated cost (inclusive of all taxes) Applicable charges as per CPWD norm ii. Planning of Project @ 4% iii. Preparation of Architectural	582.45 23.31
	drawings including preparation of DPR @ 3% iv. Structural designing @ 1% v. Site visit @ 1% vi. Construction management @ 5% vii. Maintenance cost @ 0.5% for 5 years Total	17.47 5.82 5.82
21.	Others As per revised Operational Guidelines,	

the cost of training/capacity building	
programme, the cost of documentation	
& evaluation by the Technical institution	
will be payable separately on the basis of	
actual expenditure.	

ii. Tripura

1.	SLSMC approval	Yes, 15.09.2018
2.	Usage of project	Rental basis
		(Social purpose)
3.	Town	Agartala
4.	Location	Narsingarh
5.	Nodal Agency	Urban Development Department
6.	Project Land Area	2363.50 sqmt.
7.	No. of Units proposed	40 units, One office, One Medical Room,
		one Caretaker Room, One Dining
		Room with kitchen and two activity
		rooms
8.	Types of structure	Multistoried (G+1)
9.	Carpet area / plinth area	21.86 sqmt. / 29.90 sqmt.
	Total plinth area	1833.74 sqmt or 19731.04 sqft.
10.	Innovative technology	Fly ash EPS (Beads) cement sandwich
		Panels with Steel Structure OR
		Stay in place PVC wall forms OR
		EPS core panel System
11.	Certification of Technologies	Certified by BMTPC under PACS
12.	Infrastructure proposed	Roads & pavements, external water
		supply, sewerage, drainage, UGT, Septic
		Tank, rain water harvesting, external electrification, solar street lights,
		, , , , , , , , , , , , , , , , , , , ,
13.		landscaping, boundary wall with gate etc. Nine
13.	Project period (Months) Status of work	
14.	Status of Work	The detailed drawings of the project have been completed. The estimates based on
		drawings have also been prepared and e-
		tender would be invited on CPPP Portal
		and open advertisement in the
		newspapers
15.	Scheduled Completion	Nine months to be reckoned after 15 days
		of the date of award of work or from the
		first day of handing over the site
		whichever is later.
16.	SOR adopted	Building work on Plinth Area Rates of
		CPWD with upto date Cost Index and
		infrastructure work on DSR 2018 with
		cost index of West Tripura.

	building work and 30.50% cost index
	Ŭ
	on DSR 2018 for infrastructure work of
	West Tripura
18.	(Rs. in lakh)
Estimated cost	725.19
Total for Building Work	618.37
Total for infrastructure	75.46
Provision for GST (Affordable Housin	g) 6.94
@ 1%	
Provision for insurance charges @ 0.52	
Contingency @ 3%	20.81
19. Final cost of the project	After award of contract (Rs. in lakh)
20. Budget	
i. Estimated cost (inclusive of	all
taxes) (Rs. in lakh)	725.19
Applicable charges as p	er
CPWD norms	
ii. Planning of Project @ 4%	29.00
iii. Preparation of Architectural	
drawings including preparation	of
DPR @ 3%	21.76
iv. Structural designing @ 1%	7.25
v. Site visit @ 1%	7.25
vi. Construction management @ 5	/ 36.26
vii. Maintenance cost @ 0.5% for 5	18.13
years	
Total	844.84
21. Others:	
As per revised Operational Guideline	es,
the cost of training/capacity building	
programme, the cost of documentation	
& evaluation by the Technical institution	
will be payable separately on the basis	
actual expenditure.	

The DHP proposals of the State Governments of Haryana and Tripura were placed before the CSMC for its consideration for construction of 40 Demonstration Houses at each location. The technologies identified for construction of these houses are based on the suitability in the region and geo-cliamtic conditions. The funds will be released to BMTPC in 3 installments in the ratio of 50:40:10.

B. CSMC observations:

CSMC observed that the technologies identified for any DHPs may be based on its applicability, regional and local requirement of the beneficiaries and futuristic adaptability by construction agencies, etc. Restrictive and repetitive new construction technologies should be Minutes of the 44th CSMC/28.06.2019

avoided. The purpose of DHPs is to popularise all innovative construction technologies available in the country for speedier, durable and cost-effective construction technologies. The rates/costing may also be checked with the CPWD norms for such technologies.

C. CSMC Decision

The Committee approved the following:

- i. DHPfor contructdion of 40 units at Panchkula, Haryana with a project cost of Rs. 678.55 lakh.
- ii. DHP for contructdion of 40 units at Agartala, Tripura with a project cost of Rs. 844.84 lakh.
- iii. Recommended for release of 50% of the cost to BMTPC as first instalment for taking up these DHPs at the respective locations.

Project-wise details of DHPs are given at Annexure XII.

Proposal for consideration of HFAPoAs for Arunachal Pradesh, Andaman & Nicobar Islands, Bihar, Jharkhand, Gujarat, Manipur, Nagaland and Punjab (Agenda 18)

A. Basic Information

The Committee was informed that HFAPoAs for the States/UTs of Arunachal Pradesh, Bihar, Jharkhand, Gujarat, Manipur, Nagaland, Punjab and Andaman & Nicobar Islands have been submitted to the Ministry after approval from State Level Sanctioning and Monitoring Committees (SLSMCs) as per PMAY (U) guidelines. The details are as under:

1. Arunachal Pradesh

As per PMAY(U) guidelines, the State government of Arunachal Pradesh had conducted ULB wise demand survey and submitted 18 HFAPoAs (out of 33 approved towns) to the Ministry with the SLSMC approval which were placed in 31st CSMC for information and record. The State subsequently submitted 09 HFAPoAs from remaining ULBs. There were few observations on HFAPoAs on which clarifications were required from State Govt of Arunachal Pradesh. The observations were revised and the 09 HFAPoAs have now been resubmitted by State to Ministry.

The details of city-wise assessment of demand and Central financial assistance for these 09 towns are placed at *Annexure XIII-A*. The city-wise phasing plan has also been recorded for reference separately as *Annexure XIII-AA*. The appraisal of HFAPoAs has been carried out as per the approved Appraisal Format of the Mission. The assessment of the HFAPoAs has recorded a total demand in 09 towns to be 4,039 under 4 verticals of the Mission with a total projected Central Assistance of Rs. 70.90 Crore. The State has no share as its contribution.

The break-up of total demand is as under: ISSR: 0 (0.0%), CLSS: 882 (21.84 %) AHP: 0 (0.0%) & BLC: 3157 (78.16%)

As indicated above, the highest demand is received under BLC component of the Mission. The State has phased the entire housing demand in the year 2018-2019. The number of houses proposed in the year 2018-19 is 4039 across all verticals.Out of 09 towns, in 02 towns slums were reported as per Census 2011 and in other two towns slums developed after Census 2011. In Arunachal Pradesh, only BLC and CLSS verticals are being implemented. Therefore, slum dwellers who were found eligible during demand survey have been covered under BLC vertical of PMAY (U).

2. Andaman & Nicobar Islands

The UT of Andaman & Nicobar has only one municipality-Port Blair Municipal Council (PBMC). The PBMC conducted demand survey in the town by arranging camps followed by verification and validation. The HFAPoA was prepared after completion of demand survey. The total demand recorded is 670 across all verticals of the Mission where demand under AHP is highest. However, there were few settlements with slum character which PBMC desired to redevelop, having about 600 houses. Accordingly, a total of 609 houses under AHP & BLC has already been approved by the CSMC.

3. Bihar

As per PMAY(U) guidelines, the State government of Bihar has conducted ULB wise demand survey and subsequently submitted 41 HFAPoAs (out of 140 approved towns) to the Ministry with the SLSMC approval out of which 25 HFAPoAs were placed in 42nd CSMC for information. The State has submitted additional 52 HFAPoAs out of remaining ULBs. The State Government has proposed to place 19 HFAPoAs before 44th CSMC for information and record. Remaining HFAPoAs had few observations where State Government has been requested to revise and resubmit.

The details of city-wise assessment of demand and Central financial assistance for the 19 towns are placed at *Annexure XIII-B*. The city-wise phasing plan has also been recorded for reference separately as *Annexure XIII-BB*. The assessment of the HFAPoAs has recorded a total demand in the 19 towns to be **62,760** under 4 verticals of the Mission with a total projected Central Assistance of Rs. **970.53 Crore**. The State share is Rs. **295.06 Crore** as Government of Bihar contributes Rs. 0.50 lakh for each house under AHP and BLC components. The ULB wise council resolutions/ undertakings are incorporated in the HFAPoAs.

The break-up of total demand is as under: ISSR: 1,882 (3.0%),

CLSS: 3,295 (5.25 %) AHP: 15,483 (24.67%) & BLC: 42,100 (67.08%)

As indicated above, the highest demand received is under BLC component of the Mission. The State has phased the entire housing demand between 2015-16 and 2021-22. The highest number of houses is proposed in the year 2018-19 (31,057) followed by 2019-20(13,524) across all verticals. Out of 19 towns, in 10 towns slums were reported as per Census 2011. In one town, State has considered proposal for ISSR vertical based on financial viability as per PMAY (U) Guidelines. The remaining ULBs have either carried out financial viability which was not found financially viable or have submitted declaration that there is no slum with in jurisdiction of the ULB area which can be taken up under In-situ Slum Redevelopment (ISSR) component of PMAY(U).

4. Gujarat

The State government of Gujarat has conducted demand survey as per Annexure 4 and subsequently submitted a total of 171 HFAPoA in phases, to the Ministry after approval of SLSMC. A total of these 103 HFAPoAs was placed before 31stCSMC for record.Remaining 68 HFAPoA has been placed before 44thCSMC for record. The details of city-wise assessment of demand and central assistance are placed at *Annexure-XIII-C*. The city-wise phasing plan has also been recorded and placed as *Annexure-XIII-CC*.

The appraisal of HFAPoAs has been carried out as per the approved Appraisal Format under the Mission. The assessment of the HFAPoAs has recorded a total demand in 68 towns to be **1,78,810** under 4 verticals of the Mission with a total projected **Central Assistance of Rs. 2,664.8 crore.** The **State share is 3,153.92 crore.** The highest demand received is under AHP component of the Mission followed by ISSR.

The break-up of total demand is as under: ISSR: 56,794 (31.76%) CLSS: 22,940(12.82%) AHP: 59,954 (33.52%) BLC: 39122 (21.87%)

The highest number of houses is proposed in the year 2018-19 (58,968) followed by 2019-20 (45,291) across all verticals.

Considering all cities of Gujarat, as per the HFAPoA submitted by the State, the grand total demand under all verticals of the Mission with their percentage share is given below:

ISSR	CLSS	AHP	BLC	Total
2,72,771	3,52,293	4,48,628	2,88,983	13,62,675
20.0%	25.85%	32.92%	21.20%	100%

- The total Central share for the State of Gujarat is estimated to be **Rs. 20,824.98** crore with State share of Rs. **19,159.27 crore**.
- Under ISSR component the State has estimated 2,72,771 households to be taken up based on economic viability, using land as a resource. However, as per Census of India, 2011 total slum households in the State of Gujarat is 3,45,998. Remaining slums are taken up through other 3 verticals of the Mission.

5. Jharkhand

The State government of **Jharkhand** has conducted ULB wise demand survey and subsequently submitted HFAPoAs for 38 towns (*out of 51 approved towns*) to the Ministry with the SLSMC approval. The HFAPoAs did not capture the slum details and analysis adequately, hence these were sent back to the State for revision. The Ministry has received 15 revised HFAPoAs which have been placed before CSMC for information and record.

The details of town-wise assessment of demand and central assistance are placed at Annexure-XIII-D. The city-wise phasing plan has also been recorded for reference separately as Annexure-XIII-DD. The assessment of the HFAPoAs has recorded a total demand in 15 towns/cities to be 45,273 across 4 verticals of the Mission with a total projected Central Assistance of Rs. 677.3325 crore. The State share is Rs.429.5975 crore as Government of Jharkhand contributes Rs. 1.0 lakh each for AHP and ISSR and Rs. 0.75 lakh for BLC component as unit cost.

The break-up of total demand is as under: ISSR: 7,655 (17.0%), CLSS: 3,175 (7.01%) AHP: 4,235 (9.55%) BLC: 30,208 (66.72%)

The highest demand received is under BLCcomponent (66.72%) followed by ISSR (17%). The State has phased the entire housing demand between 2015-16 and 2020-21. As per the HFAPoA phasing plan the State has planned for **15,581** houses for 2016-17 (**34.41%**), **19,024** houses for 2017-18 (**42.02%**) and **6233** houses for 2018-19.

6. Manipur

The State government of Manipur has conducted ULB wise demand survey and subsequently submitted 27 HFAPoAs (out of 28 approved towns) to the Ministry with the SLSMC approval. Some observations were suggested by the Ministry to the State Govt. which needed to be clarified in HFAPoAs. State Govt. has re-submitted Annexure 5 & 6 duly signed in respect of the 27 HFAPoAs meeting all necessary information required to Ministry. The State Government has proposed to place 27 HFAPoAs before 44th CSMC for information and record.

The details of city-wise assessment of demand and Central Assistance for 27 towns are placed at *Annexure-XIII-E*. The city-wise phasing plan has also been recorded for reference

separately as Annexure-XIII-EE. The assessment of the HFAPoAs has recorded a total demand in 27 towns to be 52,163 under 4 verticals of the Mission with a total projected Central Assistance of Rs. 824.87 crore. The State has no share as its contribution.

The break-up of total demand is as under: ISSR: 0 (0.0%), CLSS: 9,512 (18.24 %) AHP: 0 (0.0%) & BLC: 42,651 (81.76%)

As indicated above, the highest demand received is under BLC component of the Mission. The State has phased the entire housing demand between 2015-16 and 2021-22. The highest number of houses is proposed in the year 2018-19 (20,553) followed by 2016-17 (20,184) across all verticals. In all 27 towns, no slums have been reported either by Census 2011 or by concerned ULBs.

7. Punjab

The State government of Punjab has conducted ULB wise demand survey and subsequently submitted 120 HFAPoAs (out of 164 approved towns) to the Ministry with the SLSMC approval. The HFAPoAs were appraised as per PMAY (U) guidelines and found in line with the requirement. It was, however, noticed that the HFAPoA submitted are not signed by the competent authority of the State. This agenda is proposed to place 120 HFAPoAs before CSMC for information and record. The details of city-wise assessment of demand and Central Assistance are placed at *Annexure-XIII-F*. The city-wise phasing plan has also been recorded as *Annexure-XIII-FF*. The assessment of the HFAPoAs has recorded a total demand in 120 towns to be 1,33,097 under 4 verticals of the Mission with a total projected *Central Assistance of Rs. 2292.77 crore*.

The *State share* is estimated to be **Rs. 624.73** *crore* as Government of Punjab contributes Rs. 6.0 lakh for AHP and Rs. 0.50 lakh per house for BLC component. The highest demand received is under CLSS followed by BLC component of the Mission. There is no demand under ISSR component as the State has declared that there are no slums in these towns.

The break-up of total demand is as under: ISSR: 0 (0.0%) CLSS: 67,671 (50.84 %) AHP: 24,520 (18.43%) & BLC: 40,906 (30.73%)

The State has proposed to take up entire housing demand in 2018-19 only. The State has declared that these cities do not have slums. As per the State, at the time of enumeration by Census of India, there could have been slums but over the time development has taken place and resultantly it has lost the slum character.

Out of 120 cities presented, 75 towns do not have slums as per Census of India. In remaining 45 towns, slums are reported by Census of India. As per the State, ULBs have provided certificate also mentioning that either slums have been improved or there are no notified slums in the town.

8. Nagaland

The State Government of Nagaland has submitted to the Ministry a total of 32 HFAPoAs covering all approved cities under the Mission after approval of SLSMC, which have been placed before CSMC. The details of city-wise assessment of demand and Central financial assistance are placed at *Annexure-XIII-G*. The city-wise phasing plan has also been placed as *Annexure-XIII-GG*.

The assessment of the HFAPoAs has recorded a total demand in 32 towns to be 45,466 under 4 verticals of the Mission with a total projected *Central Assistance of Rs. 1,542.69 crore*. There is no State share in Nagaland. As per the State government, there is no slum in the State. In addition, due to hilly terrain, the AHP projects are not viable. Therefore, total demand is under two verticals only i.e. CLSS and BLC. The highest demand is received under BLC component (**39,905** houses) whereas a total demand of **5561** houses has been recorded under CLSS. The State of Nagaland has spread it total demand in 3 years with saturation of all demand by the year 2019-20. Against total demand under BLC, a total of 24,700 houses has already been approved by CSMC which is about 62% of the total demand.

CSMC Decision:

The Committee took note of the HFAPoAs submitted by the States/UT viz. Arunachal Pradesh, Andaman & Nicobar Islands, Bihar, Gujarat, Jharkhand, Manipur, Punjab and Nagaland. The State Government of Punjab is advised to resubmit HFAPoAs duly signed by the Competent Authority. It was also directed that States/UTs may enter and upload the details of HFAPoAs in PMAY(U)-MIS so that centralised database may be maintained in PMAY(U)-MIS. The States/UTs-wise HFAPoAs submitted are placed at **Annexure XIII (A to G)**.

19

Presentation on MIS-PMAY (U) Mobile Application and PMAY (U) Awards

During the 44thCSMC meeting, presentation was made on below parameters:

- 1. **PMAY(U) Mobile Application** alongwith State/UT wise status of uploading of Photos, selfies and video by Beneficiaries through mobile app.
- 2. **PMAY(U) Awards 2019** alongwith process of submission of nominations from States/UT, Municipal Corporation and Municipalities through **web based software** under following 5 categories:

I. Best Performing **State** Minutes of the 44th CSMC/28.06.2019

- II. Best Performing Municipal Corporation
- III. Best Performing Municipalities (Municipal Council, Nagar Panchayat)
- IV. Special Awards for Best Practices/Innovation
- V. Best House Construction (for 3 Beneficiaries from each of 35 States/UTs
- 3. State/UT and CSMC data scrutiny in PMAY(U)-MIS- all States/UT were requested to to take necessary action for updation of data in PMAY (U) MISwith respect to the following aspects:-
 - (1.) Difference in count between total Projects approved by CSMC and total Annexure uploaded for these projects by State/UT.
 - (2.) Difference in count between total houses sanctioned by CSMC and total beneficiaries attached by State/UT.
 - (3.) Total number of projects required Category and Gender Modification (due to difference in count of Category and Gender between project approved by CSMC and Project's Annexure uploaded in PMAY (U) MIS by State/UT
 - (4.) Aadhaar mismatch cases where name of beneficiary entered in PMAY (U)-MIS is not as per name in Aadhaar card.
 - (5.) Duplicate Aadhaar Cases where one Aadhaar is entered against multiple beneficiaries in PMAY (U)-MIS.
 - (6.) Number of cases for which Family detail entry in PMAY(U)-MIS is missing, in case of single status of Beneficiary
 - (7.) Number of cases where Joint Ownership details are missing in PMAY(U)-MIS, in case of married male Beneficiary

20 GENERAL OBSERVATIONS

- i. States/UTs should ensure that the **PMAY (U)** logo is displayed in front of all housing units constructed under funding support of the Government of India. However, State/UTs should not display any such information which may amount to violation of Model Code of Conduct (MCC) as per instruction issued by the Election Commission of India/State Election Commissions from time to time.
- ii. State Governments may prepare short films, printed literature/documents on projects undertaken under PMAY (U) to showcase how lives of beneficiaries have transformed. It should be widely circulated both in print and electronic media and also in various social media platforms for generating awareness. The State Government should also share with the Ministry high resolution photographs and video testimonials of beneficiaries whose houses have been completed.
- iii. The State/UT Governments should consider ISSR component of PMAY (U) for rehabilitation of slums by using land as a resource and which is available with the State/UT/ULBs.
- iv. The Central funds in general and EBR funds in particular released under PMAY(U) mission should be passed on to the ULBs/Implementing Agencies within the time frame stipulated in the respective sanction orders and registration of all ULBs on PFMS may be

ensured by all State/UT Governments. This is a very important matter hence appropriate arrangements and safeguards must be built in. The EBR fund is an interest bearing fund and it is important that the funds so released to the State do not remain parked with SLNA/State Government, but is utilized on fast pace for the purpose it has been released. Any interest earned on the parked fund will be adjusted/ recovered against subsequent instalments in the sanctioned projects under PMAY (U).

- v. With regard to the vacant houses, if any, under JnNURM, the State Governments/UTs should look for realistic, pragmatic options so as to allot these houses to eligible beneficiaries in urban areas without any further delay.
- vi. The Secretary (MoHUA) desired the States/UTs to collect data with respect to houses of EWS/LIG category being constructed through State sponsored schemes, Development Authorities, Housing Boards, Private Developers and Individual constructions in all statutory towns. Director, NBO will coordinate the efforts and will update regularly the progress made.
- vii. A robust MIS System being critical for PMAY (U) Mission. States need to constantly monitor the linking of beneficiaries to sanctioned projects in PMAY (U)-MIS. All States/UTs to ensure that the Aadhaar details of beneficiaries with regards to their number and name is accurate while updating in MIS.
- viii. Under PFMS/DBT process, the funds would have to be transferred at every stage only through electronic mode for Beneficiary Led individual house Construction (BLC) under PMAY (U). The bank account details of the beneficiaries should necessarily be mapped so that the funds can flow to the beneficiaries' bank account directly. There should also be 100% Aadhaar linkages of beneficiaries in all AHP, BLC, ISSR and CLSS cases.
- ix. States/UTs need to expedite grounding of approved projects so that they are completed within the timeline.
- x. The States/UTs should submit project proposals for consideration of CSMC by <u>15th of</u> <u>each month</u> so that site scrutiny/desk scrutiny in respect of identified DPRs can be done before the CSMC holds meeting.
- xi. HFAPoA should have been submitted prior to bringing project proposals for that city. If not, justification for delay should be provided.
- xii. The State/UT Governments may make provision of cistern in toilet, two platforms inkitchen, cemented almirah/slab, storage space in living room, loft, etc. which are basicrequirement for a family. Similarly, plantation drive may be organised on completion of construction work especially in AHP and ISSR projects to increase green cover at thelocality. In BLC projects, houses should be constructed little away from the existing road, wherever possible, for better planning and ease of traffic movement. It was reiteratedthat PMAY (U) addresses the aspiration of human being for a better and dignified life. All out efforts should be made to provide maximum facilities.
- xiii. Housing demand along with infrastructure in aspirational districts to be prioritised and completed immediately.
- xiv. The State/UT governments may consider G+7 units under AHP and ISSR projects with lift facility as land is a scarce resource. The maintenance cost of the lift can be managed by the resident welfare society once houses are occupied.
- xv. States/UTs should implement innovative, cost effective and high quality construction technologies for constructing the housing units under PMAY (U) and

Minutes of the 44th CSMC/28.06.2019

document the same. The tender documents should preferably be technology neutral and a clause of quality assurance for the potential bidders should be included.

- xvi. First instalment of Central Assistance in case of BLC/ISSR projects shall be released on the basis of Aadhaar seeded beneficiaries in PMAY (U)-MIS.
- xvii. Further, the first instalment of Central Assistance in respect of ISSR and AHP projects shall be released on confirmation from the State/UT Government(s) about selection of Developer and issuance of work order. With respect to AHP projects, the 2nd instalment of Central Assistance shall be released after Aadhaar seeding of all beneficiaries is captured in the project and entered in PMAY (U)-MIS by the State/UT Governments.
- xviii. State Level Appraisal Committee is expected to thoroughly appraise the DPRs before submitting the same to State Level Sanctioning & Monitoring Committee for approval. Combining SLAC and SLSMC meeting is not permissible as the mandate of the two bodies is distinct.
- xix. Allotment of houses in AHP and ISSR vertical of PMAY (U) should be Aadhaar enabled, provision for which has already been made in PMAY (U)-MIS.
- xx. State/UT Governments are advised to ensure that:
 - a. Adequate infrastructure is provided including individual water, sanitation and electricity connections.
 - b. There should be no duplication/change in the identified beneficiaries
 - c. Demarcation of land and mutation is carried out before implementation
 - d. The design and construction of houses is disaster resilient and the specifications conform to IS/ NBC norms.
- xxi. The MoHUA has formulated 'PPP Models for Affordable Housing' to enable States/ UTs to facilitate private sector participation, in order to meet the growing need of affordable housing in the country. The States/UTs are advised to make use of these guidelines suitably for PPP projects on affordable housing.
- xxii. It has come to notice that some individual/organizations are collecting registration money etc. from potential beneficiaries seeking dwelling units in PMAY (U) fraudulently. The Ministry of Housing and Urban Affairs has not authorized any individual/organization/agency to collect application/registration fee for applying for houses in PMAY (U). Thus, no individual/agency/organization can collect any money/application fee from the beneficiary for enrolment under PMAY (U). All State/UT Governments may also issue disclaimer to this effect in their relevant websites/advertisements etc. to stop this kind of fraudulent activity.
- xxiii. The Ministry has launched a PMAY (U) Mobile App to enable beneficiaries to upload their photos with their house and a vedio clip where beneficiaries share experience of owning a house under PMAY (U) as testimonials. The App can be downloaded from Google Play Store. The State/UTs may inform their beneficiaries to upload the same using this Mobile App.

The meeting ended with a vote of thanks to the Chair.

6

Minutes of the 44th CSMC/28.06.2019

List of participants in the 44th meeting of Central Sanctioning & Monitoring Committee CSMC) of PMAY (U) held under the chairmanship of Secretary (HUA) on 28.06.2019

1	Shri Durga Shanker Mishra, Secretary, M/o HUAin Chair
2	Shri Amrit Abhijat, JS & MD (HFA), M/o HUA, Nirman Bhawan, New Delhi.
3	Shri R.K. Gautam, Director (HFA-V), M/o HUA, Nirman Bhawan, New Delhi.
4	Shri R.S. Singh, Director (HFA-I), M/o HUA, Nirman Bhavan, New Delhi
5	Shri P.S. Walia, IFD-II, M/o HUA, Nirman Bhavan , New Delhi.
6	Shri Umraw Singh, Director, NBO, Nirman Bhavan, New Delhi.
7	Shri S.C. Jana, Dy Secretary, (HFA-III), M/o HUA, Nirman Bhavan, New Delhi
8	Ms. Anita Sirohiwal, Deputy Director (HFA-I), M/o HUA, Nirman Bhawan, New Delhi.
9	Shri Jagdish Gupta, US (HFA-I), M/0 HUA , Nirman Bhawan, New Delhi.
10	Shri Vinod Gupta, US (HFA-III), M/o HUA , Nirman Bhawan, New Delhi.
11	Shri B.K. Mandal, US (HFA-V) , M/o HUA , Nirman Bhawan, New Delhi.
12	Shir Akhilesh Kumar, ED , HUDCO, New Delhi
13	Ms. Vineeta Rani, DGM, HUDCO New Delhi
14	Dr. Shailesh Kr. Agrawal, ED, BMTPC, Lodhi Road, New Delhi
15	Ms. Vandana Chaudhary, US, (NUHM), MoHFW, New Delhi
16	Shri Arvind Kumar, DC-MIS, BMTPC, M/o HUA, Nirman Bhavan, New Delhi.
17	Shri Akash Mathur, D.O., BMTPC, M/o HUA , Nirman Bhawan,New Delhi.
18	Shri Praveen Suri, S. Analyst, BMIPC, M/0 HUA , Nirman Bhawan,New Delhi.
19	Shri Bhavin Patel, P.C. AHM, Govt of Gujarat
20	Shri Asjad Alvi, Urban Infra Specialist, SUDA, U.P.
21	Shri Kunal Kataria, Urban Planner, SUDA, U.P.
22	Ms. Temjensangla, Municipal Affairs, Govt. of Nagaland
23	Ms. Kevilenvo solo, Municipal Affairs, Govt. of Nagaland
24	Mr. Vikayie Soleho, Municipal Affairs, Govt. of Nagaland
25	Shri Saumil Ranjan Chaubey, Addl CEO, SUDA, Chhatisgarh
26	Shri Sohan Gupta, APM, SUDA, Chhatisgarh
27	Shri Harsh Patel, AHM, Guajrat
28	Shri Chandermonti Chakravarty, UDD, Assam
29	Shri Pranab Das, UDD, Assam
30	Punit, PIB MoHUA, New Delhi
31	Shri Niraj Verma, PS, UDD Assam
32	Shri Swashish Das, MD, PMAY (U) Assam
33	Shir D.M. Muglikar, MHADA, Maharashtra
34	Shri Lochan Sehra, IAS, Govt. of Gujarat
35	Shri Ashish Jain, Manager, NHB, New Delhi
36	Shir Peeyush Pandey, Regional Manager, NHB, New Delhi

37	Shri Anuj Rastogi, DGM NHB, New Delhi
38	Shri Manish Kumar, MoHUA, New Delhi
39	Dr. Shashi Kant Pandey, UDHD Govt. of Bihar
40	Shri Rajan Kumar, UD&HD, Govt of Jharkhand
41	Shri Binoda Nand Jha, Addl Secretary, UD & HD Govt of Bihar
42	Shri Rajeev Ranjan, Mission Director, Urban Deptt, Jharkhand
43	Shri Sanjay Kumar, Astt. Director. UDHD Jharkhand.
44	Shri S. Muralidharan, JGM (P), HUDCO New Delhi
45	Shri Manoj Deodhar, JGM, HUDCO New Delhi
46	Shri shamugam, IAS, TNSCB, Govt. of Tamil Nadu
47	Shri M.V. Rajshekhar, CE, TNSCB, Govt. of Tamil Nadu
48	Shri Atul Singh Chauhan, Programe Officer, SUDA, U.P.
49	Shri Raj Aryan, PMU, M/o HUA , Nirman Bhawan, New Delhi.
50	Dr. Khatibullah Sheikh, PMU, M/o HUA , Nirman Bhawan, New Delhi.
51	Ms. Neha Sharma, CB Expert, PMU, M/0 HUA , Nirman Bhawan, New Delhi.
52	Shri Kanha Godha, PMU, M/o HUA , Nirman Bhawan, New Delhi.
53	Shir Aditya Tyagi, Collabera, Delhi
54	Dr. D. Kaval Kumar, PMU- M/o HUA , Nirman Bhawan, New Delhi.
55	Shri J.K. Prasad, PMU- M/o HUA , Nirman Bhawan, New Delhi.
56	Ms Lavanya Gotety, CB-Coordinator, PMU- M/o HUA , Nirman Bhawan, New Delhi.
57	Dr. Sunil Pareek, Regional Coordinator, PMU- M/o HUA , Nirman Bhawan, New Delhi.
58	Shri R.M. Ravi, Regional Coordinator, PMU- M/o HUA, Nirman Bhawan, New Delhi.
59	Ms. Dipti Singh, PMU- M/o HUA , Nirman Bhawan,New Delhi.
60	Ms. Pooja Gupta, PMU- M/o HUA , Nirman Bhawan,New Delhi.
61	Ms. Chandana De Sarkar, PMU- M/o HUA , Nirman Bhawan, New Delhi.
62	Shri Manish Kumar, PMU-M/0 HUA, Nirman Bhawan, New Delhi
63	Shri. Divya Kumar Garg, Urban Planner, PMU, MoHUA
64	Shri Akhilesh Kekre, PMU, M/oHUA Delhi

· ·

1.1

(Rs. in lakh)	1st Installment of	Central Assistance (40%)	271.20	520.80	78.00	455.40	121.20	21.60	175.80	163.20	142.80	80.40	150.00	75.60	599.40	104.40	244.20	249.00	556.20	80.40	83.40	265.20
		Beneficiary Share	447.480	861.060	88.330	481.370	119.710	25.140	190.370	157.120	190.860	132.660	116.030	111.502	940.230	172.260	167.130	411.680	582.240	76.080	128.560	256.358
		State Share	226.00	434.00	65.00	379.50	101.00	18.00	146.50	136.00	119.00	67.00	125.00	63.00	499.50	87.00	203.50	207.50	463.50	67.00	69.50	221.00
	Central	Assistance	678.00	1302.00	195.00	1138.50	303.00	54.00	439.50	408.00	357.00	201.00	375.00	189.00	1498.50	261.00	610.50	622.50	1390.50	201.00	208.50	663.00
	Total	Project Cost	1351.480	2597.060	348.330	1999.370	523.710	97.140	776.370	701.120	666.860	400.660	616.030	363.502	2938.230	520.260	981.130	1241.680	2436.240	344.080	406.560	1140.358
		OBC	60	101	22	195	43	4	27	113	110	17	83	36	284	41	29	102	136	63	28	0
	ils	ST	57	81	98	514	137	29	232	8	3	24	ε	7	16	∞	ε	59	ю	0	0	440
	ries Deta	sc	41	139	8	46	10	1	11	51	103	40	26	59	101	23	137	85	199	39	63	1
	Beneficiaries Deta	General	294	547	0	4	12	5	23	100	22	53	138	29	598	102	238	169	589	32	48	-
	No. of	Beneficia ries	452	868	130	759	202	36	293	272	238	134	250	126	666	174	407	415	927	134	139	442
	Name of City /	Town	Guwahati MC	Morigaon MB	Langhin MB	Langhin TC	Dokmoka MB	Dokmoka TC	Diphu MB	Rangapara MB	Dhakuakhana TC	Narayanpur MB	Jorhat MB	Teok TC	Tinsukia MB	Dibrugarh MB	Sapatgram MB	Titabor MB	Barpeta Road MB	Amguri MB	Nazira MB	Hamren MB
	s.	No.	-	01	3	+	5	9	2	8	6	10	11	12	13	14	15	16	17	18	19	20

Annexure II: Salient details of 33 BLC (New Construction) projects proposed by State Govt. of Assam



106.20	78.00	619.80	15.00	178.20	586.20	117.60	16.20	150.00	58.80	235.80	465.00	237.60	7,302.60
175.584	194.610	1022.670	24.800	249.840	420.120	126.480	19.280	247.500	97.020	146.360	767.250	285.010	9,432.694
88.50	65.00	516.50	12.50	148.50	488.50	98.00	13.50	125.00	49.00	196.50	387.50	198.00	6,085.50
265.50	195.00	1549.50	37.50	445.50	1465.50	294.00	40.50	375.00	147.00	589.50	1162.50	594.00	18,256.50
529.584	454.610	3088.670	74.800	843.840	2374.120	518.480	73.280	747.500	293.020	932.360	2317.250	1077.010	33,774.694
25	43	503	8	70	246	18	0	10	14	247	163	225	3066
0	5	212	-	77	2	0	0	1	27	44	328	2	2416
34	17	198	2	50	100	68	21	16	4	41	86	77	1897
118	65	120	14	100	629	110	6	223	53	61	198	92	4792
177	130	1033	25	297	577	196	27	250	98	393	775	396	12,171
Nagaon MB	Bihpuria MB	Dibrugarh DA	Namrup MB	Gossaigaon MB	Hailakandi MB	Karimganj MB	Tihu MB	Kharupetia MB	Naharkatia MB	Bokakhat MB	Kokrajhar MB	Lala MB	Total
21	22	23	24	25	26	27	28	29	30	31	32	33	

total

on) projects proposed by State Govt. of Bihar
Constructio
LC (New 0
Annexure III: Salient details of 12 BLC (N

					1					(Rs. in lakh)	lakh)
				Beneficiaries Details	es Details						. 1st
SI.No.	Sl.No. Name of The Project	Houses considered	General	OBC	SC	ST	Total Cost of the Projects	Central Assistance (@1.50 lakh)	State Assistance (@0.50 lakh)	Beneficiary Share	installment of Central Assistance (40% of Central Assistance)
	Areraj PH-III	1005	131	724	137	13	5743.575	1507.50	502.50	3733.575	603.00
2	Bagaha PH-IV	524	33	400	58	33	3166.008	786.00	262.00	2118.008	314.40
3	Banka PH-II	450	130	225	94		2429.100	675.00	225.00	1529.100	270.00
4	Begusarai PH-IV	274	40	192	42	0	1526.454	411.00	137.00	978.454	164.40
5	Bikramganj PH-II	1272	65	1095	65	47	6875.160	1908.00	636.00	4331.160	763.20
9	Dhaka PH-VI	3430	1718	1308	404	0	19938.590	5145.00	1715.00	13078.590	2058.00
7	Gopalganj PH-III	1126	135	682	267	42	6455.358	1689.00	563.00	4203.358	675.60
8	Kesaria PH -IV	805	66	584	120	35	4587.695	1207.50	402.50	2977.695	483.00
6	Lalganj PH-IV	530	55	350	125	0	2935.670	795.00	265.00	1875.670	318.00
10	Murliganj PH-IV	1395	11	1323	46	12	8178.885	2092.50	697.50	5388.885	837.00
11	Muzaffarpur PH-III	1325	437	427	445	16	7507.450	1987.50	662.50	4857.450	795.00
12	Sugauli PH-III	1029	69	764	143	53	5923.953	1543.50	514.50	3865.953	617.40
	Total	13,165	2890	8074	1949	252	75,267.898	19,747.50	6,582.50	48,937.898	7,899.00



.

Annexure IV: Salient details of 50 BLC (New Construction) projects proposed by State Govt. of Chhattisgarh

	1st installment (40%) of Central Assistance		21	10.8	17.4	42.6	24.6	73.2	43.2	12.6	19.2	106.8	29.4	49.8	24.6	87	105	19.8	51.6	307.2	50.4
kh)	Beneficiary Share		28.24	14.816	24.169	57.536	33.79	88.56	55.04	17.325	27.17	149.5	38.93	68.2	30.053	108.664	135.66	26.858	64.414	405.56	70.7
(Rs. in lakh)	State Share		28.92	14.976	24.234	58.747	34.12	97.25	58.39	17.486	26.92	149.16	40.49	69.34	32.886	117.158	143.49	27.438	69.474	420.57	70.65
	Central Share		52.5	27	43.5	106.5	61.5	183	108	31.5	48	267	73.5	124.5	61.5	217.5	262.5	49.5	129	768	126
	Project Cost		109.66	56.79	91.9	222.78	129.41	368.81	221.43	66.31	102.09	565.66	152.92	262.04	124.44	443.32	541.65	103.8	262.89	1,594.13	267.35
		Total	35	18	29	71	41	122	72	21	32	178	49	83	41	145	175	33	86	512	84
	si	OBC	6	œ	19	œ	22	39	34	7	3	76	30	50	25	65	96	23	53	390	71
	y Deta	ST	15	7	6	1	15	26	24	11	17	64	18	8	4	31	63	10	-	32	0
	Beneficiary Details	sc	4	1	1	5	0	9	6	3	4	1		6	8	29	4	3	21	37	5
	Ber	GEN	13	12	0	60	4	51	8	0	8	37	0	16	4	20	12	5	11	53	×
	No. of Beneficiary		35	18	29	71	41	122	72	21	32	178	49	83	41	145	175	33	86	512	84
	Name of the City		BadiBacheli	Bhopalpattnam	Bijapur	Pankhanjur	Antagarh	lagdalpur	Kondagaon	Keshkal	Dornapal	Sukma	Chhura	Birgaon	Baloda Bazar	Bhatapara	Baehbahara	Kasdol	Dhamtari	Bilaspur	Takhatpur
	District Name		Dantewada	Bijapur	Bijapur	Kanker	Kanker	Bastar	Kondagaon	Kondagaon	Sukma	Sukma	Gariyabandh	Raipur	Baloda Bazar	Baloda Bazar	Mahasamund	Baloda Bazar	Dhamtari	Bilaspur	Bilaspur
	Sr. No.			6	6	4	ß	9	1	8	6	10	11	12	13	14	ر ح	16	17	18	19

191

34.8	37.2	529.8	31.8	120	51	24	35.4	23.4	66.6	749.4	186.6	35.4	175.8	23.4	44.4	18.6	34.2	81.6	18	10.2	20.4	33.6	17.4
3	3.	52	3				33	5	õ	74	18	35	17	53	4	18	34	81		10	50	33	17
46.65	49.9	704.71	41.4	152.87	66.01	31.4	45.57	28.89	84.22	995.48	231.197	45.33	230.09	31.13	60.49	25.37	44.24	112.93	23.59	9.24	26.5	43.16	24.21
48.01	51.33	728.89	43.43	162.67	69.51	32.84	48.17	31.4	90.09	1031.52	250.708	48.07	240.6	32.21	61.6	25.82	46.61	113.85	24.65	12.48	27.85	45.69	24.34
87	93	1324.5	79.5	300	127.5	60	88.5	58.5	166.5	1873.5	466.5	88.5	439.5	58.5	111	46.5	85.5	204	45	25.5	51	84	43.5
181.66	194.23	2,758.10	164.33	615.54	263.02	124.24	182.24	118.79	340.81	3,900.50	948.41	181.9	910.19	121.84	233.09	97.69	176.35	430.78	93.24	47.22	105.35	172.85	92.05
58	62	883	53	200	85	40	59	39	111	1249	311	59	293	39	74	31	57	136	30	17	34	56	29
37	27	477	33	108	62	31	48	27	70	920	131	43	178	29	69	13	39	115	13	4	26	18	10
12	5	246	10	40	3	3	4	1	8	62	29	4	21	3	3	3	3	3	б	0	5	19	6
4	21	106	с,	38	12	9	6	5	16	184	93	11	71	4	1	15	9	5	∞	∞	5	15	7
5	6	54	2	14	×	0		6	17	99	58		23	3		0	6	13	9	ъ	1	4	3
58	62	883	53	200	85	40	59	39	111	1249	311	59	293	39	74	31	57	136	30	17	34	56	29
Bodri	Sakri	Korba	Katghora	Raigarh	Sarangarh	Gurur	Ahiwara	Kumhari	BhilaiCharoda	Rajnandgaon	Dongargarh	Khairagarh	Gandai	Dongargaon	Parpodi	Maro	Saja	Thankhamriya	Chiklakasa	Dallirajhara	Gunderdehi	Doundi	Doundilohara
Bilaspur	Bilaspur	Korba	Korba	Raigarh	Raigarh	Durg	Durg	Durg	Durg	Rajnandgaon	Rajnandgaon	Rajnandgaon	Rajnandgaon	Rajnandgaon	Bemetara	Bemetara	Bemetara	Bemetara	Balod	Balod	Balod	Balod	Balod
20	21	22	23	124	25	26	27	28	29	30	31	32	33	34	35	36	37	38	39	40	41	42	43

J.

,

90	13.8	40.8	12	28.8	33.6	20.4	3,738.60
118.03	17.54	52.458	16.07	41.4	45.01	28.8	4,919.07
123.26	18.7	55.664	16.55	40.72	46.33	28.66	5,123.92
225	34.5	102	30	72	84	51	9,346.50
466.29	70.74	210.12	62.62	154.12	175.34	108.46	19,389.49 9,346.50 5,123.92
150	23	68	20	48	56	34	6231
113	14	37	20	28	20	15	3,797
15	61	2	0	ъ	24	7	916
12	4	4	0	0	5	3	823
10	3	25	0	15	7	6	695
150	23	68	20	48	56	34	6,231
Balod	Arjunda	Kawardha	SahaspurLohara	Surajpur	Sitapur	Kunkuri	
Balod	Balod	Kabridham	Kabridham	Surajpur	Surguja	Jashpur	Grand Total
44	45	46	47	48	49	50	Ð

T

Minutes of the 44 CSMC/28.06.2019

44 V

Annexure V-A: Salient details of 17 AHP projects proposed by State Govt. of Gujarat

	1st installment (40%) of Central Assistance	172.80	302.40	259.20	374.40	748.80	198.00	201.60	902.40	50.40	67.20	67.20
	insta (40 Ce Assi											
(Rs. in lakh)	ULB Share	574.91	720.64	1126.05	902.47	3189.22	470.90	96.18	1432.95	222.39	152.60	176.57
(Rs. ii	Beni. Shate	1584.00	2772.00	2376.00	3432.00	3744.00	1815.00	1848.00	8272.00	462.00	616.00	616.00
	GOG Share	432.00	756.00	648.00	936.00	1872.00	495.00	504.00	2256.00	126.00	168.00	168.00
	GOI Share	432.00	756.00	648.00	936.00	1872.00	495.00	504.00	2256.00	126.00	168.00	168.00
	Project Cost	3022.91	5004.64	4798.05	6206.47	10677.22	3275.90	2952.18	14216.95	936.39	1104.60	1128.57
	No of Houses	288	504	432	624	1248	330	336	1504	84	112	112
	Imp. Agency	GUDA	GUDA	RMC	RMC	RMC	SMC	SMC	SMC	VUDA	VUDA	VUDA
	Name of City	Gandhinagar	Gandhinagar	Rajkot	Rajkot	Rajkot	Surat	Surat	Surat	Vadodara	Vadodara	Vadodara
	Sr.No	7	0	3	4	.C	Q	2	8	6	10	11

4,234.80	11,775.82	35,699.00	10,587.00	10,587.00	68,648.82	7058		Total	
268.80	728.62	2464.00	672.00	672.00	4536.62	448	VUDA	Vadodara	17
201.60	705.18	1848.00	504.00	504.00	3561.18	336	VUDA	Vadodara	16
134.40	444.25	1232.00	336.00	336.00	2348.25	224	VUDA	Vadodara	15
117.60	281.18	1078.00	294.00	294.00	1947.18	196	VUDA	Vadodara	14
100.80	273.49	924.00	252.00	252.00	1701.49	168	VUDA	Vadodara	13
67.20	278.22	616.00	168.00	168.00	1230.22	112	VUDA	Vadodara	12

hurd

. **.** .

Annexure V-B: Salient details of 58 BLC (New) projects proposed by State Govt. of Gujarat

(Rs. in lakh)

Sr. No.	Name of City	Gen	sc	ST	OBC	No of houses	Project Cost	Central Share	State Share	Beni. Share	1st installment (40%) of Central Assistance
1	Idar	12	10	1	47	70	304.04	105.00	144.24	54.80	42.00
0	Vadali	33	75	∞	194	310	1346.24	465.00	638.76	242.48	186.00
3	Khedbrahma	8	8	26	58	100	434.76	150.00	206.05	78.71	60.00
4	Talod	4	13	0	141	160	698.18	240.00	329.68	128.50	96.00
S	Modasa	18	3	2	87	110	478.91	165.00	226.66	87.25	66.00
9	Bayad	8	18	6	95	130	565.08	195.00	267.87	102.21	78.00
7	Mahemdavad	27	11	1	51	90	401.59	135.00	185.45	81.14	54.00
8	Bhabhar	30	8	1	81	120	525.00	180.00	247.26	97.74	72.00
6	Tharad	25	108	29	288	450	1966.42	675.00	927.23	364.19	270.00
10	Dhanera	34	45	4	77	160	699.47	240.00	329.68	129.79	96.00
11	Mahuva	-	8	32	29	70	302.91	105.00	144.24	53.67	42.00
12	Chotila	9	11	0	51	70	302.63	105.00	144.24	53.39	42.00
13	Thangadh	2	26	0	110	140	604.26	210.00	288.47	105.79	84.00
	Halvad	12	15	0	73	100	433.58	150.00	206.05	77.53	60.00
15	Keshod	18	11	11	85	125	542.04	187.50	257.56	96.98	75.00
16	Ahmedabad -	25	8	∞	40	81	360.28	121.50	166.90	71.88	48.60
17	Dhandhuka	8	10	0	94	114	449.83	171.00	234.90	43.93	68.40
18	Boriyavi	43	32	13	56	144	573.39	216.00	296.71	60.68	86.40
19	Rajula	43	7	0	98	150	587.50	225.00	309.08	53.42	90.00
20	Gandhinagar	2	0	1	60	63	233.64	94.50	129.81	9.33	37.80
21	Balasinor	11	14	9	66	97	390.16	145.50	199.87	44.79	58.20

14.40	78.00	463.20	78.00	119.40	32.40	24.60	60.00	30.60	34.20	33.60	29.40	93.00	48.60	113.40	27.60	69.00	39.60	121.20	31.80	39.60	121.20	22.20	23.40	30.60	60.00	51.00	39.60	63.00
8.48	50.28	242.45	59.78	84.39	16.48	12.51	30.54	15.57	41.51	40.78	48.30	47.24	29.25	56.25	53.31	103.15	68.59	216.16	51.87	45.78	130.96	31.23	33.58	42.88	80.06	72.51	19.47	44.08
49.45	267.87	1590.71	267.87	410.04	111.27	84.48	206.05	105.09	117.45	115.39	100.96	319.38	166.90	389.43	94.78	236.96	135.99	416.22	109.21	135.99	416.22	76.24	80.36	105.09	206.05	175.14	135.99	216.35
36.00	195.00	1158.00	195.00	298.50	81.00	61.50	150.00	76.50	85.50	84.00	73.50	232.50	121.50	283.50	69.00	172.50	99.00	303.00	79.50	99.00	303.00	55.50	58.50	76.50	150.00	127.50	99.00	157.50
93.93	513.15	2991.16	522.65	792.93	208.75	158.49	386.59	197.16	244.46	240.17	222.76	599.12	317.65	729.18	217.09	512.61	303.58	935.38	240.58	280.77	850.18	162.97	172.44	224.47	436.11	375.15	254.46	417.93
24	130	772	130	199	54	41	100	51	57	56	49	155	81	189	46	115	66	202	53	66	202	37	39	51	100	85	66	105
10	88	223	78	180	28	31	47	6	11	8	12	138	70	159	44	60	32	176	31	43	151	30	31	45	93	61	34	16
3	7	435	15	0	0	0	3	1	3	7	16	0	7	0	0	0	0	0	0	6	Ś		e e	0	0	0	13	83
ß	32	104	14	14	4	3	19	1	3	0	0	14	6	29	0	38	24	17	6	6	38	6	4	5	3	6	-	ъ
6	3	10	23	5	22	7	31	43	40	44	19	3	7		2	17	10	6	19	11	×	4	1	1	4	15	18	3
Gandhinagar	Radhanpur	Jhalod	Kalol	Kutiyana	Kaalol	Dabhoi	Karjan	Savli	Surat	Surat	Songadh	Botad	Gadhada	Gariadhar	Una	Dhrol	Kalavad	Rajkot	lamnagar	Khambhaliya	Wankaner	Jasdan	Upleta	Mangrol	Jetpur	Junagadh	ChotaUdepur	Navsari
22	23	24	25	26	27	28	29	30	31	32	33	34	35	36	37	38	39	40	41	42	43	44	45	46	47	48	49	50

3,999.60	3,986.57	13,735.35	9,999.00	27,720.92	6,666	3,977	907	903	879	Total	
30.00	17.00	103.03	75.00	195.03	50	29	0	6	12	Anand	58
18.00	8.56	61.82	45.00	115.38	30	5	0	6	23	Kathlal	57
39.60		135.99	99.00	257.43	66	17	0	11	36	Anand	56
24.00	16.67	82.42	60.00	159.09	40	3	20	4	13	Vijalpor	55
54.00	31.78	185.45	135.00	352.23	90	27	55	7	1	Gandevi	54
50.40		173.08	126.00	325.80	84	3	60	5	16	Santrampur	53
52.80	28.30	181.32	132.00	341.62	88	62	12	7	7	Lunavada	52
25.80	19.46	88.60	64.50	172.56	43	14	-	13	15	Ankleshwar	51

and

ŝ	
5	r
zk	í
12	I
5	ł

Annexure VI:Salient details of 38 BLC (New) projects proposed by State Govt. of Jharkhand

1st Instalment (40 % of Central Assistance)	211.80	120.00	297.00	24.00	42.60	126.60	117.60	100.80	23.40	77.40	343.80	1096.80	610.80	166.20	135.00	819.00	402.00	373.80	752.40	358.80	198.00
Total Project Cost	1278.21	724.20	1792.40	144.84	257.09	764.03	709.72	608.33	141.22	467.11	2074.83	6619.19	3686.18	1003.02	814.73	4942.67	2426.07	2255.88	4540.73	2165.36	1194.93
Beneficiaries Contribution @ Rs. 1.371 lakh	483.96	274.20	678.65	54.84	97.34	289.28	268.72	230.33	53.47	176.86	785.58	2506.19	1395.68	379.77	308.48	1871.42	918.57	854.13	1719.23	819.86	452.43
State Share @ Rs. 0.75 lakh	264.75	150.00	371.25	30.00	53.25	158.25	147.00	126.00	29.25	96.75	429.75	1371.00	763.50	207.75	168.75	1023.75	502.50	467.25	940.50	448.50	247.50
Central Assistance @ Rs.1.5 lakh	529.50	300.00	742.50	60.00	106.50	316.50	294.00	252.00	58.50	193.50	859.50	2742.00	1527.00	415.50	337.50	2047.50	1005.00	934.50	1881.00	897.00	495.00
Total	353	200	495	40	71	211	196	168	39	129	573	1828	1018	277	225	1365	670	623	1254	598	330
OBC	171	159	468	12	28	91	87	125	29	74	285	1243	782	177	142	860	592	271	804	393	206
ST	91	13	<u>6</u> 1	7	29	11	44	0	0	0	95	60	7	0	6	47	5	231	44	0	5
SC	54	19	21	17	10	47	22	25	10	35	73	243	100	89	53	322	12	80	282	193	66
Gen	37	6	4	4	4	62	43	18	0	20	120	282	134	11	21	136	61	41	124	12	20
No. of Beneficiary	353	200	495	40	71	211	196	168	39	129	573	1828	1018	277	225	1365	670	623	1254	598	330
ULB	Adityapur	Basukinath	Barharwa	Bundu	Chaibasa	Chakradharpur	Chakulia	Chas	Chatra	Chirkunda	Deoghar	Dhanbad	Domchanch	Dumka	Garhwa	Giridih	Godda	Gumla	Hazaribagh	Hussainabad	amtara
SI. No.	1	2	3	4	5	6	2	8	6	10	11	12	13	14	15	16	17	18	19	20	21

A

22	Jhumri Tilaiya	1378	139	282	41	916	1378	2067.00	1033.50	1889.24	4989.74	826.80
23	Jugsalai	12	8	1	0	3	12	18.00	00.6	16.45	43.45	7.20
24	Khunti	329	23	38	81	187	329	493.50	246.75	451.06	1191.31	197.40
25	Kodarma	189	36	52	3	98	189	283.50	141.75	259.12	684.37	113.40
26	Latehar	185	19	53	21	92	185	277.50	138.75	253.64	669.89	111.00
27	Lohardaga	619	83	31	78	427	619	928.50	464.25	848.65	2241.40	371.40
28	Majhiaon	780	145	149	17	469	780	1170.00	585.00	1069.38	2824.38	468.00
29	Mango	74	14	12	5	43	74	111.00	55.50	101.45	267.95	44.40
30	Medininagar	325	39	72	1	213	325	487.50	243.75	445.58	1176.83	195.00
31	Mihijam	45	6	8	11	17	45	67.50	33.75	61.70	162.95	27.00
32	Phusro	49	6 4	17	4	27	49	73.50	36.75	67.18	177.43	29.40
33	Rajmahal	20	6	5	0	6	20	30.00	15.00	27.42	72.42	12.00
34	Ramgarh	2381	177	291	791	1122	2381	3571.50	1785.75	3264.35	8621.60	1428.60
35	Ranchi	442	40	20	157	225	442	663.00	331.50	605.98	1600.48	265.20
36	Sahibganj	940	32	167	48	693	940	1410.00	705.00	1288.74	3403.74	564.00
37	Saraikela	111	31	5	31	44	111	166.50	83.25	152.18	401.93	66.60
38	Simdega	791	110	131	246	304	791	1186.50	593.25	1084.46	2864.21	474.60
	Total	19,333	2,078	3,140	2,230	11,885	19,333	28,999.50	14,499.75	26,505.54	70,004.79	11,599.80

A we want

.

Annexure VII-A Salient details of 9 BLC (New Construction) projects proposed by State Govt. of Meghalaya

s.	Name of City	No of	Bei	neficiar	Beneficiaries Details	6	Total	Central	State	Beneficiary	1st Installment of
ō	/ Town	Benefici aries	General	sc	ST	OBC	Project Cost	Assistance	Share	Shafe	Central Assistance (40%)
	Nongpoh	584	0	0	584	0	2423.60	876.00	0	1547.60	350.40
CI	Nongstoin	765	0	0	765	0	3351.45	1147.50	0	2203.95	459.00
3	Tura	50	0	0	50	0	193.50	75.00	0	118.50	30.00
4	Resubelpara	98	0	0	98	0	379.26	147.00	0	232.26	58.80
5	Baghmera	160	7	7	156	0	619.20	240.00	0	379.20	96.00
6	Jowai	92	0	0	92	0	388.00	138.00	0	250.00	55.20
7	Shillong	29	0	0	29	0	120.35	43.50	0	76.85	17.40
30	Williamnagar	44	0	0	44	0	170.28	66.00	0	104.28	26.40
6	Mairang	247	0	0	247	0	1030.63	370.50	0	660.13	148.20
	Total	2,069	2	7	2065	0	8,676.27	3,103.50	0.00	5,572.77	1,241.40



·· .,

Annexure VII -B : Salient details of 6 BLC (Enhancement) projects proposed by State Govt. of Meghalaya

(Rs. in lakh)	1st Installment	of Central Assistance	16.80	70.80	13.20	21.00	12.60	77.40
	Beneficiary	Share	4.98	48.48	6.55	9.61	6.86	63.45
	State	Share	0	0	0	0	0	0
	Central	Assistance	42.00	177.00	33.00	52.50	31.50	193.50
	Total	Project Cost	46.98	225.48	39.55	62.11	38.36	256.95
		OBC	0	0	0	0	0	0
	Beneficiaries Details	ST	28	118	22	35	20	129
	neficiari	sC	0	0	0	0		0
	Be	General	0	0	0	0	0	0
		Beneficiaries	28	118	22	35	21	129
	S. Name of	Uity / Lown	Nongpoh	Nongstoin	Resubelpara	Jowai	Shillong	Mairang
	ń -	N0.		01	3	4	5	6

T

211.80

139.93

0.00

529.50

669.43

0

352

0

353

Total

Annexure VIII-A: Salient details of 8 BLC (New Construction) projects proposed by State Govt. of Nagaland

(Rs. in lakh)

ſ			ſ		- -				01110	Dancfairm	1at Lantallanant of
ν. So.	Name of City / Town	No. of Beneficiaries	Be	Beneficia	aries Details	S	1 otal Project	Lentral Assistance	Share	Denenciary Share	Let instantion of Central
			General	sc	ST	OBC	Cost				Assistance (40%)
	Tuli	577	0	0	577	0	2296.46	865.50	0.00	1430.96	346.20
61	Changtoniya	470	0	0	470	0	1880.00	705.00	0.00	1175.00	282.00
3	East Dimapur	289	49	0	240	0	1118.43	433.50	0.00	684.93	173.4
4	Mangkolemba	145	0	0	145	0	578.55	217.50	0.00	361.05	87.00
ŝ	Noklak	408	0	0	408	0	1766.64	612.00	0.00	1154.64	244.80
9	Pungro	303	0	0	303	0	1357.44	454.50	0.00	902.94	181.80
2	Tseminyu	294	0	0	294	0	1176.00	441.00	0.00	735.00	176.40
æ	Naginimora	281	0	0	281	0	1124.00	421.50	0.00	702.50	168.60
	Total	2,767	49	0	2718	0	11297.52	4,150.50	0.00	7,147.02	1,660.20
				_	-						

And the second

Annexure VIII-B:Salient details of 7 BLC (Enhancement) projects proposed by State Govt. of Nagaland

		- 1							
(1/1/1/1/1/1/1/1/1/1/1/1/1/1/1/1/1/1/1/	of Central Assistance (40%)	20.40	4.20	5.40	1.20	57.00	5.40	36.00	129.60
Beneficiary	Share	41.087	8.392	11.292	2.672	152.392	6.970	55.595	278.400
State	Share	0.00	0.0	0.00	0.00	0.00	0.00	0.00	0.00
Central	Assistance	51.00	10.50	13.50	3.00	142.50	13.50	90.00	324.00
Total	Project Cost	92.087	18.892	24.792	5.672	294.892	20.470	145.595	602.400
ils	OBC	0	0	0	0	0	0	0	0
Beneficiaries Details	ST	34	9	6	0	95	6	60	215
neficiar	sc	0	0	0	0	0	0	0	0
Be	General (including OBC)	0	1	0	0	0	0	0	1
No. of	Beneficiaries	34	2	6	5	95	6	60	216
Name of	City / Town	Changtoniya	East Dimapur	Mangkolemba	Pungro	Tseminyu	Tuli	Naginimora	Total
s.	No.	1	0	ŝ	4	2	9	2	



(Rs. in Lakh)

Annexure IX-A: Salient Features of 17 AHP projects submitted by the State of Tamil Nadu

SI. No	Sl. No Name of the City	Name of the Scheme	No of un lits	No of un Project cos its t	GoI Grant S hare	GoTN Share	GoTN Share Beneficiary Shar of Central Assis of Central Assis tance (40%	1st Instalment of Central Assis tance (40%
	Chennai	MoongilEriPh II	48	456.00	72.00	336.00	48.00	28.80
	2 Chennai	Chandrayogisamathi Street Ph II	80	756.00	120.00	560.00	76.00	48.00
6,	3Chennai	Shenoy Nagar Swimming Pool Ph I I	56	529.20	84.00	392.00	53.20	33.60
	4 Chennai	PallakumaniyamPh II	48	458.40	72.00	336.00	50.40	28.80
	5 Chennai	NattanthottamPh II	20	191.00	30.00	140.00	21.00	12.00
	6Chennai	VisalakshiAmmal Estate Ph II	32	304.00	48.00	224.00	32.00	19.20
	7 Panruti	KeelakuppamPh II	48	436.80	72.00	336.00	28.80	28.80
	8 Chennai	PerumbakkamPh II	480	5232.00	720.00	3360.00	1152.00	288.00
	9 Kancheepuram	Keerapakkam	1760	15787.20	2640.00	12320.00	827.20	1056.00
	10 ^P eriyanaikkanpalaya in	PeriyanaikkanpalayamPh I	520	4784.00	780.00	3640.00	364.00	312.00
Ţ	l Periyanaikkanpalaya m	PeriyanaikkanpalayamPh II	2440	21813.60	3660.00	17080.00	1073.60	1464.00
	12Pudukkottai	Alangudi	288	2649.60	432.00	2016.00	201.60	172.80
1,1	13 Pudukkottai	Keeranur	368	3367.20	552.00	2576.00	239.20	220.80
				2				

Minutes of the 44 CSMC/28.06.2019

-42

14 Pudukkottai	Bose Nagar	384	3513.60	576.00	2688.00	249.60	230.40
15Madurai	Utchapatti - Thoppur	672	6048.00	1008.00	4704.00	336.00	403.20
16 Thoothukudi	AyanadaippuPh II	100	925.00	150.00	700.00	75.00	60.00
17 Tirunelveli	Jeba Garden	360	3276.00	540.00	2520.00	216.00	216.00
	Total	7,704	Total 7,704 70,527.60	11,556.00	53,928.00	5,043.60	4,622.40

-est

Annexure IX – B: Salient Features of 68 BLC (New) projects submitted by the State of Tamil Nadu

(Rs. in lakhs)

				Benefici	Beneficiary Details	s.			Project Cost	Cost	
SI. No	District	Name of the City	No of units	General (including OBC)	sc	ST	Project cost	GoI Grant Share	GoTN Share	Beneficiary Share	1st Installment of Central Assistance
	Chennai	Chennai	100	10	90	0	300.00	150.00	60.00	90.00	60.00
ы	Chennai	Chennai	100	0	100	0	300.00	150.00	60.00	90.00	60.00
3	Chennai	Chennai	125	36	84	5	375.00	187.50	75.00	112.50	75.00
4	Thiruvallur	Arakkonam	120	10	110	0	360.00	180.00	72.00	108.00	72.00
5	Thiruvallur	Avadi	330	330	0	0	00.06	495.00	198.00	297.00	198.00
૭	1 hiruvallur	Thiruverkadu	100	50	50	0	300.00	150.00	00'09	00'06	60.00
r	Thiruvallur.	Chennai CMA	130	02	60	0	390.00	195.00	78.00	117.00	78.00
æ	Thiruvallur.	Chennai CMA	110	50	09	0	330.00	165.00	66.00	99.00	66.00
6	'l'hiruvallur	Chennai CMA	150	150	0	0	450.00	225.00	90.00	135.00	90.00
10	Thiruvallur -	Chennai CMA	320	93	227	0	960.00	480.00	192.00	288.00	192.00
11	Thiruvallur	Chennai CMA	340	120	220	0	1020.00	510.00	204.00	306.00	204.00
					•						

Minutes of the 44 CSMC/28.06.2019

		1	F	1	1		1			1		1		1
103.20	120.00	45.00	60.09	195.00	150.00	84.00	120.00	90.00	90.00	150.00	180.00	276.00	60.00	
154.80	180.00	67.50	90.00	292.50	225.00	126.00	180.00	135.00	135.00	225.00	270.00	414.00	90.00	
103.20	120.00	45.00	60.00	195.00	150.00	84.00	120.00	90.00	90.00	150.00	180.00	276.00	60.00	
258.00	300.00	112.50	150.00	487.50	375.00	210.00	300.00	225.00	225.00	375.00	450.00	690.00	150.00	
516.00	600.00	225.00	300.00	975.00	750.00	420.00	600.00	450.00	450.00	750.00	900.006	1380.00	300.00	
0	0	0	0	0	0	0	0	0	0	0	80	0	0	
128	55	7	0	63	0	9	162	54	13	48	40	40	35	-
44	145	68	100	262	250	134	38	96	137	202	180	420	65	
172	200	75	100	325	250	140	200	150	150	250	300	460	100	
Chennai CMA	Chennai CMA	Jayamkondam	Kumbakonam	Pattukottai	Rameshwaram	Ramanathapuram	Paramakudi	Kodaikanal	Dindigul	Mettupalayam	Coimbatore	Coimbatore	Anaimalai TP	
1 hiruvallur	Kancheepuram.	Ariyalur	Thanjavur	Thanjavur	Ramanathapuram	Ramanathapuram	Ramanathapuram	Dindigul	Dindigul	Coimbatore	Coimbatore	Coimbatore	Coimbatore	
12	13	14	15	16	17	18	19	20	21	22	23	24	25	

her

00 0 0000 15000 6000 90.00 21 0 300.00 1500 6000 90.00 0 25 75.00 37.50 15.00 20.00 90.00 0 0 30.00 15.00 6.00 9.00 1 0 30.00 15.00 6.00 9.00 1 0 30.00 15.00 6.00 9.00 5 0 75.00 37.50 18.00 22.50 3 0 75.00 37.50 15.00 22.50 5 0 75.00 37.50 18.00 22.50 15 0 75.00 37.50 18.00 22.50 15 0 75.00 30.00 15.00 22.50 15 0 150.00 15.00 22.50 18.00 18 0 0 $0.$	Palladam 80	80		2 2	1	29 5.6	0 0	240.00 600 00	120.00	48.00	72.00 180.00	48.00
21 0 300.00 150.00 60.00 90.00 0 25 75.00 37.50 15.00 22.50 1 0 30.00 15.00 6.00 90.00 1 0 30.00 15.00 6.00 9.00 1 0 30.00 15.00 6.00 9.00 5 0 30.00 15.00 6.00 9.00 5 0 75.00 37.50 15.00 22.50 5 0 75.00 37.50 15.00 22.50 6 0 37.50 15.00 22.50 1 7 15 0 75.00 30.00 45.00 1 15 0 90.00 30.00 18.00 27.00 1 16 15 15.00 246.00 369.00 1 1 18 18 195.00 18.00 18.00 1 1 18	Tiruppur Z00 1	200			144	56	0	600.00	300.00	120.00	180.00	120.00
0 25 75.00 37.50 15.00 22.50 0 0 30.00 15.00 6.00 9.00 1 0 30.00 15.00 6.00 9.00 1 0 30.00 15.00 6.00 9.00 2 5 0 60.00 30.00 12.00 18.00 2 3 0 75.00 37.50 15.00 22.50 2 0 75.00 37.50 15.00 22.50 0 5 0 150.00 30.00 45.00 0 15 0 90.00 37.50 15.00 0 15 0 75.00 37.50 18.00 0 15 0 90.00 45.00 22.50 0 15 0 150.00 18.00 27.00 0 15 0 90.00 15.00 18.00 0 18 0 18.00 27.00 115 0 90.00 195.00 18.00 115 0 90.00 195.00 18.00 115 0 195.00 195.00 117.00 117.00 195.00 190.00 190.00 117.00 190.00 190.00 190.00 117.00 190.00 190.00 190.00 117.00 190.00 190.00 190.00 117.00 190.00 190.00 190.00 117.00 190.00 190.00 </td <td>Tiruppur Madathukulam TP 100</td> <td></td> <td>100</td> <td></td> <td>79</td> <td>21</td> <td>0</td> <td>300.00</td> <td>150.00</td> <td>60.00</td> <td>90.00</td> <td>60.00</td>	Tiruppur Madathukulam TP 100		100		79	21	0	300.00	150.00	60.00	90.00	60.00
0 0 30.00 15.00 6.00 9.00 1 0 30.00 15.00 6.00 9.00 5 0 60.00 30.00 15.00 9.00 3 5 0 60.00 30.00 12.00 18.00 3 3 0 75.00 37.50 15.00 22.50 1 5 0 75.00 37.50 15.00 22.50 1 1 5 0 75.00 37.50 15.00 22.50 1 <	Nilgiris Nelliyalam 25		25		0	0	25	75.00	37.50	15.00	22.50	15.00
1 0 30.00 15.00 6.00 9.00 9.00 5 0 60.00 30.00 12.00 18.00 18.00 3 0 75.00 37.50 15.00 22.50 18.00 5 0 75.00 37.50 15.00 22.50 15.00 25 0 75.00 37.50 15.00 22.50 15.00 25 0 75.00 37.50 15.00 22.50 16 15 0 75.00 37.50 15.00 22.50 17.00 15 0 90.00 75.00 30.00 18.00 27.00 185 25 1230.00 615.00 246.00 369.00 450.00 46.00 450.00 </td <td>Erode Athani TP 10</td> <td></td> <td>10</td> <td></td> <td>10</td> <td>0</td> <td>0</td> <td>30.00</td> <td>15.00</td> <td>6.00</td> <td>9.00</td> <td>6.00</td>	Erode Athani TP 10		10		10	0	0	30.00	15.00	6.00	9.00	6.00
5 0 60.00 30.00 12.00 18.00 3 0 75.00 37.50 15.00 22.50 5 0 75.00 37.50 15.00 22.50 5 0 75.00 37.50 15.00 22.50 7 25 0 75.00 37.00 45.00 15 0 90.00 75.00 30.00 45.00 15 0 90.00 30.00 18.00 27.00 16 0 90.00 30.00 18.00 27.00 18 0 90.00 30.00 18.00 27.00 18 0 90.00 30.00 18.00 27.00 185 25 1230.00 30.00 369.00 369.00 48 5 390.00 195.00 78.00 117.00 45 5 360.00 195.00 78.00 108.00	Erode Elathur TP 10		10		6	-	0	30.00	15.00	6.00	9.00	6.00
3 0 75.00 37.50 15.00 22.50 5 0 75.00 37.50 15.00 22.50 25 0 150.00 75.00 30.00 45.00 15 0 90.00 75.00 30.00 45.00 15 0 90.00 30.00 18.00 27.00 10 0 60.00 30.00 18.00 369.00 185 25 1230.00 615.00 78.00 18.00 48 5 390.00 195.00 78.00 117.00 45 5 360.00 180.00 72.00 108.00	Erode Kembanacikanpalaya 20 m TP	anaeikanpalaya	20		15	5	0	60.00	30.00	12.00	18.00	12.00
5 0 75.00 37.50 15.00 22.50 25 0 150.00 75.00 30.00 45.00 15 0 90.00 45.00 18.00 27.00 10 0 60.00 30.00 18.00 27.00 185 25 1230.00 615.00 369.00 369.00 48 5 390.00 195.00 78.00 117.00 45 5 360.00 180.00 72.00 108.00	Erode Kuhalur TP 25		25		22	3	0	75.00	37.50	15.00	22.50	15.00
25 0 15000 7500 3000 4500 15 0 90.00 45.00 18.00 27.00 10 0 60.00 30.00 12.00 18.00 185 25 1230.00 615.00 246.00 369.00 48 5 390.00 195.00 78.00 117.00 45 5 360.00 180.00 78.00 108.00	Erode Lakkampatti TP 25		25		20	5	0	75.00	37.50	15.00	22.50	15.00
15 0 90.00 45.00 18.00 27.00 10 0 60.00 30.00 12.00 18.00 185 25 1230.00 615.00 246.00 369.00 48 5 390.00 195.00 78.00 117.00 45 5 360.00 180.00 72.00 108.00	Erode Sivagiri TP 50		50		25	25	0	150.00	75.00	30.00	45.00	30.00
10 0 60.00 30.00 12.00 18.00 185 25 1230.00 615.00 246.00 369.00 48 5 390.00 195.00 78.00 117.00 45 5 360.00 180.00 72.00 108.00	Erode Vadugapatti TP 30		30		15	15	0	90.00	45.00	18.00	27.00	18.00
185 25 1230.00 615.00 246.00 369.00 48 5 390.00 195.00 78.00 117.00 45 5 360.00 180.00 72.00 108.00	Erode Pallapalayam TP 20		20		10	10	0	60.00	30.00	12.00	18.00	12.00
48 5 390.00 195.00 78.00 117.00 45 5 360.00 180.00 72.00 108.00	Tiruppur 410		410		200	185	25	1230.00	615.00	246.00	369.00	246.00
45 5 360.00 180.00 72.00 108.00	Tiruppur 130		130		77	48	5	390.00	195.00	78.00	117.00	78.00
	Tiruppur 120		120		70	45	2	360.00	180.00	72.00	108.00	72.00

Minutes of the 44 CSMC/28.06.2019

al

ï

		1	1	T		T		1	· · · · · ·	T	1	1	·····	1	1	T	7
66.00	60.00	72.00	24.00	51.00	10.80	6.00	37.80	61.80	15.00	12.00	15.00	7.20	225.00	240.00	240.00	240.00	
99.00	90.00	108.00	36.00	76.50	16.20	9.00	56.70	92.70	22.50	18.00	22.50	10.80	337.50	360.00	360.00	360.00	
66.00	60.00	72.00	24.00	51.00	10.80	6.00	37.80	61.80	15.00	12.00	15.00	7.20	225.00	240.00	240.00	240.00	
165.00	150.00	180.00	60.00	127.50	27.00	15.00	94.50	154.50	37.50	30.00	37.50	18.00	562.50	600.00	600.00	600.00	
330.00	300.00	360.00	120.00	255.00	54.00	30.00	189.00	309.00	75.00	60.00	75.00	36.00	1125.00	1200.00	1200.00	1200.00	
0	0	0	0	5	0	0		0	0	0	0	0	0	0	0	0	2
60	50	60	20	34	8	Ŋ	20	24	5	7	ø	4	150	150	80	150	
50	50	60	20	46	10	ъ	43	79	20	13	17	œ	225	250	320	250	
110	100	120	40	85	18	10	63	103	25	20	25	12	375	400	400	400	
Erode	Erode	Erode	Punjai Piliyampatti	Sathyamangalam	Modakurichi TP	Karumandichellipalya m	Krishnarayapuram TP	Karur	Aravakurichi TP	Marudhur TP	Puliyur TP	Punjai Pugalur TP	Salem	Salem	Attur	Dharmapuri	J6 2019
Erode	Erode	Erode	Erode	Erode	Erode	Erode	Karur	Karur	Karur	Karur	Karur	Karur	Salem	Salem	Salem	Dharmapuri	Minutes of the 44 CSMC/28 06 2019
41	42	43	44	45	46	47	48	49	50	51	52	53	54	55	56	57	Minute

ed.

6,210.00	6,	7,904.70	5,269.80	15,525.00	26,349.00	203	3,570	6,577	10,350		Total	
376.20	3	564.30	376.20	940.50	1881.00	16	304	307	627	Sankarankoil	Tirunelveli	68
90.00		135.00	90.00	225.00	450.00	17	40	93	150	Shenkottai	Tirunelveli	67
126.00	1	189.00	126.00	315.00	630.00	5	80	125	210	Kadayanallur	Tirunelveli	66
63.00		94.50	63.00	157.50	315.00	5	42	58	105	Puliyankudi	Titunelveli	65
105.00		157.50	105.00	262.50	525.00	1	83	91	175	Thiruthangal	Virudhunagar	64
78.00		117.00	78.00	195.00	390.00	0	17	113	130	Virudhunagar	Virudhunagar	63
102.00		153.00	102.00	255.00	510.00	4	23	143	170	Arupukkottai	Virudhunagar	62
60.00)	90.00	60.00	150.00	300.00	0	10	90	100	Tiruchengode	Namakkal	61
45.00	7	67.50	45.00	112.50	225.00	5	20	50	75	Rasipuram	Namakkal	60
30.00		45.00	30.00	75.00	150.00	0	10	40	50	Narasingapuram	Salem	59
120.00		180.00	120.00	300.00	600.00	0	9	194	200	Edappadi	Salem	58

IS	1st Instalment (40% of Central Share)	2740.20	138.00	165.60	49.80	378.00	4.80	42.00	13.80	433.80	187.20	46.20	174.00	208.80	78.00	909.60	113.40	183.00	777.60	153.60	112.20	489.60	216.60	72.60	111.60	39.00
Rs. in lakhs	Total	15345.12	772.80	1048.80	315.40	2394.00	30.40	266.00	87.40	2747.40	1185.60	292.60	973.52	1168.22	436.80	5089.18	634.46	1023.87	4924.80	972.80	710.60	3100.80	1371.80	459.80	706.80	247.00
	Beneficiar y Share (L)	3927.62	. 197.80	358.80	107.90	819.00	10.40	91.00	29.90	939.90	405.60	100.10	248.52	298.22	111.80	1299.18	161.96	261.37	1684.80	332.80	243.10	1060.80	469.30	157.30	241.80	84.50
	State Share (1L)	4567.00	230.00	276.00	83.00	630.00	8.00	70.00	23.00	723.00	312.00	77.00	290.00	348.00	130.00	1516.00	189.00	305.00	1296.00	256.00	187.00	816.00	361.00	121.00	186.00	65.00
	Central Share (1.5L)	6850.50	345.00	414.00	124.50	945.00	12.00	105.00	34.50	1084.50	468.00	115.50	435.00	522.00	195.00	2274.00	283.50	457.50	1944.00	384.00	280.50	1224.00	541.50	181.50	279.00	97.50
	Total	4567	230	276	83	630	8	70	23	723	312	77	290	348	130	1516	189	305	1296	256	187	816	361	121	186	65
•	OBC	1366	173	245	56	536	9	37	13	380	119	71	219	222	84	503	123	211	1025	194	108	513	217	86	105	41
	ST	23	1	0	0	0	0	0	0	0	0	0	14	10	11	293	6	0	0	0	0	0	0	0	0	0
	sc	2945	50	2	6	43	0	26	10	225	121	0	23	66	27	624	16	60	136	34	76	243	41	6	18	16
,	GEN	233	9	29	18	51	2	7	0	118	72	6	34	50	8	96	41	34	135	28	3	60	103	26	63	8
	Proposed Houses BLC-N	4567	230	276	83	630	8	70	23	723	312	77	290	348	130	1516	189	305	1296	256	187	816	361	121	186	65
	ULB Name	Agra NN	Fatehabad NP	Atrauli NPP	Beswan NP	Charra Rafatpur NP	Harduaganj NP	Iglas NP	Jalali NP	Jatari NP	Khair NPP	Vijaigarh NP	Allahabad NN	Jhusi NP	Koraon NP	Lalgopalganj NP	Mau Aima NP	Phulpur NP	Amroha NPP	Bachraon NPP	Dhanaura NPP	Gajraula NPP	Hasanpur NPP	Joya NP	Naugawan Sadat NP	Ujhari NP
	District	Agra	Agra	Aligarh	Aligarh	Aligarh	Aligarh	Aligarh	Aligarh	Aligarh	Aligarh	Aligarh	Allahabad	Allahabad	Allahabad	Allahabad	Allahabad	Allahabad	Amroha	Amroha	Amroha	Amroha	Amroha	Amroha	Amroha	Amroha
	S.No	1	01	3	4	5	9	2	8	6	1()	11	12	13	14	15	16	17	18	19	20	21	22	23	24	25

Anneuxre X-A: Salient details of 309 BLC (N) projects submitted by the State of Uttar Pradesh

2

Minutes of the 44 CSMC/28.06.2019

15.60	501.00	89.40	312.00	61.20	45.60	156.00	88.20	99.00	106.20	150.60	71.40	13.80	75.00	41.40	477.60	181.20	257.40	102.00	413.40	463.20	255.00	15.60	87.60	183.60	251.40	145.80	97.80	119.40	129.60
87.28	2803.08	500.19	1745.63	342.41	255.13	872.81	493.92	554.40	594.72	843.36	399,84	77.28	476.03	262.77	3031.38	1150.10	1633.74	647.40	2623.89	2939.98	1615.00	98.80	554.80	1162.80	1592.20	923.40	619.40	756.20	820.80
22.28	715.58	127.69	445.63	87.41	65.13	222.81	126.42	141.90	152.22	215.86	102.34	19.78	163.53	90.27	1041.38	395.10	561.24	222.40	901.39	1009.98	552.50	33.80	189.80	397.80	544.70	315.90	211.90	258.70	280.80
26.00	835.00	149.00	520.00	102.00	76.00	260.00	147.00	165.00	177.00	251.00	119.00	23.00	125.00	69.00	796.00	302.00	429.00	170.00	689,00	772.00	425.00	26.00	146.00	306.00	419.00	243,00	163.00	199.00	216.00
39.00	1252.50	223.50	780.00	153.00	114.00	390.00	220.50	247.50	265.50	376.50	178.50	34.50	187.50	103.50	1194.00	453.00	643.50	255.00	1033.50	1158.00	637.50	39.00	219.00	459.00	628.50	364.50	244.50	298.50	324.00
26	835	149	520	102	76	260	147	165	177	251	119	23	125	69	796	302	429	170	689	772	425	26	146	306	419	243	163	199	216
19	427	121	451	86	64	221	101	140	116	189	90	17	106	67	706	290	251	145	577	529	183	21	93	108	309	241	157	158	201
0	0	0	0	0	0	0	0	0	0	0		0	0	0	0	0	2	0	0		1	0	0	7	23	0	1	0	ć
3	327	8	18	9	4	25	41	20	60	52	25	9	17	5	65	2	146	14	87	195	92	0	6	92	23	1	3	19	α
4	81	20	51	10	8	14	5	5	1	10	3	0	6	0	25	10	30	11	25	47	149	ъ	44	66	64	1	7	22	4
26	835	149	520	102	76	260	147	165	177	251	119	23	125	69	796	302	429	170	689	772	425	26	146	306	419	243	163	199	216
Achalda NP	Atasu NP	Auraiya NPP	Babarpur Ajitmal NP	Bidhuna NP	Dibiyapur NP	Phaphund NP	Atrauliya NP	Azmatgarh NP	Katghar Lalganj NP	Mahul NP	Nizamabad NP	Phulpur NP	Aggarwal Mandi Tatiri NP	Aminagar Sarai NP	Baghpat NPP	Baraut NPP	Chhaprauli NP	Doghat NP	Khekada NPP	Tikri NP	Bahraich NPP	Jarwal NP	Nanpara NPP	Risiya Bazar NP	Bansdih NP	Bariya NP	Belthara Road NP	Chitbara Gaon NP	Manivar ND
Auraiva	Auraiva	Auraiya	Auraiya	Auraiva	Auraiva	Auraiya	Azamgarh	Azamgarh	Azamgarh	Azamgarh	Azamgarh	Azamgarh	Baghpat	Baphbat	Baphbat	Baphbat	Baghpat	Baghpat	Baghpat	Baghpat	Bahraich	Bahraich	Bahraich	Bahraich	Ballia	Ballia	Ballia	Ballia	Ballia
26	27	28	29	30	31	32	33	34	35	36	37	38	39	40	4	42	13	14	45	46	47	48	49	50	51	52	53	54	3

Z

	124
0	0
0	0
6	6
71	71
71	71
159	159
7	2
147	147
85	85
17	17
21	21
182	182
86	86
~	~
8	8
7	7
0	0
6	6
54	54
114	114
70	20
4	44
13	13
6	6
	-
15	15
13	13
11	11
2	2
40	40
15	1

Minutes of the 44 CSMC/28.06.2019

T

435.60	10.80	205.80	20.40	103.80	19.20	276.00	280.80	94.80	134.40	100.80	39.00	223.20	153.00	366.00	141.00	457.20	401.40	223.80	198.60	490.80	123.00	151.80	258.60	345.60	189.60	342.60	346.80	172.80	1396.20	236.40
2758.80	68.40	1303.40	129.20	657.40	121.60	1748.00	1778.40	600.40	851.20	638.40	247.00	1413.60	969.00	2318.00	893.00	2895.60	2547.73	1420.48	1260.54	3115.16	780.70	963.49	1641.36	2193.56	1203.41	2174.52	2201.18	1096.78	7818.72	1323,84
943.80	23.40	445.90	44.20	224.90	41.60	598.00	608.40	205.40	291.20	218.40	84.50	483.60	331.50	793.00	305.50	990.60	875.23	487.98	433.04	1070.16	268.20	330.99	563.86	753.56	413.41	747.02	756.18	376.78	2001.22	338.84
726.00	18.00	343.00	34.00	173.00	32.00	460.00	468.00	158.00	224.00	168.00	65.00	372.00	255.00	610.00	235.00	762.00	669.00	373.00	331.00	818.00	205.00	253.00	431.00	576.00	316.00	571.00	578.00	288.00	2327.00	394.00
1089.00	27.00	514.50	51.00	259.50	48.00	690.00	702.00	237.00	336.00	252.00	97.50	558.00	382.50	915.00	352.50	1143.00	1003.50	559.50	496.50	1227.00	307.50	379.50	646.50	864.00	474.00	856.50	867.00	432.00	3490.50	591.00
726	18	343	34	173	32	460	468	158	224	168	65	372	255	610	235	762	699	373	331	818	205	253	431	576	316	571	578	288	2327	394
374	18	177	28	111	30	339	262	113	63	67	37	224	90	205	157	603	570	204	265	693	182	155	354	327	243	225	421	257	2080	386
118	0	0	0	21	0	17	0	0	67	6	0	0	10	0	0	0	0	0	0	0	0	0	0	0	0	3	0	0	15	0
216	0	107	9	34	0	30	206	27	90	81	5	83	78	255	30	37	33	138	56	91	18	44	45	178	37	169	132	29	179	4
18	0	59	0	7	2	74	0	18	4	11	23	65	77	150	48	122	99	31	10	34	5	54	32	71	36	174	25	7	53	4
726	18	343	34	173	32	460	468	158	224	168	65	372	255	610	235	762	699	373	331	818	205	253	431	576	316	571	578	288	2327	394
Bijnor NPP	Jalabad NP	Jhalu NP	Kiratpur NPP	Mandawar NP	Nagina NPP	Najibabad NPP	Nehtaur NPP	Noorpur NPP	Sahanpur NP	Sahaspur NP	Seohara NPP	Bilsi NPP	Kunwargaon NP	Sahaswan NPP	Usawan NP	Usehat NP	Aurangabad NP	Bhawan Bahadur Naoar NP	Bugrasi NP	Bulandshahr NPP	Gulaothi NPP	Kakod NP	Khanpur NP	Khurja NPP	Naraura NPP	Pahesu NP	Shikarpur NPP	Sivana NPP	Mughalsarai NPP	Saiyad Raza NP
Bijnor	Bijnor	Bijnor	Bijnor	Bilnor	Binor	Bijnor	Bijnor	Bijnor	Bilnor	Bilnor	Bijnor	Budaun	Budaun	Budaun	Budaun	Budaun	Bulandshahr	Bulandshahr	Bulandshahr	Bulandshahr	Bulandshahr	Bulandshahr	Bulandshahr	Bulandshahr	Bulandshahr	Bulandshahr	Bulandshahr	Bulandshahr	Chandauli	Chandauli
88		90	91	92	93	94	95	96	97	98	96	100	101		\mathbf{t}	104	105	106	107	108	109	110	111	112	113	114	115	116	117	118

el

Minutes of the 44 CSMC/28.06.2019

550.80	159.60	124.80	224.40	355.80	222.00	390.60	868.80	141.60	176.40	69.60	157.80	402.00	316.80	221.40	115.20	231.60	505.20	384.00	193.20	77.40	10.20	125.40	118.80	99.60	75.60	160.80	330.00	23.40	123.00	
3084.48	893.76	698.88	1421.20	2253.40	1406.00	2473.80	5502.40	896.80	1117.20	440.80	999.40	2249.18	1772.49	1238.73	644.54	1295.79	2826.58	2148.46	1080.95	433.05	57.07	701.61	664.68	632.17	479.84	1020.62	2090.00	148.20	780.72	
789.48	228.76	178.88	486.20	770.90	481.00	846.30	1882.40	306.80	382.20	150.80	341.90	574.18	452.49	316.23	164.54	330.79	721.58	548.46	275.95	110.55	14.57	179.11	169.68	217.17	164.84	350.62	715.00	50.70	268.22	
918.00	266.00	208.00	374.00	593.00	370.00	651.00	1448.00	236.00	294.00	116.00	263.00	670.00	528.00	369.00	192.00	386.00	842.00	640.00	322.00	129.00	17.00	209.00	198.00	166.00	126.00	268.00	550.00	39.00	205.00	
1377.00	399.00	312.00	561.00	889.50	555.00	976.50	2172.00	354.00	441.00	174.00	394.50	1005.00	792.00	553.50	288.00	579.00	1263.00	960.00	483.00	193.50	25.50	313.50	297.00	249.00	189.00	402.00	825.00	58.50	307.50	
918	266	208	374	593	370	651	1448	236	294	116	263	670	528	369	192	386	842	640	322	129	17	209	198	166	126	268	550	39	205	
473	162	86	270	336	278	19	1100	184	165	103	227	253	330	194	135	121	523	458	117	58	16	158	90	94	61	139	518	35	83	
80	0	0	L	0	0	78	17	2	1	1	0	0	0	0	0	0	0	0	0	0	0	0	0	0	0	0	0	0	0	
302	67	115	87	109	73	455	110	34	88	8	34	242	123	103	49	236	142	122	137	64	0	22	38	56	47	86	7	2	117	
63	37	7	10^{-10}	148	19	66	221	16	40	4	5	175	75	72	8	29	177	60	68	4	۳	29	70	16	18	43	25	2	5	
918	266	208	374	593	370	651	1448	236	294	116	263	670	528	369	192	386	842	640	322	129	17	209	198	166	126	268	550	39	205	
Chitrakoot Dham Karwi NPP	Manikpur NP	Rajapur NP	Bariyapur NP	Deoria NPP	Gaura Barhaz NPP	Majhauliraj NP	Rudrapur NP	Aliganj NPP	Etah NPP	Jaithara NP	Marehra NPP	Bharthana NPP	Ekdil NP	Ayodhya NPP	Bhadarsa NP	Bikapur NP	Faizabad NPP	Rudauli NPP	Farrukhabad NPP	Kaimganj NPP	Kamalganj NP	Kampil NP	Mohammadabad NP	Dadri NPP	Jewar NP	Rabupura NP	Gonda NPP	Nawabganj NPP	Garh Mukteshwar NPP	Minutes of the 44 CSMC/28.06.2019
Chitrakoot	Chitrakoot	Chitrakoot	Deoria	Deoria	Deoria	Deoria	Deoria	Etah	Etah	Etah	Etah	Etawah	Etawah	Faizabad	Faizabad	Faizabad	Faizabad	Faizabad	Farrukhabad	Farrukhabad	Farrukhabad	Farrukhabad	Farrukhabad	GB Nagar	GB Nagar	GB Nagar	Gonda	Gonda	Hapur	ites of the 44 C
119	120	121	122	123	124	125	126	127	128	129	130	131	132	133	134	135	136	137	138	139	140	141	142	143	144	145	146	147	148	Minu

كح

121.80	49.80	111.60	21.60	133.80	113.40	90.60	115.20	33.00	45.00	420.60	285.00	73.80	133.80	247.20	1338.00	182.40	221.40	1358.40	37.80	77.40	432.00	191.40	67.80	734.40	154.20	1179.00	209.40	120.00	39.60	85.20	127.20
773.10	316.10	624.39	120,85	748.60	634.46	573.80	729.60	209.00	285.00	2669.59	1808.92	468,41	849.24	1569.00	8492.44	1157.71	1239.84	7607.04	211.68	433.44	2742.03	1214.87	430.35	4661.46	978.75	7483.47	1171.59	671.40	221.56	476.69	711.68
265.60	108.60	159.39	30.85	191.10	161.96	196.30	249.60	71.50	97.50	917.09	621.42	160.91	291.74	539.00	2917.44	397.71	317.34	1947.04	54.18	110.94	942.03	417.37	147.85	1601.46	336.25	2570.97	299.09	171.40	56.56	121.69	181.68
203.00	83.00	186.00	36.00	223.00	189.00	151.00	192.00	55.00	75.00	701.00	475.00	123.00	223.00	412.00	2230.00	304.00	369.00	2264.00	63.00	129.00	720.00	319.00	113.00	1224.00	257.00	1965.00	349,00	200.00	66.00	142.00	212.00
304.50	124.50	279.00	54.00	334.50	283.50	226.50	288.00	82.50	112.50	1051.50	712.50	184.50	334.50	618.00	3345.00	456.00	553.50	3396.00	94.50	193.50	1080.00	478.50	169.50	1836.00	385.50	2947.50	523.50	300.00	99.00	213.00	318.00
203	83	186	36	223	189	151	192	55	75	701	475	123	223	412	2230	304	369	2264	63	129	720	319	113	1224	257	1965	349	200	99	142	212
88	35	109	17	122	122	133	102	40	59	383	244	41	86	187	805	141	236	1882	54	98	585	155	43	580	178	1053	177	124	46	67	49
0	0	0	2	0		0	0	1	0	0	0	6	5	0	234	1	0	2	0	0	5	0	6	0	0	0	0	0	0	0	0
104	47	3	6	11	7	13	70	11	14	190	216	61	91	111	844	151	112	308	4	31	98	119	52	582	73	761	20	51	18	40	129
11	1	74	ø	90	64	ъ	20	3	2	128	15	12	41	114	347	11	21	72	5	0	32	45	6	62	9	151	152	25	7	5	34
203	83	186	36	223	189	151	192	55	75	701	475	123	223	412	2230	304	369	2264	63	129	720	319	113	1224	257	1965	349	200	66	142	212
Hapur NPP	Pilkhuwa NPP	Gopatnau NP	Hardoi NPP	Sandi NPP	Shahabad NPP	Hasavan NP	Hathras NPP	Purdilnagar NP	Sikandrarao NPP	Kalpi NPP	Konch NPP	Kotra NP	Madhogarh NP	Nadigaon NP	Orai NPP	Rampura NP	Badlapur NP	launpur NPP	Machhlishiar NP	Mariahu NP	Barau Sagar NPP	Gauratha NP	Gursarai NPP	Ihansi NN	Khatera NP	Mauranipur NPP	Samdhan NP	Sikanderpur NP	Talgram NP	Tirwagani NP	Pukhrayan NPP
Hapur	Hapur	Hardoi	Hardoi	Hardoi	Hardoi	Hathras	Hathras	Hathras	Hathras	Talaun	lalaun	lalaun	lalaun	lalaun	Jalaun	Ialaun	launbut	launbur	launbur	launbur	Thansi	Thansi	Ihansi	Ihansi	Thansi	Ihansi	Kannaui	Kannaui	Kannaui	Kannaui	Kanpur
149	150	151	152	153	154	155	156	157	158	159	160	161	162	163	164	165	166	167	168	169	170	171	172	173	174	175	176	177	178	179	180

Zl

	Dehat												
181	Kanpur Dehat	Rasulabad NP	468	26	25	0	417	468	702.00	468.00	401.07	1571.07	280.80
182	Kanpur Dehat	Rura NP	176	92	6	0	75	176	264.00	176.00	150.83	590.83	105.60
183	Kanpur Dehat	Shivli NP	195	16	23	0	156	195	292.50	195.00	167.11	654.61	117.00
184	Kanpur Nagar	Bilhaur NPP	337	21	14	0	302	337	505.50	337.00	288.80	1131.30	202.20
185	Kanpur Nagar	Kanpur NN	993	164	138	0	691	993	1489.50	993.00	850.98	3333.48	595.80
186	Kasganj	Amanpur NP	103	12	28	0	63	103	154.50	103.00	133.90	391.40	61.80
187	Kasganj	Bhargain NP	311	5	0	0	306	311	466.50	311.00	404.30	1181.80	186.60
188	Kasganj	Bilram NP	97	16	3	0	78	97	145.50	97.00	126.10	368.60	58.20
189	Kasganj	Ganjdudwara NPP	235	27	. 41	0	167	235	352.50	235.00	305.50	893.00	141.00
190	Kasganj	Kasganj NPP	448	82	10	13	343	448	672.00	448.00	582.40	1702.40	268.80
191	Kasganj	Sahawar NP	243	33	75	30	105	243	364.50	243.00	315.90	923.40	145.80
192	Kasganj	Sidhpura NP	65	2	14	4	40	65	97.50	65.00	84.50	247.00	39.00
193	Kasganj	Soron NPP	112	17	41	4	50	112	168.00	112.00	145.60	425.60	67.20
194	Kaushambi	Ajhuwa NP	188	12	80	3	93	188	282.00	188.00	161.11	631.11	112.80
195	Kaushambi	Bharwari NP	689	14	212	0	463	689	1033.50	689.00	590.46	2312.96	413.40
196	Kaushambi	Chail NP	115	10	70	0	35	115	172.50	115.00	98.55	386.05	69.00
197	Kaushambi	Sirathu NP	487	77	101	1	308	487	730.50	487.00	417.35	1634.85	292.20
198	KushiNagar	Hata NP	594	36	102	0	456	594	891.00	594.00	772.20	2257.20	356.40
199	KushiNagar	Kushinagar NPP	859	39	88	48	684	859	1288.50	859.00	1116.70	3264.20	515.40
200	Lakhimpur Kheri	Gola Gokaran Nath NPP	349	100	73	0	176	349	523.50	349.00	299.09	1171.59	209.40
201	Lakhimpu r Kheri	Oel Dhakwa NP	261	15	135	0	111	261	391.50	261.00	223.67	876.17	156.60
202	Lakhimpur Kheri	Singhai Bhiraura NP	378	60	62	0	256	378	567.00	378.00	494.53	1439.53	226.80
203	Lucknow	Lucknow NN	128	29	33	0	66	128	192.00	128.00	109.69	429.69	76.80
204	Maharajganj	Anandnagar NP	135	14	25	0	96	135	202.50	135.00	175.50	513.00	81.00

Minutes of the 44 CSMC/28.06.2019

T

536
1213
995
711
298
979
121
137
303
137
740
51
34
21 0
118 28
97 21
106 34
196 34
30 9
36 14
24 10
1525 424
237 25
3990 43
68 2
270 221
62 15
54
25
339

2

Minutes of the 44 CSMC/28.06.2019

ł

1282.80	43.20	25.80	44.40	220.20	1023.60	442.20	173.40	346.20	136.20	124.80	174.00	67.80	268.20	114.60	145.80	88.80	21.00	96.60	212.40	460.20	184.80	1584.60	156.00	327.60
8142.08	274.20	163.76	281.81	1397.68	6482.80	2800.60	1098.20	2192.60	864.48	792.12	1104.40	430.33	1698.60	725.80	815.75	496.83	117.49	540.47	1345.20	2914.60	1172.95	10057.65	988.00	2074.80
2797.08	94.20	56.26	96.81	480.18	2217.80	958.10	375.70	750.10	296.98	272.12	379.40	147.83	581.10	248.30	208.25	126.83	29.99	137.97	460.20	997.10	402.95	3455.15	338.00	709.80
2138.00	72.00	43.00	74.00	367.00	1706.00	737.00	289.00	577.00	227.00	208.00	290.00	113.00	447.00	191.00	243.00	148.00	35.00	161.00	354.00	767.00	308.00	2641.00	260.00	546.00
3207.00	108.00	64.50	111.00	550.50	2559.00	1105.50	433.50	865.50	340.50	312.00	435.00	169.50	670.50	286.50	364.50	222.00	52.50	241.50	531.00	1150.50	462.00	3961.50	390.00	819.00
2138	72	43	74	367	1706	737	289	577	227	208	290	113	447	191	243	148	35	161	354	767	308	2641	260	546
1617	50	35	31	179	1231	358	278	510	212	202	266	66	411	124	142	115	21	119	172	274	302	1454	87	217
0	0	0	0	0	38	292	∞	14	0	0	0	0	0	0	3	0	0	0	16	101	0	13	116	0
427	6	7	7	73	214	34		49	11	Э	12	12	19	45	30	16	13	16	135	389	5	1054	52	203
94	13	1	36	115	223	53	7	4	4	e n	12	7	17	22	68	17	-	26	31	3	1	120	5	126
2138	72	43	74	367	1706	737	289	577	227	208	290	113	447	191	243	148	35	161	354	767	308	2641	260	546
Meerut NN	Phalauda NP	Sardhana NPP	Sewalkhas NP	Shahjahanpur NP	Kachwa NP	Aghwanpur NP	Bhojpur Dharampur NP	Kundarki NP	Jansath NP	Khatauli NPP	Miranpur NP	Purquazi NP	Bilsanda NP	Pilibhit NPP	Antu NP	Bela Pratapgarh NPP	Katra Medniganj NP	Pratapgarh City NP	Maswasi NP	Swar NPP	Deoband NPP	Saharanpur NN	Bahjoi NPP	Hariharpur NP
Meerut	Meerut	Meerut	Meerut	Meerut	Mirzapur	Moradabad	Moradabad	Moradabad	Muzaffar Nagar	Nluzaffar Nagar	Muzaffar Nagar	Muzaffar Nagar	Pilibhit	Pilibhit	Pratapgarh	Pratapgarh	Pratapgarh	Pratapgarh	Rampur	Rampur	Saharanpur	Saharanpur	Sambhal	SantKabir Nagar
235	236	237	238	239	240	241	242	243	244	245	246	247	248	249	250	251	252	253	254	255	256	257	258	259

De

225.60	178.80	99.00	102.00	293.40	263.40	280.20	60.00	165.60	185.40	174.60	81.00	32.40	54.00	18.60	332.40	310.80	199.80	49.20	150.00	541.20	64.20	189.00
1428.80	1132.40	627.00	646.00	1858.20	1668.20	1774.60	380.00	1048.80	1174.20	1108.21	514.12	205.65	342.74	118.06	2109.78	1972.68	1268.15	312.28	952.07	3427.60	406.60	1057.45
488.80	387.40	214.50	221.00	635.70	570.70	607.10	130.00	358.80	401.70	380.71	176.62	70.65	117.74	40.56	724.78	677.68	435.65	107.28	327.07	1172.60	139.10	269.95
376.00	298.00	165.00	170.00	489.00	439.00	467.00	100.00	276.00	309.00	291.00	135.00	54.00	90.00	31.00	554.00	518.00	333.00	82.00	250.00	902.00	107.00	315.00
564.00	447.00	247.50	255.00	733.50	658.50	700.50	150.00	414.00	463.50	436.50	202.50	81.00	135.00	46.50	831.00	777.00	499.50	123.00	375.00	1353.00	160.50	472.50
376	298	165	170	489	439	467	100	276	309	291	135	54	90	31	554	518	333	82	250	902	107	315
252	126	134	110	469	133	454	75	151	106	266	125	53	88	31	548	489	268	78	196	763	102	175
0	32	0	0	0	138	0	0	4	98	0	0	0	0	0	0	0	3	0	0	8	0	23
80	117	22	11	3	155	8	19	46	101	23	6	0	2	0	6	23	37	2	20	35	3	94
44	23	6	49	17	13	5	6	75	4	2	1	1	0	0	0	6	25	6	34	96	2	23
376	298	165	170	489	439	467	100	276	309	291	135	54	90	31	554	518	333	82	250	902	107	315
Khalilabad NPP	Maghar NP	Allahganj NP	Jalalabad NPP	Kanth NP	Katra NP	Khudaganj NP	Powayan NP	Shahjahanpur NN	Tilhar NPP	Ailam NP	Bannat NP	Garhi Pukhta NP	Jalalabad NP	Jhinjhana NP	Kairana NPP	Kandhla NPP	Shamli NN	Thana Bhawan NP	Un NP	Bhinga NPP	Ikauna NP	Biswan NPP
SantKabir Nagar	SantKabir Nagar	Shahjahanp ur	Shamli	Shamli	Shamli	Shamli	Shamli	Shamli	Shamli	Shamli	Shamli	Shamli	Shrawasti	Shrawasti	Sitapur							
260	261	262	263	264	265	266	267	268	269	270	271	272	273	274	275	276	277	278	279	280	281	282

Minutes of the 44 CSMC/28.06.2019

Khairabad NPP 153 25 26 0 Misrikh-cum- 97 13 25 0	102 153 229.50 153.00 1 59 97 145.50 97.00 1	131.12 513.62 83.13 325.63	91.80 58.20
	93 132 198.00 132.00		58.20 79.20
Churuk Ghurma NP 1082 81	2 824 1082 1623.00 1082.00 14	1406.60 4111.60	649.20
1105 188	11 892 1105 1657.50 1105.00 14	1436.50 4199.00	663.00
447 76	670.50 447.00	581.10 1698.60	268.20
Robertsganj NPP 1323 371	103 747 1323 1984.50 1323.00 17	1719.90 5027.40	793.80
272 44	0 108 272 408.00 272.00 2	233.10 913.10	163.20
188 27	0 98 188 282.00 188.00 1	161.12 631.12	112.80
96 14	0 17 96 144.00 96.00	82.27 322.27	57.60
715 71	0 482 715 1072.50 715.00 6	612.75 2400.25	429.00
Bangarmau NPP 168 19	0 125 168 252.00 168.00 1	143.97 563.97	100.80
Bhagwant Nagar 139 19 NP	0 103 139 208.50 139.00 1	119.12 466.62	83.40
181 9	0 62 181 271.50 181.00 1	155.12 607.62	108.60
Fatehpur Chaurasi 121 55 NP	0 61 121 181.50 121.00 1	103.69 406.19	72.60
Gangaghat NPP 107 30	1 53 107 160.50 107.00	91.70 359.20	64.20
Ganj Muradabad 217 12 NP	0 100 217 325.50 217.00 1	185.96 728.46	130.20
265 62	0 52 265 397.50 265.00 2	227.10 889.60	159.00
585 27	877.50 585.00	501.33 1963.83	351.00
152 42	0 88 152 228.00 152.00 1	130.26 510.26	91.20
198 47	0 110 198 297.00 198.00 1	169.68 664.68	118.80
498 71	498 747.00 498.00	426.78 1671.78	298.80
504 46	756.00 504.00	431.92 1691.92	302.40
509 182	4 246 509 763.50 509.00 4	436.20 1708.70	305.40
417 20	625.50 417.00	357.36 1399.86	250.20
525 14	727 57 57 57 57 57 57 57 70	449.91 1762.41	315.00
1365 241	0 252 525 787.50 525.00 4	1169.78 4582.28	819.00
127267 13636	252 525 787.50 525.00 7 510 1365 2047.50 1365.00	147815.46 465982.96	76360.20
Minutes of the 44 CSMC/28.06.2019	252 525 787.50 525.00 510 1365 2047.50 1365.00 1 83874 127267 190900.50		

0

.

Annexure X-B: SALIENT DETAILS OF BLC (ENHANCEMENT) PROJECTS SUBMITTED BY UTTAR PRADESH

Rc in lable

											Minutes of the 44 CSMC/28.06.2019	ites of the 44	Minu
93.00	381.88	0.00	149.38	232.50	155	103	6	16	34	155	Bareilly NN	Bareilly	19
25.80	105.94	0.00	41.44	64.50	43	20	3	10	10	43	Sikanderpur NP	Ballia	18
60.00	246.38	00'0	96.38	150.00	100	100	0	0	0	100	Sahatwar NP	Ballia	17
24.00	98.55	00'0	38.55	60.00	40	37	0	3	0	40	Reati NP	Ballia	16
21.60	88.70	0.00	34.70	54.00	36	33	7	-	0	36	Maniyar NP	Ballia	15
28.20	115.80	0.00	45.30	70.50	47	28		6	6	47	Chitbara Gaon NP	Ballia	14
11.40	46.81	0.00	18.31	28.50	19	10	0	3	9	19	Belthara Road NP	Ballia	13
33.00	135.51	0.00	53.01	82.50	55	30	7	0	23	55	Bansdih NP	Ballia	12
4.80	19.71	0.00	7.71	12.00	×	5	0	0	3	ø	Risiya Bazar NP	Bahraich	11
10.20	41.88	0.00	16.38	25.50	17	8	0	0	6	17	Nanpara NPP	Bahraich	10
159.60	655.36	0.00	256.36	399.00	266	170	0	18	78	266	Bahraich NPP	Bahraich	6
6.60	26.23	0.00	9.73	16.50	11	11	0	0	0	11	Phulpur NP	Azamgarh	×
14.40	59.13	0.00	23.13	36.00	24	24	0	0	0	24	Pilkhana NP	Aligarh	1
241.20	958.55	0.00	355.55	603.00	402	214	0	44	144	402	Jatari NP	Aligarh	9
72.60	298.11	0.00	116.61	181.50	121	44	0	67	10	121	Jalali NP	Aligarh	5
31.20	128.12	0.00	50.12	78.00	52	23	0	21	8	52	Iglas NP	Aligarh	4
123.60	507.53	0.00	198.53	309.00	206	128	0	44	34	206	Harduaganj NP	Aligarh	3
12.60	51.74	0.00	20.24	31.50	21	11	0	6	4	21	Beswan NP	Aligarh	6
126.00	517.39	0.00	202.39	315.00	210	110	0	0	100	210	Atrauli NPP	Aligarh	
Central Share (40%)	1000	ary Share	(Upto 1 Lakh)	(1.5L)	TULAI	200	10	ر م	135	Houses	ULB Name	District	0
First installment of	Total Cost	Benefici	State Share	Central Share	Totol		L.S		Nac	Proposed		, , , , , , , , , , , , , , , , , , ,	S.N
Rs. in lakhs													

21

3	Basti	Basti NPP	150	35	55	0	60	150	225.00	122.68	0.00	347.68	90.00
21	Basti	Bhabnan Bazar NP	59	18	9	0	35	59	88.50	56.86	0.00	145.36	35.40
22	Basti	Rudhauli Bazar NP	110	16	12	0	82	110	165.00	99.75	0.00	264.75	66.00
23	Faizabad	Bhadarsa NP	13	0	2	0	6	13	19.50	13.00	0.44	32.94	7.80
24	Faizabad	Bikapur NP	64	14	33	0	17	64	96.00	64.00	2.16	162.16	38.40
25	Faizabad	Faizabad NPP	258	73	40	0	145	258	387.00	258.00	8.69	653.69	154.80
26	Faizabad	Rudauli NPP	52	9	4	0	42	52	78.00	52.00	1.75	131.75	31.20
27	Farrukhabad	Farrukhabad NPP	154	23	105	0	26	154	231.00	141.85	4.55	377.40	92.40
28	GB Nagar	Dadri NPP	24	3	0	0	21	24	36.00	23.13	0.00	59.13	14.40
29	Hardoi	Gopamau NP	35	17	0	0	18	35	52.50	35.00	1.18	88.68	21.00
30	Hardoi	Pali NP	104	26	4	0	74	104	156.00	104.00	3.50	263.50	62.40
31	Hardoi	Sandi NPP	35	11	3	0	21	35	52.50	35.00	1.18	88.68	21.00
32	Hardoi	Sandila NPP	114	7	54	0	53	114	171.00	114.00	3.84	288.84	68.40
33	Kanpur Dehat	Rasulabad NP	69	4	42	0	23	69	103.50	69.00	2.32	174.82	41.40
34	Kasganj	Amanpur NP	40	0	13	0	27	40	60.00	38.55	0.00	98.55	24.00
35	Kasganj	Bhargain NP	24	0	0	0	24	24	36.00	23.13	0.00	59.13	14.40
36	Kasganj	Ganjdudwara NPP	195	14	32	0	149	195	292.50	187.93	00.00	480.43	117.00
37	Kasganj	Kasganj NPP	122	26	0	0	96	122	183.00	117.58	0.00	300.58	73.20
38	Kasganj	Sahawar NP	84	7	6	15	56	84	126.00	80.95	0.00	206.95	50.40
39	Kasganj	Sidhpura NP	39	9	10	3	20	39	58.50	37.59	0.00	96.09	23.40
40	Kasganj	Soron NPP	183	10	54	9	113	183	274.50	176.37	0.00	450.87	109.80
41	Lakhimpu r kheri	Gola Gokaran Nath NPP	65	0	0	0	65	65	97.50	58.68	1.92	158.10	39.00
5 1	Maharajganj	Anandnagar NP	32	0	-	0	29	32	48.00	30.84	0.00	78.84	19.20
43	Maharajganj	Ghughuli NP	176	7	23	0	146	176	264.00	169.62	0.00	433.62	105.60
1	Maharajganj	Maharajoani	201	ç	4								

	247.20	232.80	39.60	315.60	42.60	31.80	41.40	12.60	42.00	19.80	19.80	10.80	66.60	3,717.60
	982.78	955.94	162.61	1231.20	174.93	130.58	170.00	51.74	176.38	83.61	81.30	45.61	281.24	15,113.67
	0.00	0.00	0.00	0.00	0.00	0.00	0.00	0.00	2.32	1.11	0.00	0.61	3.74	39.31
	364.78	373.94	63.61	442.20	68.43	51.08	66.50	20.24	69.06	33.00	31.80	18.00	111.00	5,780.36
	618.00	582.00	99.00	789.00	106.50	79.50	103.50	31.50	105.00	49.50	49.50	27.00	166.50	9,294
	412	388	66	526	71	53	69	21	70	33	33	18	111	6,196
	292	265	56	454	61	43	54	19	46	23	23	15	82	4,107
	4	16	0	5	0	0	0	-	1	0	0	0	0	61
	47	27	4	45	5	10	5	-	19	1	0	0	14	974
	69	80	6	22	8	0	10	0	4	6	10	ю	15	1,054
	412	388	66	526	71	53	69	21	70	33	33	18	111	6,196
NPP	Nautanwa NPP	Nichlaul NP	Siswa Bazar NP	Sonauli NP	Bilsanda NP	Pilibhit NPP	Bhinga NP	Ikauna NP	Biswan NPP	Misrikh-cum- Neemsar NPP	Ghorawal NP	Bighapur NP	Kursath NP	TOTAL
	Maharajganj	Maharajganj	Maharajganj	Maharajganj	Pilibhit	Pilibhit	Shrawasti	Shrawasti	Sitapur	Sitapur	Sonbhadra	Unnao	Unnao	
	45	46	47	48	49	50	51	52	53	54	55	56	57	

-2-

Annexure X-C: Salient details of the AHP projects submitted by the State Govt. of Uttar Pradesh

Rs. in lakhs

604.80 2,583.60	9348.42 53,629.78	4812.42 34,285.76	2016.00 8,579.02	1008.00 4,306.00		1512.00 6,459.00	1008 1512.00 4,306 6,459.00	1008 4,306	1008 4,306
288.00	5987.23	3,827.230	960.000	480.000	0	720.000	480 720.00		480
57.60	672.96	240.960	192.000	96.000	(144.000	96 144.000		96
172.80	1868.54	572.540	576.000	288.000	(432.000	288 432.000		Govt 288 Land
86.400	819.690	171.690	288.000	144.000		216.000	144 216.000		144
1978.80	44,281.36	29473.34	6563.02	3298.00		4947.00	3298 4947.00		
187.200	2,875.097	1,474.217	620.880	312.000		468.000	312 468.000		312
895.800	20,703.13	13,999.560	2,971.070	1,493.000	_	2,239.500	1493 2,239.500		1493
895.800	20,703.13	13,999.560	2,971.070	1,493.000	-	2,239.500	1493 2,239.500		1493
1st Instalment (40% of Central Share)	Project Cost	IA Share	Ben. Share	State Share		Central Share	Nos. of Central EWS Share Houses		Nos. of EWS Houses
1st Instalment (40% of Central Share)	Project Cost	IA Share	Ben. Share	State Share		Share	<u>~</u>	vt EWS Houses	EWS Houses

L

Annexure XI-A: Salient details of the 01 AHP projects submitted by the State Govt. of Maharashtra

Rs. in lakhs

Si. No.	ULB /IA	EWS Houses	CentalShare (Rs. Lacs)	State Share (Rs. Lacs)	EWS Project Cost (Rs. Lacs)	I/A Share (Rs. Lacs)	Beneficiary Share (Rs. Lacs)	1st instalment of Central Assistance
1	Konkan Board	418	627.00	418.00	4,890.60	0	3,845.60	250.80

hur

Annexure XI-B: Salient details of 15 AHP – PPP projects on Pvt land submitted by Maharashtra

Rs. in lakhs

1st installment of	Centeral	Assistance (40%)	50.40	72.00	9.60	115.20	92.40	240.00	597.60	309.00	1072.20	64.80	147.60	225.60
EWS	Project	cost	1084.64	1284.00	221.92	2378.88	1273.58	5992.00	20916.00	6195.45	22087.32	725.76	2561.90	3920.64
Beneficiary	Share		874.64	984.00	181.92	1898.88	888.58	4992.00	18426.00	4907.95	17619.82	455.76	1946.90	2980.64
I/A	Share		0.00	0.00	0.00	0.00	0.00	0.00	0.00	0.00	0.00	0.00	0.00	0.00
State	Share		84.00	120.00	16.00	192.00	154.00	400.00	996.00	515.00	1787.00	108.00	246.00	376.00
Central	Share		126.00	180.00	24.00	288.00	231.00	600.00	1494.00	772.50	2680.50	162.00	369.00	564.00
EWS	Houses		84	120	16	192	154	400	• 966	515	1787	108	246	376
ULB/IA			Nagpur Board	Nagpur Board	Nagpur Board	Nagpur Board.	Nashik Board	Nizampur Muncipal Corporation	KONKAN BOARD	PUNE BOARD	Pvt. Ltd. PUNE BOARD	. NASHIK BOARD	Pimpri Chinchwad Municipal Corporation	Pimpri Chinchwad
City			Kamptee, Nagpur	Nagpur	Nagpur	Hingana, Nagpur	Amalner	BhivandiNizampur Muncipal Corporation	Panvel	Pune	Pune	Chalisgaon	Pimpri Chinchwad	Pimpri Chinchwad
SI. No.				C1	3	4	5	9	7	8	6	10	11	12

	139.20	111.60	273.60	3,520.80
	130	11.	27:	3,52
	2435.55	1685.45	8094.00	80857.09
	1855.55	1220.45	6954.00	66,187.09
	0.00	0.00	0.00	0.00
	232.00	186.00	684.00 456.00	5,868.00
	348.00	279.00		5,868 8,802.00 5,868.00
	232	186	456	5,868
Municipal Corporation	Pimpri Chinchwad Municipal Corporation	Phalton	Mumbai	Total
	13 Pimpri Chinchwad	Phaltan	15 Kalyan	
	13	14	15	

hulu

Rs. in lakh

;	- e			
1st installment	of Central Assistance (40%	40.8	90.6	298.8
EWS	Project cost	407.840	1022.810	2534.82
-	Beneficiary share	237.84	596.6	1289.82
	1/A share	0.00	48.71	0.00
	GUM share	68.00	151.00	498.00
	Gol Share	102.00	226.50	747.00
VISE RY	ST	Ю	11	13
CATEGORY WISE BENEFCIAIRY Nos.	SC	2	ம	58
CATEC BEN	Gener al includ ing OBC	56	135	457
ovaret.	Ews Houses	68	151	498
	DPR details	Construction of 68 EWS Dus in various locations in Kopargaon Municipal Council limits District Ahmednagar	Construction of 151 EWS houses at various locations under BLC in Warud Municipal Council Limit District Amravati	Construction of 498 EWS Dus under PMAY Scheme for Vertical -IV (BLC) at various location of Village Shirur Kasar District Reed
	ULB/IA	Kopargaon Municipal Council	Warud Municipal Council	SHIRUR KASAR NAGAR PANCHAYAT
ŭ	ю. No.	-	5	ŝ

Annexure XI-C: Salient details of BLC (New) projects submitted by Maharashtra

4 MEED Construction of 960 980 77 22 1483.50 980.00 0.00 2567.44 5039.94 593.4 7 NUNCIPAL PMAY Starmader PMAY Starmad	······	1		1	
BHERD NUNCICIPAL COUNCIL PANY Scheme for COUNCIL PANY Scheme for Verical -IV (BLC) at Various location of WAY Scheme for Village Beed District Beed99077221483.50990.002567.44NUNCICIPAL NUNCICIPAL BeedPANY Scheme for Village Beed District Beed91074915381365.00910.002362.36MUNGICIPAL DINAY Scheme for Village Beed District DistrictBEED District010.000.0002362.36BEIED MUNGICIPAL COUNCIL Village Beed District DistrictPint District14915381365.00910.002362.36MUNGICIPAL COUNCIL Village Beed District DistrictDistrict District14915381365.00910.002362.36MINACIPAL COUNCIL Village Beed District DistrictDistrict District1493212573.5049.000.00165.80MINA Scheme for Village Beed District DistrictDistrict District3212573.5049.000.00165.80Mina EWS houses at District District District DistrictEWS houses at District17412606.00404.000.001547.32Mina Control District Mina Construction of 494043187412606.00404.000.001547.32Mina Control District Mina Construction of 69Tay23212573.5049.000.001547.32Mina Control Mina Construction of 79 <td>593.4</td> <td>546</td> <td>29.4</td> <td>242.4</td> <td>178.2</td>	593.4	546	29.4	242.4	178.2
BEEDConstruction of 98098077221483.5.0989.000.00NUNICIPALENXY SheunderPMAY SchemePMAY Scheme0.000.000.00NUNICIPALENXY SuburderPMAY SchemePMAY Scheme0.000.000.00NUNICIPALVarious location of99071074915381365.00910.000.00BEEIDCOUNCILPMAY SchemeEWS Dus under74915381365.00910.000.00NUNICIPALEWS Dus underCOUNCILPMAY Scheme for74915381365.00910.000.00NUNICIPALEWS Dus underVarious location of493212573.5049.000.00Nager PartishadVarious location of 404043187412606.00404.000.00Nager PartishadEWS houses at DRN NO 2)Various at Databary Mager743187412606.00404.000.00Mun. CouncilEWS houses at DRN NO 3)Locations at 4044043187412606.00404.000.00Mun. CouncilEWS houses at DRN NO 2)Location of 4044043187412606.00404.000.00Mun. CouncilEWS houses at DRN NO 2)Locations and EN227274149445.50277.000.00Mun. CouncilEWS houses at DRN NO 2)Locations at 2072072070.00	5039.94	4637.36	288.300	2557.320	1973.268
BEED MUNICIPAL.Construction of 9899898907722143.3.50989.00MUNICIPAL.EWS bus under NATS Dis under Vertical -IV (BLC) at various location of Village Beed DistrictPMAY Scheme for various location of Village Beed District98991074915381365.00910.00BEEDEWS Dus under various location of Vertical -IV (BLC) at Vertical -IV (BLC) at various location of Vertical -IV (BLC) at Vertical -IV (BLC) at various location of Vertical -IV (BLC) at Vertical -IV (BLC) at Nager Parishad -IV (BLC) at -IV attous at -IV (DPR NO 2)910.00910.00Mun. Council -IV DR NO 3)EWS houses at -IV attous -IV attous -IV attous -IV attous -IV attous7412606.00404.00Mun. Council -IV ON 3)EWS houses at -IV attous -IV attous274147412606.00404.00Mun. Council -IV DR NO 3)EWS houses at -IV attous -IV attous274149445.50270.00Mun. Council -IV AND2)EWS	2567.44	2362.36	165.80	1547.32	1230.768
BIERD MUNICIPAI.Construction of 98998989077221483.50MUNICIPAI.EWXS Dus under Various location of Various location of Village Beed District91074915381365.00BEEDConstruction of 98991074915381365.00MUNICIPAI.EWXS Dus under NMAY Scheme for Vertical -IV (BLC) at Various location of Village Beed District74915381365.00MUNICIPAI.EWXS Dus under Vertical -IV (BLC) at Various location of Village Beed District74915381365.00MUNICIPAI.Construction of 49493212573.50Niger parshadEWX houses at DRR NO 2)Construction of 49493212573.50Niger parshadEWX houses at DRR NO 2)Numicipal Limit.Construction of 4044043187412606.00Municipal Limit.Construction of 207297297274149445.50Sengeon NagarConstruction of 297297297274149445.50ParchayatVariousLimit.Municipal Limit.274149445.50NearchayatVariousLimit.Municipal Limit.297274149445.50NearchayatVariousLimit.Construction of 297297274149445.50ParchayatVariousLimit.Municipal Limit.274149	0.00	0.00	0.00	0.00	0.00
BEED MUNICIPALConstruction of 9899898907722MUNICIPAL COUNCILEWS Dus under Vertical -IV (BLC) at vertical selection of Village Beed District98999074923BEED MUNICIPALEWS Dus under Vertical -IV (BLC) at Village Beed District7491538MUNICIPAL Vertical -IV (BLC) at NUNICIPALEWS Dus under Village Beed District7491538MUNICIPAL NUNICIPAL COUNCIL COUNCIL Vertical -IV (BLC) at Vertical -IV (BLC) at Various Various Various74912Municipal Limit. Municipal Limit.Construction of 4044043187412Municipal Limit. Municipal Limit.Construction of 297297274149Nagar Panchayat DPR NO 2)Iocationsunder BLC Iocationsunder BLCSengaon MagarPanchayat74149Nagar Panchayat DPR NO.2)Iocationsunder BLC Ioc	989.00	910.00	49.00	404.00	297.00
BEED MUNICIPAL COUNCILConstruction of 989 FWS Dus under PMAY Scheme for Vertical -IV (BLC) at Various location of Village Beed District Beed Deed District989 P10779 T33BEED MUNICIPAL NUNICIPAL COUNCIL MUNICIPAL DIBEDEWS Dus under Deed District T49153MUNICIPAL NUNICIPAL COUNCIL COUNCIL Nager parishad Nager parishad DPR NO 2Construction of 989 District T49910749153MUNICIPAL DPR NO 2EWS Dus under Torus location of Nager parishad DPR NO 3Construction of 49493212Mun. Council DPR NO 2EWS houses at torishad Limit.Various T40431874Mun. Council DPR NO 3Patishad Limit. Indices at DPR NO 3Construction of 40440431874Mun. Council DPR NO 3Patishad Limit. Indices at DPR NO 3Construction of 29729727414Sengaon Nagar DPR NO 2Construction of 2972972741414Panchayat DPR NO 3Incationsunder BLC in Kalamnuri Municipal Limit.29727414Panchayat DPR NO 3Incationsunder BLC in Kalamnuri Municipal Limit.29727414Panchayat DPR NO 3Incationsunder BLC in Municipal Limit.29727414Panchayat DPR NO 2Incationsunder BLC in Municipal Limit.Panchayat Docationsunder BLC in Municipal Limit.27414Panchayat DPR NO 2Incationsunder BLC in Municipal Limit.297274<	1483.50	1365.00	73.50	606.00	445.50
BEED NUNICIPALConstruction of 989989890NUNICIPAL COUNCILEWS Dus under PMAY Scheme for Vertical -IV (BLC) at various location of 989910749DBEED NUNICIPALWAY Scheme for various location of 989910749BEED MUNICIPALEWS Dus under NAY Scheme for Village Beed District PMAY Scheme for Various location of Nagar parishad Nagar parishad DPR NO 2)910749MUNICIPAL Nagar parishad DPR NO 2)Construction of 989910749MUNICIPAL COUNCIL Nagar parishad DPR NO 3)Panchayat Limit.910749Sengaon Nagar Panchayat Panchayat CORStruction of 404404318Sengaon Nagar Panchayat CONSTRUCION DPR NO2Construction of 297297274Sengaon Nagar Panchayat CONSTRUCION DOR NO2Construction of 297297274Sengaon Nagar Panchayat CONSTRUCION Docationsunder BLC in Kalamnuri Municipal Limit.297274Sengaon Nagar Panchayat CONSTRUCION Docationsunder BLC in Shengaon297274Panchayat DPR NO2Locationsunder BLC in Shengaon297274Panchayat DPR NO2Construction of 297297274Panchayat DPR NO2Limit.Municipal Limit.274Panchayat DPR NO2Construction of 297297274Panchayat DPR NO2Limit.Municipal Limit.274Panchayat DPR NO2Docationsunder BLC In ShengaonPanchayat DPR274 <t< td=""><td>53</td><td>×</td><td>ы</td><td>12</td><td>6</td></t<>	53	×	ы	12	6
BEEDConstruction of 989989MUNICIPAI.EWS Dus under989NUNICIPAI.EWS Dus under010COUNCIL.Vertical -IV (BLC) atvarious location ofWINNICIPALVertical -IV (BLC) atvarious location ofBEEDConstruction of 989910MUNICIPALEWS Dus underDNAY Scheme forVertical -IV (BLC) atVertical -IV (BLC) atvarious location ofMUNICIPALVertical -IV (BLC) atNagar parishadVillage Beed DistrictBallarpurConstruction of 49Agar parishadVariousCOPR NO 2)locationsunder BLCNagar parishad Limit.KalamnuriMun. Council (EWS houses atVariouslocationsunder BLCMun. Council (EWS houses atVariouslocationsunder BLCMun. Council (VariousMunicipal Limit.Sengaon NagarConstruction of 297PanchayatvariousIOPR NO 2)locationsunder BLCMunicipal Limit.Sengaon NagarConstruction of 297PanchayatvariousIndicipal Limit.Municipal Limit.Muni	42	153	12	74	14
BEEDConstruction of 989MUNICIPALEWS Dus under PMAY Scheme for Vertical -IV (BLC) at various location of Village Beed District BeedBEEDMUNICIPAL Vertical -IV (BLC) at various location of Village Beed District BeedBEEDConstruction of 989MUNICIPAL COUNCIL NUNICIPAL COUNCIL NUNICIPAL COUNCIL PMAY Scheme for Village Beed District BeedBallarpur (DPR NO 2)Construction of 49Ballarpur (DPR NO 2)Construction of 49Ballarpur (DPR NO 2)Construction of 49Ballarpur (DPR NO 2)Construction of 49Ballarpur (DPR NO 3)Construction of 49Beed DPR NO 3)Construction of 404Panchayat (DPR NO 3)Construction of 404Panchayat (DPR NO 3)Construction of 297Panchayat (DPR NO 2)Construction	890	749	32	318	274
BEED MUNICIPAI, COUNCIL MUNICIPAL COUNCIL MUNICIPAL COUNCIL COUNCIL COUNCIL COUNCIL COUNCIL COUNCIL	989	910	49	404	297
	Construction of 989 EWS Dus under PMAY Scheme for Vertical -IV (BLC) at various location of Village Beed District Beed	Construction of 989 EWS Dus under PMAY Scheme for Vertical -IV (BLC) at various location of Village Beed District Beed	Construction of 49 EWS houses at various locationsunder BLC in Ballarpur Nagar parishad Limit.	Construction of 404 EWS houses at various locationsunder BLC in Kalamnuri Municipal Limit.	Construction of 297 EWS houses at various locationsunder BLC in Shengaon NagarPanchayat Limit.
4 0 0 1 8	BEED MUNICIPAL COUNCIL	BEED MUNICIPAL COUNCIL	Ballarpur Nagar parishad (DPR NO 2)	Kalamnuri Mun. Council (DPR NO 3)	Sengaon Nagar Panchayat (DPR NO.2)
	4	ب م	ى	2	∞

9 CHODAA, Construction of 153 135 114 11		r			
CHOPDAConstruction of 135135118116202.50135.000488.01MUNICIPALPNAY Schem der Vertical -IV (BLC) at Vullage Coopda,PNAY Schem der Vullage Coopda,13513130488.01MUNICIPALPNAY Schem for Vullage Coopda,PNAY Schem for Vullage Coopda,400351212800.000400.0001494.55MUNICIPALEWS Dus under District JagaonMUNICIPAL PIAY Schem for Vullage IND2123600.00400.0001494.55MUNICIPALPNAY Scheme for Vullage IND1001001001001001494.55MUNICIPALPNAY Scheme for Vullage INDVillage IND174150.00100.00341.72MunicipalVarious locations Limit.Village IND1001001000.00341.72MUNICIPALDistrict Jagaon1001001001000.00341.72MUNICIPALCorporationVillage IND1001001000.00341.72MUNICIPALConstruction of Vullage Kayl District1001001000.00341.72MARSMUNICIPALPUNA1001001000.000.00341.72MUNICIPALVillage Kayl DistrictPUNA263.0042.005318.4MUNICIPALPUNAContraction of too1001001000.00341.72MUNICIPALPUNAContrac	81	240	60	25.2	1073
CHOPDAConstruction of 135135118116202.50135.000MUNICIPALFWX Sheu underNUNK Sheu underSister underSister underSister underSister underNUNK Sheu underNUNK Sheu underNUNK Sheu underNUNK Sheu underNUNKNUNK Sheu underNUNK Sheu underNUNKNUNK Sheu underNUNK <td>826.410</td> <td>2494.500</td> <td>591.72</td> <td>264.020</td> <td>10045.840</td>	826.410	2494.500	591.72	264.020	10045.840
CHOPDA Construction of 135 135 118 11 6 202.50 13500 MUNICIPAL EWS Das under EWS Das under 11 6 202.50 13500 MUNICIPAL EWS Das under Various location of 135 118 11 6 202.50 13500 MUNICIPAL EWS Das under Vallage Chopda, 200 400.00 400.00 NUNICIPAL EWS Das under 201 21 28 600.00 400.00 MUNICIPAL EWS Das under Vallage Amalner, 201 21 28 600.00 400.00 MUNICIPAL EWS Das under COUNCIL Vertical - W BLC) at 21 28 600.00 400.00 MUNICIPAL EWS Das under CONNCIL Vertical - W BLC) 205.60 100.00 205.60 MUNICIPAL EWS Das under Construction of 100 100 79 17 4 150.00 100.00 MUNICIPAL Construction of 42 42 0 2 63.00 42.00 MUNICIPAL MUNICIPAL EWS bases at	488.91	1494.5	341.72	153.84	5573.34
CHOPDA Construction of 135 135 118 11 6 202.50 MUNICIPAL EWS Dus under PMAY Scheme for 111 6 202.50 NUNICIPAL EWS Dus under PMAY Scheme for 111 6 202.50 NAMLNER COUNCIL Vertical -IV (BLC) at various location of village Chopda, District Jagaon 351 21 28 600.00 MUNICIPAL District Jagaon 400 351 21 28 600.00 NUNICIPAL District Jagaon FWAY Scheme for 79 17 4 150.00 NUNICIPAL District Jagaon 100 100 79 17 4 150.00 MUNICIPAL Constructions of 100 100 100 79 17 4 150.00 Municipal EWS buss under Corporation Municipal 23.00 2 63.00 Municipal EWS buss under Construction of 100 100 100 2 63.00 Municipal EWS buss under Construction of 100 100 10 2 63.00 Mu	0	0	0.00	5.18	0.00
CHOPDA Construction of 135 135 118 11 6 MUNICIPAL EWS Dus under PMAY Scheme for 11 6 COUNCIL PMAY Scheme for Vertical -IV (BLC) at 11 6 Vertical -IV (BLC) at Vertical -IV (BLC) at 11 23 NMALNER Validage Chopda, 351 21 28 MUNICIPAL EWS Dus under 0 79 17 4 MUNICIPAL PMAY Scheme for 0 79 17 4 MUNICIPAL Construction of 100 100 79 17 4 Municipal EWS houses at Village Amalner, 70 17 4 Municipal EWS houses at Village Amalner, 79 17 4 Municipal EWS houses at Village Amalner, 70 79 17	135.00	400.00	100.00	42.00	1789.00
CHOPDAConstruction of 13513511811MUNICIPALEWS Dus underNAAY Scheme for13513511811MUNICIPALPMAY Scheme forVertical -IV (BLC) atVarious location of35121NUNICIPALVarious location of 40040035121MUNICIPALPMAY Scheme forVillage Chopda,35121MUNICIPALPMAY Scheme forVillage Amalner,35121MUNICIPALPMAY Scheme forVertical -IV (BLC) at7917MUNICIPALPMAY Scheme forVertical -IV (BLC) at7917MUNICIPALPMAY Scheme forVillage Amalner,1007917MunicipalVarious locations1001007917MunicipalEWS houses at01007917MUNICIPALConstruction of 1001007917MUNICIPALConstruction of 4242400MUNICIPALEWS houses at17891565121MUNICIPALConstruction of 178917891565121MUNICIPALNMRConstruction of 178917891565121MUNICIPALNMRConstruction of 178917891565121MUNICIPALNMRConstruction of 178917891565121MUNICIPALNMRConstruction of 178917891565121MUNICIPALNMRConstruction of 178917891565121MUNICI	202.50	600.00	150.00	63.00	2683.50
CHOPDAConstruction of 135135118MUNICIPALEWS Dus under PMAY Scheme for Vertical -IV (BLC) at various location of Village Chopda, District Jalgaon135135MMAI.NERCouncut Vertical -IV (BLC) at Village Chopda, District Jalgaon400351MMAI.NERConstruction of 400400351MUNICIPAL NUNICIPALFWS Dus under Village Chopda, District Jalgaon79MUNICIPAL NUNICIPALPMAY Scheme for Vertical -IV (BLC) at Village Amalner, District Jalgaon79Kolhapur MunicipalConstruction of 10010079Kolhapur MunicipalEWS houses at Village Amalner, District Jalgaon4079Municipal MunicipalEWS houses at Village Amalner, District Jalgaon7940Kolhapur MunicipalConstruction of 424240MUNICIPAL MUNICIPALEWS houses at Village Mage4240MUNICIPAL MUNICIPALEWS houses at Various locations NMR791565MUNICIPAL MUNICIPALVillage sin Various location of 178917891565MUNICIPAL MUNICIPALNMRNMR17891565	v	28	4	2	103
CHOPDAConstruction of 135135MUNICIPALPWAY Scheme for PWAY Scheme for Vertical -IV (BLC) at various location of Village Chopda, District Jalgaon136AMMALNERVertical -IV (BLC) at various location of Village Chopda, District Jalgaon400AMALNERConstruction of 400400MUNICIPALFWS Dus under Vertical -IV (BLC) at various location of Vertical -IV (BLC) at various location of Municipal400KolhapurVertical -IV (BLC) at various location of Municipal100KolhapurConstruction of 100100MUNICIPALConstruction of 4242MUNICIPALConstruction of 4242MUNICIPALPMAY Scheme for Various location of Various location of VASMUNConstruction of 17891789MNRConstruction of 17891789MNRKamptee Tahsil in VARNMR	11	21	17	0	121
CHOPDAConstruction of 135MUNICIPALEWS Dus underNUNICIPALPMAY Scheme forVertical -IV (BLC) atVertical -IV (BLC) atVarious location ofVillage Chopda,District JalgaonMUNICIPALAMALNERCOUNCILNUNICIPALEWS Dus underNUNICIPALEWS Dus underNUNICIPALPMAY Scheme forVillage Amalner,District JalgaonKolhapurKolhapurCouncilVarious location of 100MunicipalVarious location of 100MunicipalVarious location of 100MunicipalVarious location of 42KolhapurCorporationMUNICIPALConstruction of 42RAGALRohapurKolhapurNUNICIPALCourocilVertical -IV (BLC) atVarious location of 42RobapurKolhapurNMRCOUNCILVertical -IV (BLC) atVarious location of 42EWS houses atVarious location of 42PMAY Scheme forVarious location of 42FWS houses atVarious location of 42FWS houses atVarious Village kagal, DistrictVarious Villages inKolhapurNMRNMRKamptee Tahsil inNMRKamptee Tahsil in		351	62	40	1565
CHOPDA MUNICIPAL COUNCIL COUNCIL COUNCIL COUNCIL COUNCIL COUNCIL Corporation KAGAL MUNICIPAL COUNCIL NMR NMR	135	400	100	42	1789
	Construction of 135 EWS Dus under PMAY Scheme for Vertical -IV (BLC) at various location of Village Chopda, District Jalgaon	Construction of 400 EWS Dus under PMAY Scheme for Vertical -IV (BLC) at various location of Village Amalner, District Jalgaon	Construction of 100 EWS houses at various locations under BLC in Kolhapur muncipal Limit.	Construction of 42 EWS Dus under PMAY Scheme for Vertical -IV (BLC) at various location of Village Kagal, District Kolhapur	Construction of 1789 EWS houses at various Villages in Kamptee Tahsil in NMR
9 10 10 10 10 10	CHOPDA MUNICIPAL COUNCIL	AMALNER MUNICIPAL COUNCIL	Kolhapur Municipal Corporation	KAGAL MUNICIPAL COUNCIL	NMR.
	6	10	11	12	13

220.2	73.2	7.2	31.2	2913	352.8	1043
2060.830	685.070	67.380	292.000	27262.450	3301.820	9765.070
1143.33	380.07	37.38	162.00	15124.95	1831.82	5417.57
0.00	0.00	0.00	0.00	0.00	0.00	0.00
367.00	122.00	12.00	52.00	4855.00	588.00	1739.00
550.50	183.00	18.00	78.00	7282.50	882.00	2608.50
14	16	0	-	213	137	137
31	12	0	ъ	342	37	37
322	94	12	46	4300	414	414
367	122	12	52	4855	588	1739
Construction of 367 EWS houses at various Villages in Parshioni Tahsil in NMR	Construction of 122 EWS houses at various Villages in Kalameshwar Tahsil in NMR	Construction of 12 EWS houses at various Villages in Saoner Tahsil in NMR	Construction of 52 EWS houses at various Villages inKuhi Tahsil in NMR	Construction of 4855 EWS houses at various Villages in Mouda Tahsil in NMR	Construction of 588 EWS houses at various Villages iin Hingna Tahsil in NMR	Construction of 1739 EWS houses at various Villages in Nagpur-NMRDA (Rural) Tahsil in
NMR	NMR	NMIR	NMR	NMR	NMN NDN	NMR
14	15	16	17	1 20 20	19	20

	306	180	152.4	87	48
	2176.553	1870.540	1582.600	879.420	500.670
	901.55	1120.54	947.60	516.92	300.67
	0.00	0	0.00	0	0
	510.00	300.00	254.00	145.00	80.00
	765.00	450.00	381.00	217.50	120.00
	15	63	40	13	Q
	132	24	27	32	14
	363	213	187	100	60
	510	300	254	145	80
NMR	Construction of 510 EWS houses at various locationsunder BLC in Nagpur Municipal Corporation Limit.	Construction of 300 EWS Dus in various locations in Taloda Municipal Council limits District Nandurbar	Construction of 254EWS Dus in various locations in Manmad Municipal Council limits.	Construction of 145 EWS houses at various locations under BLC in Sinnar Municipal Council Limit District Nashik	Construction of 80 EWS Dus under PMAY Scheme for Vertical -IV (BLC) at various location of Village Dindori, District Nashik
	Nagpur Municipal Corporation (DPR NO 2)	Taloda Municipal Council	Manmad Municipal Council (DPR NO 2)	Sinnær Municipal Council	DINDORI NAGAR PANCHAYAT
	21	22	23	24	25

36.6	11.4	375.6	447	35.4	1081
388.570	103.860	3499.480	4164.710	329.820	10073.580
236.07	56.36	1934.48	2302.21	182.32	5568.58
0.00	0	0.00	0.00	0.00	0.00
61.00	19.00	626.00	745.00	59.00	1802.00
91.50	28.50	939.00	1117.50	88.50	2703.00
0	19	£	4	0	13
15	0	32	4 4	0	50
46	0	591	727	59	1739
61	19	626	745	59	1802
Construction of 61 EWS Dus in various locations in Igatpuri Municipal Council limit District Nashik	Construction of 19 Dus under BLC component of PMAY (U) at Talasari Nagar Panchayat, Dist. Palghar	Construction of 626 EWS houses at various Villages in Haveli Taluka , Pune	Dist. Construction of 745 EWS houses at various Villages in Purandar Taluka,	Pune Dist. Construction of 59 EWS houses at various Villages in MULSHI Taluka ,	Pune Dist. Construction of 1802 EWS houses at various Villages in VELHE Taluka , Pune Dist.
Igatpuri Municipal Council	Talasari Nagar Panchayat	PMRDA (DPR No 2)	PMRDA (DPR No 3)	PMRDA (DPR No 4)	PMRDA (DPR No 5)
26	27	28	29	30	31
L					

49.8	272.4	60	06	11,373.00
512.07	2815.030	485.147	728.126	106,228.944
304.57	1611.37	235.15	353.13	58,718.898
0.00	68.66	0.00	0.00	122.55
83.00	454.00	100.00	150.00	18,955.00
124.50	681.00	150.00	225.00	28,432.50
	20	1	5	
v	100	٢	11	
76	302	92	137	
83	454	100	150	18,955
Construction of 83 EWS houses at various locationsunder BLC in Khanapur Nagar Panchayat	Construction of 454EWS houses at various locationsunder BLC in Islampur Municipal Limit.	Construction of 100 EWS houses at various locationsunder BLC in Risod Municipal Limit.	Construction of 150 EWS houses at various locationsunder BLC in Risod Municipal Limit.	Total
Khanapur Nagar Panchayat	Islampur Nagar Parishad (DPR NO 4)	Risod Nagar Parishad (DPR NO 1)	Risod Nagar Parishad (DPR NO 2)	
32	33	34	35	

m 3

(Rs. in lakh)	1 st instalment of Central Assistance (50%)		422.42	339.275	761.695
	Admissible Central Assistance as per revised	operational guidelines of DHP, 2018	844.84	678.55	1,523.39
	Total Project Cost	Rs.	844.84	678.55	1,523.39
	No. of Dwelling Units		40	40	80
	Project Name		Demonstration Housing Project Using New/ Alternate Technology	Demonstration Housing Project Using New/ Alternate Technology	
	Project		Demon Project Alterna	Demon Project Alterna	Total
	Town		Agartala	Haryana Panchkula	To
	State		Tripura (West)	Haryana	
	S. No.		-	61	

Anneuxre XII: Brief details of DHP proposals submitted by the State Govts. of Haryana and Tripura

- Andrew M

	Name of City/Town nini					MILICAULE IN DECAUS OF DETIRATION PROCESSIICALE AND CERTICAL ANSOLVERING OF (DAUTACHAL FLAUCSH)	(
	me of City/Town						Central	
			No. of Benefi	No. of Beneficiaries (Demand Assessment)	Assessment)		assistance proposed (Rs.	State Share(Rs. Cr)
		Total	ISSR	CLSS	AHP	BLC	Cr)	
		90	0	24	0	66	1.63	0.00
2 Hawai	41	58	0	0	0	58	0.87	0.00
3 Itanagar	ชละ	1010	0	167	0	843	17.10	0.00
4 Kimin	u	198	0	16	0	107	4.04	0.00
5 Naha	Naharlagun	1918	0	360	0	1558	32.98	0.00
6 Pasighat	hät	119	0	15	0	104	1.96	00.0
7 Seppa	v	351	0	152	0	276	6.14	00.0
8 Tezu		83	0	38	0	45	1.69	0.00
9 Yingkiong	kiong	212	0	112	0	100	4.49	0.00
Total	1	4039	0	882	0	3157	70.90	0

HFAPoAs for 8 States/UT viz. Arunachal Pradesh, Andaman & Nicobar Islands, Bihar, Gujarat, Iharkhand. Manipur, Puniab and Nagaland. Annexure XIII:

Annexure AA: Phasing of Demand (Arunachal Pradesh)

S. No.	Name of Cities	2015-16	2016-17	2017-18	2018-19	2019-20	2020-21	2021-22	Total
1	Anini	0	0	0	06	0	0	0	90
2	Hawai	0	0	0	58	0	0	0	58
3	Itanagar	0	0	0	1010	0	0	0	1010
4	Kimin	0	0	0	198	0	0	0	198
5	Naharlagun	0	0	0	1918	0	0	0	1918
6	Pasighat	0	0	0	119	0	0	0	119
7	Seppa	0	0	0	351	0	0	0	351
8	Tezu	0	0	0	83	0	0	0	83



							-	-	-
6	Yingkiong	0	0	0	212	0	0	0	212
	Total	0	0	0	4039	0	0	0	4039
	L Utal	,							

	V	Annevure B: Details	ils of Demand /	of Demand Assessment and Central Assistance of (Bihar)	Central Assista	nce of (Bihar)		
			No. of Benefic	No. of Beneficiaries (Demand Assessment)	Assessment)		Central assistance proposed (Rs.	State Share
$S.N_0$	Name of City/Town						Cr)	(Rs. Cr)
		Total	ISSR	CLSS	AHP	BLC		
	Araria	1960	0	0	563	7397	119.40	39.81
CI	Bagaha	11576	0	81	5,146	6349	174.59	57.48
6	Banmankhi	4387	0	0	205	4182	65.82	21.94
4		2300	0	66	1,566	635	35.65	11.01
ŝ	Arwal	3339	0	148	862	2329	51.81	15.95
9	1	4094	0	17	791	3286	61.60	20.38
7		955	0	282	484	189	17.62	3.37
œ	-	3677	0	271	715	2691	58.32	17.03
6	-	2193	0	2	161	2030	32.92	9.65
10		2987	0	58	949	1980	45.49	14.63
11	Dehri	4646	1882	453	1100	1211	65.58	20.97
12	1	1931	0	191	534	1206	31.20	8.67
13	1	1210	0	75	646	489	19.03	5.68
14	1	1313	0	187	374	752	21.88	5.61
15		1479	0	117	46	1316	23.55	6.03
16		1755	0	156	561	1038	28.15	7.89



17 N ⁸	Naugachhia	3976	0	1101	358	2517	17	72.52	14.38	
18 Piro	ro	1679	0	57	422	12	1200	25.85	8.11	
19 Bil	Bikram	1303	0	0	0	13	1303	19.55	6.52	
Tc	Total	62760	1882	3,295	15,483	42,100	00	970.53	295.06	
										1
Annexure BE	Annexure BB: Phasing of Demand (Bihar)	ihar)								
S.No.	Name of Cities	2015-16	2016-17	2017-18	2018-19	2019-20	2020-21	2021-22	Total	
1	Araria	215	1698	2599	2496	952	0	0		7960
6	Bagaha	152	0	0	98	11326	0	0	1	11576
3	Banmankhi	0	875	3007	258	247	0	0		4387
4	Arrah	0	107	162	2031	0	0	0		2300
5	Arval	0	474	0	2865	0	0	0		3339
6	Balia	211	0	1219	2421	243	0	0		+004
7	Bhabhua	0	53	0	902	0	0	0		955
8	Bihat	375	0	1172	2130	0	0	0		3677
6	Bikramganj	0	758	0	1435	0	0	0		2193
10	Bodhgaya	110	627	0	2250	0	0	0		2987
11	Dehri	0	68	0	4578	0	0	0		4646
12	Dumraon	500	0	387	1044	0	0	0		1931
13	Koilwar	0	103	331	130	646	0	0		1210
14	Makhdumpur	294	0	0	1019	0	0	0		1313
15	Mohania	0	158	0	1321	0	0	0		1479
16	Nabinagar	305	0	0	1450	0	0	0		1755
17	Naugachhia	636	0	0	3340	0	0	0		3976
18	Piro	500	0	0	1179	0	0	0		1679
19	Bikram	0	974	0	110	110	109	0		1303
	Total	3,298	5,895	8,877	31,057	13,524	109	0		62,760

A and the

	Annex	Annexure C: Details of I	etails of Demand Assessment and Central Assistance (Gujarat)	ient and Cer	itral Assistanc	e (Gujarat)		
S.No	Name of City/Town		No. of Beneficiaries (Demand Assessment)	s (Demand 1	Assessment)		Central Assistance (Rs. Crore)	State Share (Rs. Crore)
		Total	ISSR	CLSS	AHP	BLC		
	Amod	1264	431	45	231	557	17.33	22.18
C1	Anklav	2241	148	398	663	1032	37.53	42.65
	Babra	825	56	0	706	63	12.10	25.36
4	Bagasara	2095	0	806	813	476	40.86	36.46
5	Balasinor	3168	15	333	787	2033	51.34	51.86
6	Bareja	1670	379	16	832	443	23.34	20.90
7	Barwala	2000	295	135	244	1326	30.10	33.06
œ	Bayad	1457	69	1	1316	71	21.52	51.62
6	Bhabhar	1953	36	61	1189	667	29.83	44.13
10	Bhachau	4454	3650	49	695	09	49.13	66.38
11	Bharuch	11821	6299	2200	3078	244	171.56	211.81
12	Bhuj	15730	13978	108	1606	38	167.32	234.52
13	Boriavi	2039	877	418	127	617	31.09	20.85
14	Chaklasi	4753	3287	33	39	1394	55.25	86.94
15	Chalala	1712	286	388	958	80	28.79	34.05
16	Dakor	920	35	128	286	471	15.12	15.89
17	Dehgam	6739	5054	93	1528	64	76.90	100.01
18	Devgadh Baria	2096	0	219	649	1228	34.00	46.47
19	Dhandhuka	2647	485	400	706	1056	41.96	38.34
20	Dhanera	2921	345	244	695	1637	44.94	47.92
21	Dhrol	1267	374	155	544	194	18.95	26.45
22	Halwad	713	216	339	6	149	13.58	4.18
23	İdar	4649	0	2595	312	1742	100.10	40.73
24	Jafrabad	2087	0	12	1208	867	31.45	34.83



25	Jamjodhpur	1159	286	6	853	14	16.03	17.37
26	Jasdan	1745	201	234	845	465	27.91	27.50
27	Kalavad	1331	731	4	476	120	16.36	32.24
28	Kanjari	3042	230	833	831	1148	54.23	50.49
29	Kathlal	2356	427	131	1461	337	34.74	51.74
30	Khambhalia	3275	2348	19	896	12	37.61	49.26
31	Kheda	1906	1	521	437	947	34.68	25.70
32	Khedbhrahma	1557	93	433	344	687	27.96	18.10
33	Kheralu	3870	107	67	2681	1015	58.30	118.72
34	Lathi	1323	53	112	984	174	20.89	36.89
35	I unawada	2459	558	897	46	958	44.59	25.28
36	Mahemdabad	2657	295	312	352	1698	42.03	41.33
37	Mahudha	2863	38	812	1297	716	52.26	56.21
38	Manavadar	1699	0	213	1401	85	27.98	48.40
39	Mandvi (Kutch)	2269	506	400	1031	332	34.41	34.44
40	Mansa	3661	2500	119	809	233	43.81	54.30
41	Modasa	5604	1723	2400	575	906	103.53	45.75
42	Ode	1140	76	309	556	199	20.34	22.77
43	Padra	1328	423	104	649	152	19.02	27.73
44	Pethapur	1301	0	222	886	193	22.11	31.51
45	Porbandar	11299	1767	578	8326	628	167.41	266.98
46	Prantij	3263	73	0	2357	833	48.58	93.63
47	Rajpipla	2273	268	330	713	962	36.62	38.30
48	Rajula	1593	212	4	1206	171	22.88	47.85
49	Rapar	3091	2260	29	501	301	35.40	47.43
50	Salaya	515	126	47	309	33	7.64	13.70
51	Santrampur	2213	978	413	130	692	33.14	17.45
52	Saputara	375	304	8	11	52	4.20	0.00
53	Savli	1257	93	50	297	817	18.98	21.68

they are the

\backslash
\sim
2
Ø

7Barwala8Bayad9BhabharMinutes of the 44 CSMC/28.06.2019

÷

66	Vanthali	1140	76	1001	C1V	CC	10'01	10.02
67	Vijabur	3061	0	1693	633	735	65.72	32.74
89	Visavadar	1079	16	101	962	0	17.29	25.11
3	Total	178810	56794	22940	59954	39122	2664.80	3153.92
Annes	Annexure CC: Year-Wise Phasing of Beneficiaries (Gujarat)	eneficiaries (Guja	ırat)					
S.No.	Name of Cities	2016-17	2017-18	2018-19	2019-20	2020-21	2021-22	Total
	Anklav	1	0	1236	1005	0	0	2241
61	Amod	343	490	0	0	431	0	1,264
9	Babra	0	0	224	368	233	0	825
4	Bacasara	0	0	0	764	771	560	2095
5	Balasinor	0	1,619	747	285	295	222	3,168
0	Bareja		0	825	429	208	208	1670
7	Barwala	0	1,326	379	0	295	0	2,000
œ	Bayad	1	1	517	374	565	0	1457
0	Bhabhar	I	0	873	856	224	0	1953

ת 14	Shaheta	2378	493	191	1510	184	35.44	66.14
55	Sikka	1825	344	523	520	438	31.77	33.80
56	Soilitra	1255	60	223	318	654	21.13	22.96
57	Sutrabara	787	67	11	423	286	11.60	19.94
58	Talod	1406	0	42	006	464	21.58	26.97
59	Tarsadi	1180	479	66	36	566	16.46	10.00
60	Tharad	2703	1668	134	366	535	33.77	40.77
61	Thasara	1033	0	165	751	117	17.43	24.94
62	Umbergaon	1668	0	15	624	1029	25.20	38.99
63	Umreth	1919	11	180	309	1419	30.84	34.10
64	Vaciali	1916	632	209	27	1048	28.03	23.16
65	Vadnagar	1815	0	411	1181	223	32.03	24.40
66	Vanthali	1140	32	160	913	35	18.81	28.67
67	Vijabur	3061	0	1693	633	735	65.72	32.74
68	Visavadar	1079	16	101	962	0	17.29	25.11
	Total	178810	56794	22940	59954	39122	2664.80	3153.92

4,454	11,821	15,730	2039	4,753	1712	920	6,739	2,096	2,647	2,921	1267	713	4,649	2087	1,159	1745	1331	3042	2356	3,275	1,906	1,557	3870	1323	2,459	2,657	2863
0	0	3,250	0	0	279	0	2,454	0	0	0	143	0	0	519	0	427	293	209	415	0	0	0	618	141	0	0	0
0	166	2,591	165	1,765	257	35	1,378	516	342	545	296	0	606	519	0	444	338	208	303	1,162	0	93	633	370	211	128	657
2,057	1,440	5,188	816	1,928	623	0	1,341	0	0	417	450	320	1,012	519	0	432	368	1189	842	1,061	214	176	1235	396	0	519	1078
2,394	3,199	4,701	1058	1,060	553	265	1,566	687	568	666	378	394	1,148	530	1,159	442	332	1436	796	1,052	620	511	1384	416	808	831	1128
4	3,838	0	0	0	0	620	0	893	1,737	960	0	0	1,883	0	0	0	0	0	0	0	1,072	777	0	0	1,440	1,179	0
0	3,178	0	1	0	0	0	0	0	0	0	0	0	0	0	0	0	0	I	-	0	0	0		0	0	0	
Bhachau	Bharuch	Bhuj	Boriavi	Chaklasi	Chalala	Dakor	Dehgam	Devgadh Baria	Dhandhuka	Dhanera	Dhrol	Halwad	Idar	Jafrabad	Jamjodhpur	Jasdan	Kalavad	Kanjari	Kathlal	Khambhalia	Kheda	Khedbhrahma	IXheralu	Lathi	Lunawada	Mahemdabad	Mahudha
10	11	12	13	1+	15	16	17	18	19	20	21	22	23	24	25	26	27	28	29	30	31	32	33	34	35	36	37



1699	2269	3,661	5,604	1140	1328	1301	11299	3263	2,273	1593	3,091	515	2213	375	1,257	2378	1825	1255	787	1,406	1180	2,703	1033	1668	1,919	1916	1815
0	0	1,127	1,336	0	0	0	2872	568	0	114	311	25	0	0	0	0	241	0	52	250	0	676	0	0	0	0	0
493	196	324	1,330	0	122	0	2862	663	420	344	922	40	240	0	93	646	630	0	282	446	165	1,358	0	178	0	113	110
442	1052	990	1,132	334	169	452	2160	1067	300	438	1,015	201	906	0	65	854	501	327	238	204	500	0	378	879	320	678	848
764	1021	1,220	736	806	1037	849	3405	965	509	697	842	249	1067	375	563	878	453	928	215	143	515	6	655	611	491	1125	857
0	0	0	1,070	0	0	0	0	0	1,044	0	0	0	0	0	536	0	0	0	0	363	0	663	0	0	1,108	0	0
0	0	0	0	1	0	1	0	1	0	0	0	0	I	0	0	E	0		0	0	0	0	1	0	0	£	0
Manavadar	Mandvi (Kutch)	Mansa	Modasa	Ode	Padra	Pethapur	Porbandar	Prantij	Raipipla	Raiula	Rapar	Salava	Santrampur	Saputara	Savli	Shahera	Sikka	Sojitra	Sutrapara	Talod	Tarsadi	1 Tharad	Thasra	Umbergaon	l imreth	Vadali .	Vadnagar
38	39	9	17	+2 12	43	44	45	46	47	48	49	50	51	52	53	54	55	56	57	58	59	09	61	62	63	64	65



					100	4/4	>	0411
67	Vijapur	0	857	871	500	833	0	3,061
68	Visavadar	0	0	402	288	389	0	1079
	Total	3521	23,480	58,968	45,291	30,241	17,310	178,810
		Annexu	Annexure D: Vertical wise Demand (Jharkhand)	ise Demand (J	harkhand)			
5		T	Total Demand - Vertical Wise	Jertical Wise		F	Total GoI	Total State
No	Name of the ULBs	ISSR Units	CLSS Units	AHP Units	BLC Units	Demand	Share (Rs. In Cr.)	Share Rs. In crore
-	Bhisrampur	276	50	66	3387	3779	55.88	30.1475
C1	Bundu	47	0	84	510	641	9.38	5.135
3	Grawha	160	10	427	2337	2934	43.325	23.6625
+	Gumla	73	0	1167	3969	5209	77.77	42.1675
S.	Hazari Bagh	220	0	1008	3547	4775	70.525	38.8825
9	Huaasinabad	299	0	0	1633	1932	27.485	15.2375
-	khuntnu	417	210	10	1510	2147	32.535	21.16
8	Koderma	205		86	1100	1391	19.84	11.16
6	Latehar	820	0	0	1450	2270	29.95	19.075
10	Loharada	137	1	403	4418	4959	73.7115	38.5615
11	Manjhiyan	0	0	0	1692	1692	25.38	12.69
12	Medinagar	680	2896	200	420	4196	92.844	88.694
13	Nagar Utari	0	0	0	2007	2007	30.105	15.0525
11	Phusro	4321	8	272	246	4847	51.192	47.987
15	Simdega .	0	0	512	1982	2494	37.41	19.985
	Total	7655	3175	4235	30208	45273	677.3325	429.5975

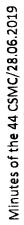
(Mart of)

Vanthali

3,061

D)								
Sl. No	Name of ULBs	2015-16	2016-17	2017-18	2018 - 19	2019- 20	2020- 21	2021-22	Total
1	Bhisrampur	140	697	1415	1527	0	0	0	3779
2	Bundu	102	224	315	0	0	0	0	641
6	Grawha	157	1515	1195	67	0	0	0	2934
4	Gumla	175	1170	2697	1167	0	0	0	5209
2	Hazari Baçh	447	1635	2225	468	0	0	0	4775
0	[] Juaasinabad	95	514	543	780	0	0	0	1932
2	khuntnu	121	1018	1008	0	0	0	0	2147
x	Koderma.	94	576	516	205	0	0	0	1391
6	Latehar	112	932	1226	0	0	0	0	2270
10	Loharada	186	3010	1763	0	0	0	0	4959
11	Manihivan	62	1130	500	0	0	0	0	1692
12	Medinagar	151	1730	2093	222	0	0	0	4196
13	Nagar Utari	21	53	1933	0	0	0	0	2007
14	Phusro	105	134	521	1797	0	856	571	4847
15	Simdega	177	1243	1074		0			2494
	Total	2145	15581	19024	6233	0	856	571	45273

Annexure DD: Phasing Plan of the Demand(Jharkhand)



A.

	AN	NEXURE E:	Details of Dem	and Assessment	and Central A	ANNEXURE E: Details of Demand Assessment and Central Assistance of Manipur	ur	
S. No	Name of City/Town		No. of Bene	No. of Beneficiaries (Demand Assessment)	nd Assessmen		Central assistance proposed	State Share (Rs.
		Total	ISSR	CLSS	AHP	BLC	(Rs. Cr)	CI)
-1	Andro	536	0	39	0	497	8.22	0.00
2	Bishnupur	1287	0	252	0	1035	20.44	0.00
3	Heirok	286	0	64	0	222	4.58	0.00
4	Jiribam	515	0	166	0	349	8.47	0.00
'n	Kakching Khunou	802	0	46	0	756	12.24	0.00
9	Kaching Town	1765	0	246	0	1519	27.58	0.00
2	Kumbi	1560	0	194	0	1366	24.27	0.00
∞	Kwakta	889	0	4	0	885	13.35	00.0
6	Lamlai	616	0	24	0	592	9.35	00.0
1()	Lamsang	1136	0	281	0	855	18.30	0.00
11	Lilong IW	1442	0	236	0	1206	22.69	00.0
12	Lilong Thoubal	2591	0	388	0	2203	40.61	0.00
13	Mayang Imphal Tow	2103	0	376	0	1727	33.24	0.00
14	Moirang	2951	0	824	0	2127	47.97	0.00
15	Nambol	1947	0	617	0	1330	31.98	0.00
16	Ningthoukhong	1569	0	253	0	1316	24.67	00.0
17	Oinam	878	0	48	0	830	13.39	0.00
18	Samurou	1376	0	140	0	1236	21.27	0.00
19	Sekmai	394	0	9	0	385	5.95	0.00
20	Shikhong Sekmai	750	0	16	0	734	11.32	0.00

the

21	21 Supru	479	0	112	0	367	7.69	0.00
12	Thongkhong	1987	0	198	0	1789	30.70	0.00
23	23 Thoubal	3684	0	757	0	2927	58.67	0.00
24	Wamgjing Lamding	945	0	234	0	711	15.23	0.00
25	25 Wangoi	1300	0	59	0	1241	19.77	0.00
26	26 Yairipok	807	0	76	0	731	12.45	0.00
27	Imphal	17568	0	3853	0	13715	280.47	0.00
	Total	52,163	0	9512	0	42,651	824.87	0

Annexure EE: Phasing of Demand Manipur

•

S.No.	Name of Cities	2015-16	2016-17	2017-18	2018-19	2019-20	2020-21	2021-22	Total
1	Andro	0	0	536	0	0	0	0	536
5	Bishnupur	0	1287	0	0	0	0	0	1287
3	Heirok	0	286	0	0	0	0	0	286
4	liribam	0	515	0	0	0	0	0	515
20	Kakching Khunou	0	802	0	0	0	0	0	802
9	Kaching Town	0	1765	0	0	0	C	0	1765
2	Kumbi	0	0	1560	0	0	0	0	1560
x	Kwakta	0	0	889	0	0	0	0	889
6	I.amlai	0	0	616	0	0	0	0	616
10	Lamsang	0	1136	0	0	0	0	0	1136
11	Lilong IW	0	1442	0	0	0	0		1442
12	Lilong Thoubal	0	0	0	2591	0	C	0	2591
13	Mayang Imphal Tow	0	0	2103	0	0	0	0	2103
14	Moirang	0	2951	0	0	0	0	0	2951
15	Nambol	0	1947	0	0	0	0	0	1947



1569	878	1376	394	750	479	1987	3684	945	1300	807	17568	52,163
0	0	C) C	0	0	0	0	0	0	C	0	0
0	0	C) O	0	0	0	0	0	0	0	0	0
0	0	0	0	0	0	0	0	0	0	0	0	0
0	0	0	394	0	0	0	0	0	0	0	17568	20,553
0	878	0	0	750	0	1987	0	0	1300	807	0	11426
1569	0	1376	0	0	479	0	3684	945	0	0	0	20,184
0	0	0	0	0	0	0	0	0	0	0	0	0
Ningthoukhong	Oinam	Samurou	Sekmai	Shikhong Sekmai	Sugnu	Thongkhong	Thoubal	Wamgjing Lamding	Wangoi	Yairipok	Imphal	Total
16	17	18	19	2()	21	22	23	21 42	25	26	27	

Annexure F: Details of Demand Assessment and Central Assistance (Punjab)

				(an (m +) announce -	(cm (
		No. of Beneficiaries (Demand Assessment)	iaries (Dema	nd Assessmen	lt)			Central Assistance	5
S.No	Name of City/Town	ISSR	CLSS	AHP	BLC (N)	BLC (N) BLC (E) Total	Total	proposed (Rs. Lakh)	State Share (Rs. Lakh)
	Adampur	0	3	138	173	5	319	476.93	474.50
CI	. \jnala	0	24	377	887	21	1309	1962.28	870.50
6	Mawalpur	0	3	209	98	0	310	466.35	770.75
+	Badhni Kalan	0	400	55	159	4	618	1104.87	193.50
<u>،</u>	Bagha Purana	0	563	40	185	2	790	1437.27	158.75



1062.75	483.75	287.50	83.75	604.00	1390.25	451.25	87.50	266.50	679.50	310.75	122.50	33.25	104.25	649.25	515.00	916.25	50.75	1017.00	2640.25	1231.25	315.50	847.50	235.00
1703.35	322.35	276.73	182.16	423.95	624.00	351.08	515.64	467.74	449.37	366.61	377.70	92.46	357.24	585.70	995.08	9524.43	162.61	2013.05	1454.25	743.70	1270.49	506.78	619.69
1219	214	183	122	282	416	234	363	292	300	247	252	63	236	388	666	5546	110	1390	965	494	856	341	414
239	0	2	2	3	0	4	51	8	2	14	18	7	7	2	59	33	10	135	0	0	60	6	8
711	45	100	95	76	26	110	305	76	93	103	130	43	132	167	230	2405	83	933	151	80	707	105	55
251	166	74	25	198	390	115	5	133	204	123	84	6	82	208	317	391	12	311	799	408	50	227	345
18	3	2	0	5	0	5	2	75	1	2	20	4	15	11	60	2717	5	11	15	9	39	0	6
0	0	0	0	0	0	0	0	0	0	0	0	0	0	0	0	0	0	0	0	0	0	0	0
Batala	Begowal	Bhikhiwind	Bhogpur	Bhulath	Bilga	Dasua	Dera Baba Nanak	Dharamkot	Dhilwan	Dinanagar	Fatehgarh Churian	Gardhiwala	Garhshankar	Goraya	Gurdaspur	Guru Har Sahai	Hariana	Jandiala Guru	Kapurthala	Kartarpur	Khem Karan	Lohian Khass	Mahilpur
9	2	œ	6	10	11	12	13	14	15	16	17	18	19	20	21	22	23	24	25	26	27	28	29



\backslash
A
A
K.

30	Majitha	0	2	135	753	25	915	1359.38	544.50
31	Mehatpur	0	0	473	386	3	862	1291.62	1589.00
32	Mudki	0	50	264	120	5	439	678.44	738.75
33	Mukerian	0	18	118	165	17	318	475.05	405.00
34	Nadala	0	0	110	124	6	243	359.62	323.50
35	Nakodar	0	7	336	278	2	623	936.73	1074.50
36	Nihal Singh Wala	0	171	71	86	30	358	597.79	257.75
37	Nurmahal	0	1	224	209	7	441	657.81	678.50
38	Patti	0	258	430	496	22	1206	1911.80	1564.00
39	Qadian	0	2	74	190	51	317	447.50	325.00
()†	Raja Sansi	0	4	146	398	14	562	837.74	530.75
41	Ramdas	0	0	117	207	40	364	525.75	393.00
5 <u>+</u>	Rayya	0	5	347	291	24	667	990.27	455.25
43	Shahkot	0	14	224	102	4	344	520.30	550.50
7	Sham Chaurasi	0	3	17	96	18	134	193.01	76.50
- <u>1</u> 5	Sri Hargobindpur	0	1	100	98	34	233	329.12	399.50
46	Sultanpur	0	4	226	251	5	486	728.58	850.25
47	Talwandi Bhai	0	124	85	297	10	516	824.48	303.00
48	Talwara	0	4	223	67	9	300	448.99	766.75
49	Tarn Taran	0	88	402	1884	286	2660	3876.27	1592.25
50	Utmar Tanda	0	4	123	50	1	178	268.34	458.75
51	Anandpur Sahib	0	818	175	539	2	1534	2667.85	704.75
52	Balachaur	0	21	240	277	9	547	825.49	913.00
53	Banga	0	10	58	241	9	315	473.58	187.75

54	Chamkaur Sahib	0	96	164	159	20	439	692.21	534.75
55	Kharar	0	981	1491	773	103	3348	5414.03	568.25
56	Makhu	0	1	162	136	3	302	451.94	79.00
57	Morinda	0	298	175	349	30	852	1395.99	597.25
58	Nawanshahr	0	57	667	117	2	848	1294.30	2268.00
59	Pathankot	0	905	2188	1334	17	4444	7064.24	1271.00
60	Rahon	0	4	73	28	9	114	167.39	183.25
61	Abohar	0	2472	1,279	272	742	4765	8260.00	4482.00
62	Ahmedgarh	0	122	317	300	68	807	1265.00	754.00
63	Atmargarh	0	284	3	165	7	459	816.00	53.00
64	Amloh	0	303	103	190	57	653	1116.00	306.00
65	Arniwala Sheikh Subhan	0	259	85	131	80	555	949.00	340.00
66	Balian Wali	0	38	32	131	168	369	571.00	153.00
67	Bareta	0	663	27	243	203	1136	2002.00	61.00
89	Bariwala	0	204	14	35	77	330	587.00	46.00
69	13arnala	0	5127	216	74	225	5642	10770.00	746.00
70	Bassi Pathana	0	689	56	197	48	990	1795.00	259.00
71	131hadaur	0	1034	24	244	205	1507	2726.00	117.00
72	Bhadson	0	37	96	228	181	542	830.00	241.00
73	Bhagta Bhai Ka	0	387	1	483	270	1141	1886.00	125.00
74	Bhairupa	0	403	24	145	242	814	1402.00	36.00
75	Bhawanigarh	0	897	59	133	165	1254	2285.00	195.00
76	Bhikhi	0	961	47	245	220	1473	2642.00	151.00
77	Boha	0	735	16	419	196	1366	2380,00	154,00
78	Budhlada	0	3986	1	499	264	4750	8919.00	129.00
79	Chaoke	0	375	0	73	155	603	1073.00	18.00
80	Dirba	0	1535	251	26	10	1893	3530.00	714.00
		F							



439.00	128.00	55.00	2116.00	30.00	86.00	975.00	86.00	90.00	88.00	528.00	2731.00	29.00	77.00	44.00	67.00	111.00	61.00	24.00	28.00	45.00	98.00	34.00	1043.00	173.00
658.00	1313.00	700.00	4801.00	1947.00	1278.00	3573.00	1278.00	1010.00	489.00	857.00	2705.00	722.00	780.00	862.00	1098.00	6973.00	1625.00	269.00	760.00	432.00	2576.00	357.00	1886.00	14130.00
428	793	463	2756	1074	684	2138	684	648	296	513	1644	392	487	561	621	3721	902	166	460	242	1465	212	1074	7317
159	203	370	450	104	71	103	71	251	14	74	148	59	166	327	136	65	38	34	222	22	146	114	11	128
44	301	71	243	120	28	104	28	300	155	88	197	27	201	175	104	412	244	62	81	59	392	0	138	135
190	14	10	581	104	24	1,117	24	12	28	157	769	6	6	14	11	151	15	œ	2	8	87	12	315	45
35	275	12	1482	746	561	814	561	85	66	194	530	297	111	45	370	3093	605	45	155	153	840	86	610	7009
0	0	0	0	0	0	0	0	0	0	0	0	0	0	0	0	0	0	0	0	0	0	0	0	0
Doraha	Ghagga	Ghanaur	Gidderbaha	Goniana	I landiaya	Jayraon	Jaitu	Joga	Khamanon	Khanauri	Khanna	Kot Fatta	Kot Shamir	Kotha Guru	Lehra Mohabbat	Lehragaga	Longowal	Nfalaud	Maluka	Mandi Kalan	Maur	Mehraj :	Moonak	Muktsar
81	82	83 (84	85 (86 1	87 J	88	89	90	91 I	92 1	93 I	94	95 1	96 I	97 I	98]	99	100	101	102	103 1	104	105 1



108 Patran 0 109 Payal 0 110 Raikot 0 111 Raman 0 111 Raman 0 112 Rampura Phul 0 113 Sahnewal 0 114 Sannana 0 115 Sannrala 0 116 Sangat 0 117 Sangat 0 118 Sunam 0 117 Sangat 0 118 Sunam 0 110 Telunoti Sabo 0	0 463	55	45 26	589	1092.00	11.00
PayalPayalRaikotRamanRampura PinulSahnewalSannanaSannanaSannanaSannalaSangatSangrurSunamSunam	0 1517	164	89 41	1811	3399.00	637.00
Raikot Raman Rampura Phul Sahnewal Sannana Sannala Sangat Sangrur Sangrur Sunam	0 53	52	44 21	170	279.00	180.00
Raman Rampura Pinul Salnnewal Sannana Sannala Sangat Sangrur Sangrur Sunam	0 333	150	43 137	663	1144.00	465.00
Rampura Phul Salmewal Sannana Samrala Sangat Sangrur Sunam	0 613	125	198 155	1091	1912.00	50.00
Sahnewal Samana Samrala Sangat Sangrur Sunam	0 2519	174	106 137	2936	5538.00	158.00
Satthana Samtala Sangat Sangrur Sunam	0 12	62	393 140	607	916.00	252.00
Samrala Sangat Sangrur Sunam Tahuandi Saho	0 365	205	827 238	1635	2617.00	724.00
Sangat Sangrur Sunam Talurandi Saho	0 84	355	47 23	509	801.00	1212.00
Sangrur Sunam Talwandi Saho	0 821	89	48 33	991	1856.00	12.00
Sunam Talwandi Saho	0 3059	285	105 91	3540	6687.00	870.00
Talumandi Sabo	0 8593	122	260 274	9249	17740.00	305.00
	0 1246	74	265 182	1767	3211.00	66.00
120 Tapa 0	0 412	66	74 296	881	1507.00	360.00
TOTAL 0	0 67671	24520	30143 10763	133097	229277.5	62473.25

	Annexu	M_TRAT I T CAT_ M	Willicourt 1 1 1 rat - M 10 r Human of Structure				
S.No.	Name of Cities	2017-18	2018-19	2019-20	2020-21	2021-22	Total
1	Adampur	0	319	0	0	0	319
6	Ajnala	0	1309	0	0	0	1309
6	Alawalpur	0	310	0	0	0	310
4	Badhni Kalan	0	618	0	0	0	618
5	Bagha Purana	0	062	0	0	0	790
9	Batala	0	1219	0	0	0	1219
2	Begowal	0	214	0	0	0	214



• •

8	Bhikhiwind	0	183	0	0	0	183
6	Bhogpur	0	122	0	0	0	122
10	Bhulath	0	282	0	0	0	282
11	Bilga	0	416	0	0	0	416
12	Dasua	0	234	0	0	0	234
13	Dera Baba Nanak	0	363	0	0	. 0	363
14	Dharamkot	0	292	0	0	0	292
15	Dhilwan	0	300	0	0	0	300
16	Dinanagar	0	247	0	0	0	247
17	l'atehgarh Churian	0	252	0	0	0	252
18	Gardhiwala	0	63	0	0	0	63
19	Garhshankar	0	236	0	0	0	236
20	Goraya	0	388	0	0	0	388
21	Gurdaspur	0	666	0	0	0	666
22	Guru Har Sahai	0	5546	0	0	0	5546
23	Hariana	0	110	0	0	0	110
24	Jandiala Guru	0	1390	0	0	0	1390
25	Kapurthala	0	965	0	0	0	965
26	Kartarpur	0	494	0	0	0	494
27	Khem Karan	0	856	0	0	0	856
28	Lohian Khass	0	341	0	0	0	341
29	Mahilpur	0	414	0	0	0	414
30	Majitha	0	915	0	0	0	915
31	Mehatpur	0	862	0	0	0	862
nutes	Minutes of the 44 CSMC/28 06 2019						

And the

~ }
\propto
AL.
K

439	318	243	623	358	441	1206	317	562	364	667	344	134	233	486	516	300	2660	178	1534	547	315	439	3348	
0	0	0	0	0	0	0	0	0	0	0	0	0	0	0	0	0	0	0	0	0	0	0	0	
0	0	0	0	0	0	0	0	0	0	0	0	0	0	0	0	0	0	0	0	0	0	0	0	
0	0	0	0	0	0	0	0	0	0	0	0	0	0	0	0	0	0	0	0	0	0	0	0	
439	318	243	623	358	441	1206	317	562	364	667	344	134	233	486	516	300	2660	178	1534	547	315	439	3348	
0	0	0	0	0	0	0	0	0	0	0	0	0	0	0	0	0	0	0	0	0	0	0	0	
Mudki	Mukerian	Nadala	Nakodar	Nihal Singh Wala	Nurmahal	Patti	Qadian	Raja Sansi	Ramdas	Rayya	Shahkot	Sham Chaurasi	Sri Hargobindpur	Sultanpur	Talwandi Bhai	Talwara	Tarn Taran	Urmar Tanda	Anandpur Sahib	Balachaur	Banga	Chamkaur Sahib	Kharar	Minutes of the AA CSMAC/20 05 2010
32	33	34	35	36	37	38	39	40	41	42	43	44	-+5	46	47	48	49	50	51	52	53	54	55	Alputec

\backslash	
\mathcal{X}	
\sim	
Kar I	
Ø	

302	852	848	4444	114	4765	807	459	653	555	369	1136	330	5642	066	1507	542	1141	814	1254	1473	1366	4750	603	1893	428
0	0	0	0	0	0	0	0	0	0	0	0	0	0	0	0	0	0	0	0	0	0	0	0	0	0
0	0	0	0	0	0	0	0	0	0	0	0	0	0	0	0	0	0	0	0	0	0	0	0	0	0
0	0	0	0	0	0	0	0	0	0	0	0	0	0	0	0	0	0	0	0	0	0	0	0	0	0
302	852	848	4444	114	4765	807	459	653	555	369	1136	330	5642	066	1507	542	1141	814	1254	1473	1366	4750	603	1893	428
0	0	0	0	0	0	0	0	0	0	0	0	0	0	0	0	0	0	0	0	0	0	0	0	0	0
Makhu	Morinda	Nawanshahr	Pathankot	Rahon	Abohar	Ahmedgarh	Amargarh	Amloh	Arniwala Sheikh Subhan	Balian Wali	Bareta	Bariwala	Barnala	Bassi Pathana	Bhadaur	Bhadson	Bhagta Bhai Ka	Bhairupa	Bhawanigarh	Bhikhi	Boha	Budhlada	Chaoke	Dirba	Doraha
56	57	58	59	60	61	62	63	64	65	66	67	68	69	70	71	72	73	+7	75	76	77	78	79	80	81

÷

α	
Ľ	

	0
	0
	0
	0
	0
	0
	0
	0
	0
	0
	0
	0
	0
	0
	0
	0
	0
	0
	0
	0
	0
	0
0 0 0	0
0 0 0	0
0 0	0
	0
$1811 \qquad 0 \qquad 0 \qquad 0$	0



N N N N	Name of Citv/Town		No. of Bene:	No. of Beneficiaries (Demand Assessment)	nd Assessment	(Central Assistance proposed (Rs. Crore)
		ISSR	CLSS	AHP	BLC	Total	
	Kohima	0	1055	0	4237	5292	91.72
0	Shamator	0	149	0	755	904	15.30
3	Dimapur	0	1379	0	5,091	6470	113.18
4	Jalukie	0	134	0	644	778	13.24
5	Mokokchung	0	426	0	1,778	2204	38.04
9	Mon	0	253	0	1,588	1841	30.58
7	Wokha	0	250	0	2,091	2341	38.04

109	Payal	0	170	0	0	0	170
110	Raikot	0	663	0	0	0	663
111	Raman	0	1091	0	0	0	1091
112	Rampura Phul	0	2936	0	0	0	2936
113	Sahnewal	0	607	0	0	0	607
114	Samana	0	1635	0	0	0	1635
115	Satmrala	0	509	0	0	0	509
116	Sangat	0	991	0	0	0	991
117	Sangrur	0	3540	0	0	0	3540
118	Sunam	0	9249	0	0	0	9249
119	Talwandi Sabo	0	1767	0	0	0	1767
120	Tapa	0	881	0	0	0	881
	TOTAL	0	133097	0	0	0	133097

\mathbf{n}	
The second secon	
B	
Ø	

Kiphire	0	181	0	1,023	1204	20.18
Tuensang	0	422	0	2,022	2444	41.60
Longleng	0	137	0	664	801	13.62
Peren	0	94	0	521	615	10.32
	0	195	0	878	1073	18.38
Zunheboto	0	249	0	1,384	1633	27.41
Naginmora	0	63	0	769	832	13.22
Tseminyu	0	133	0	432	565	10.03
	0	54	0	669	723	11.48
Changtongya	0	39	0	703	742	11.59
Pfutsero	0	18	0	630	648	9.93
Bhandari	0	11	0	402	413	6.32
Chumukedima	0	18	0	2246	2264	34.17
	0	9	0	655	664	33.86
Noklak	0	17	0	1946	1963	74.58
Tobu	0	0	0	1,329	1329	19.94
Pungro	0	18	0	751	769	59.33
Tening	0	12	0	332	344	37.02
Meluri	0	12	0	869	881	45.08
East Dimapur	0	30	0	1,892	1922	108.48
Mangkolemba	0	12	0	732	744	43.02
Aboi	0	15	0	1,344	1359	60.21
Chozuba	0	20	0	573	593	62.00
Longkhim	0	10	0	474	484	33.81
Medziphema	0	146	0	481	627	397.04
Total	C	5561	U	30 905	AEA66	1617 60

S.No.	Name of Cities	2017-18	2018-19	2019-20
	Kohima	5292	0	0
61	.Aboi	0	0	1359
3	Bhandari	0	413	0
4	Changtongya	0	742	0
5	Chozuba	0	0	593
6	Chumukedima	0	2264	0
7	Dimapur	6470	0	0
8	East Dimapur	0	0	1922
6	Jalukie	778	0	0
10	Kiphire	1204	0	0
11	Longkhim	0	0	484
12	Longleng	778	0	0
13	Mangkolemba	0	0	744
+	Meluri	0	0	881
15	Mokokchung	2,204	0	0
16	Mon	1841	0	0
17	Naginmora	0	832	0
18	Noklak	0	0	1963
19	Peren	615	0	0
20	Pfutsero	0	648	0
21	Phek	1073	0	0
22	Pungro	0	0	692
23	Shatnator	904	0	0
24	Tening	0	0	344
25	Tizit	0	0	664

Annexure GG: Year-Wise Phasing of Beneficiaries (Nagaland)



0 1329	5K5 0		0	723 0	0			627 0	6814 11052	
0		0	2444	0	2 341		1633	0	27577	
	ngor	Tseminyu	Thensand	Tutting Tutting	uu 1 1	WOKNA	Zunheboto	Medzinhema	Total	Olai
ר ע	-+-	27	28	+-	-	00	31 2	۲ ۲		

