F. N-N-11011/70/2018-HFA-III-UD (E. File 9050903) Government of India Ministry of Housing & Urban Affairs

(HFA Directorate)

Nirman Bhawan, New Delhi, Dated: 24th October, 2018

OFFICE MEMORANDUM

Subject: Minutes of the 38th meeting of the Central Sanctioning and Monitoring Committee (CSMC) for Pradhan Mantri Awas Yojana (Urban) -Housing for All.

The undersigned is directed to forward herewith a copy of the minutes of the 38th meeting of the Central Sanctioning and Monitoring Committee (CSMC) for Pradhan Mantri Awas Yojana (Urban) -Housing for All Mission held on 26.09.2018 at New Delhi with Secretary, Ministry of Housing & Urban Affairs in chair, for information and necessary action.

Encl: As above

(Vinod Gupta)
Under Secretary to the Govi. of India
Tel: 011- 23062859

To,

Members of the CSMC as follows:

- 1. Secretary, Ministry of Housing & Urban Affairs, Nirman Bhavan, New Delhi
- 2. Secretary, Department of Expenditure, Ministry of Finance, North Block, New Delhi.
- 3. Secretary, Ministry of Social Justice and Empowerment Shastri Bhavan, New Delhi.
- 4. Secretary, Department of Health and Family Welfare, Nirman Bhawan, New Delhi.
- 5. Secretary, Department of Financial Services, Ministry of Finance.
- 6. Secretary, Ministry of Labour & Employment, Shram Shakti Bhawan, New Delhi
- 7. Secretary, Ministry of Minority Affairs, Paryavaran Bhawan, New Delhi
- 8. Addl. Secretary (Housing), M/o HUA, Nirman Bhawan, New Delhi
- 9. Joint Secretary (NULM-), MoHUA. Nirman Bhawan, New Delhi
- 10. Joint Secretary and Financial Adviser, Ministry of HUA, Nirman Bhavan, New Delhi.
- 11. Mission Director (Smart Cities), MoHUA.
- 12. Joint Secretary & Mission Director -in charge of HFA, MoHUA

Copy to:

- i. The Principal Secretary, Municipal Administration & UD, Govt of Andhra Pradesh, Room 105, L-Block AP Secretariat, Hyderabad, 500022
- ii. The Principal Secretary, Urban Development and Housing Department, State Government of Bihar, Vikash Bhavan, Mailey Road, New Sectt. Patna-15
- iii. The Principal Secretary, Depti of Urban Development, Govt. of Chhatisgarh. Block-D. 4th Floor, Nai Raipur 492002, Chhatisgarh.

- iv. The Additional Chief Secretary, Department of Housing & Urban Development, Government of Gujarat, 14th Block, 9th Floor, Sachivateya, Gandhinagar. 382010, Gujarat.
- v. The Principal Secretary (Urban Development & Environment), Government of Madhya Pradesh, Ballabh Bhawan, Mantralaya, Bhopal -462016.
- vi. The Principal Secretary (UD), Govt. of Manipur, Secretariat, Imphal 795001, Manipur.
- vii. The Director (Housing) Ex-officio Director (Housing) cum Joint Secretary to Govt. Housing and Urban Development Department, Government of Odisha, State Secretariat, Annex –B, Bhubaneswar-751001.
- viii. The Secretary to Government, H &UD Department, Govt. of Tamil Nadu, Secretariat, Chennai-09
- ix. The Principal Secretary, Urban Development Department, Government of Tripura, Agartala 799001
- x. The Secretary, Urban Development Government of UPNavchetna Kendra, 10, Ashoka Marg, Lucknow- 226001.
- xi. The Principal Secretary (Housing, Government of Maharashtra Room No 425, 4th Floor, Mantralaya, Mumbai-400032.

Copy also to:

- CCA, M/o (HUA)
- General Manager (Projects), HUDCO, India Habitat Centre, Lodhi Road, New Delhi 110003
- 3. Executive Director, BMTPC, Core 5A, India Habitat Centre, Lodhi Road, New Delhi 10003
- 4. Director-(HFA-I)/ Director (HFA-IV)/Director (HFA-V), M/o HUA
- 5. Director (IFD), M/o HUA
- Director, NBO.
- 7. Dy. Chief MIS, HFA Mission Directorate, New Delhi with a request to upload it on M/o HUA website immediately.
- 8. PMU, HFA Mission Directorate, New Delhi
- 9. Under Secretary-HFA-1/HFA-4/HFA-5
- 10. Section Officer-HFA-1/HFA-3/HFA-4/HFA-5
- 11. Asst. Accounts Officer (JNNURM/RAY/HFA).


the per.

(Vinod Gupta) Under Secretary to the Govt. of India Tel: 011-23062859

Control of the Contro

Table of Contents

Sr No.	Contents	Page Number					
1	Confirmation of the minutes of the 37th meeting of CSMC under PMAY (U) held on 23.08.2018 (Agenda 1)						
2	Consideration for Central Assistance for 67 BLC (New) and 02 AHP projects submitted by Andhra Pradesh (Agenda-2)						
3	Consideration for Central Assistance for 54 BLC (New) projects submitted by the State of Bihar (Agenda 3)	6					
4	Consideration for Central Assistance for 224 BLC (New) (148 on valid Patta land and 76 on Abadi Land) and 24 AHP projects submitted by State of Chhattisgarh (Agenda 4)	7					
5	Consideration for Central Assistance for 19 AHP, 97 BLC projects submitted by the State of Gujarat (Agenda 5)	9					
6	Consideration for Central Assistance for 5 AHP and 146 BLC (New) projects submitted by the State of Madhya Pradesh (Agenda 6)						
7	Consideration for Central Assistance for 2 BLC (New) projects submitted by the State of Manipur (Agenda 7)	12					
8	Consideration for Central Assistance for 49 BLC(N) projects submitted by State of Odisha (Agenda 8)	13					
9	Consideration for Central Assistance for 45 BLC (New) and 31 AHP projects submitted by the State of Tamil Nadu (Agenda 9)	15					
10	Consideration for Central Assistance for 19 BLC ((New) projects submitted by State of Tripura (Agenda 10)	17					
11	Consideration for Central Assistance for 57 AHP, 366 BLC (N) and 72 BLC (E) projects submitted by State of Uttar Pradesh (Agenda 11)	18					
12	Revision/Modification in project parameters (number of DUs/ project cost/ GoI share) in respect of one AHP project approved for the State of Gujarat by CSMC under PMAY(U) Mission (Agenda 12)	20					
13	Proposal for amendment in Financial Norms for A&OE activities under PMAY (U) (Agenda 13)	20					
14	Curtailment of the houses from the different projects under PMAY (U) from 08 States	21					
15	Consideration for Central Assistance for 07 AHP, 20 AHP (PPP), 17 BLC (New) and 03 ISSR projects submitted by State of Maharashtra (Agenda 15)						
16	Consideration of ratification of compliance for AHP (PPP) projects of Maharashtra approved in-principal in 33rd CSMC (Agenda 16)	25					
17	Presentation on PMAY(U)-MIS	26					



Minutes of the 38th meeting of the Central Sanctioning and Monitoring Committee (CSMC) under Pradhan Mantri Awas Yojana (Urban) - Housing for All Mission held on 26 September 2018

The 38th meeting of the Central Sanctioning and Monitoring Committee (CSMC) under Pradhan Mantri Awas Yojana (Urban) [PMAY (U)] was held on 26 September 2018 at 10.00 a.m. in the Conference Room, Nirman Bhawan, New Delhi, with Secretary, Ministry of Housing and Urban Affairs in Chair. The list of participants is at Annexure-I.

- 2. At the outset, the Secretary, Ministry of Housing & Urban Affairs (MoHUA) welcomed the participants/representatives from the State Governments, participants/officers of the Ministry and other Departments. He made following observations to be complied by all State/UTs Governments.
 - i. It was directed that all States/UTs should saturate their total demand for sanction in the year 2018-19 itself, which would enable them to complete all the houses by 2021-22 along with UCs and completion certificates etc.
 - ii. States/UTs should ensure that the PMAY (U) logo is displayed in front of all housing units constructed under funding support of the Government of India. However, State/UTs should not display any such information which may amount to violation of Model Code of Conduct (MCC) as per instruction issued by the Election Commission of India/State Election Commissions from time to time.
 - iii. State Governments may prepare short films, printed literature/documents on projects undertaken under PMAY (U) to showcase how lives of beneficiaries have transformed. It should be widely circulated both in print and electronic media and also in various social media platforms for generating awareness. The State Government should also share with the Ministry high resolution photographs and video testimonials of beneficiaries whose houses have been completed.
- iv. The State/UT Governments should consider ISSR component of PMAY (U) for rehabilitation of slums wherein land is used as a resource and which is available with the State/UT/ULBs.
- v. The Government of India has released Rs. 8000 crore under Extra Budgetary Resource (EBR), over and above budgetary allocation, to the State/UT Governments/CNAs in the FY 2017-18. The EBR fund is an interest bearing fund and it is important that the funds so released to the State do not remain parked with SLNA/State Government, but is utilized on fast pace for the purpose it has been released. Any interest earned on the parked fund will be adjusted/recovered against subsequent instalments in the sanctioned projects under PMAY (U).
- vi. The Central funds in general and EBR funds in particular released under PMAY(U) mission should be passed on to the ULBs/Implementing Agencies within the time frame stipulated in the respective sanction orders and registration of all ULBs on PFMS may be ensured by all State/UT Governments. This is a very important matter hence appropriate arrangements and safeguards must be built in.

- vii. With regard to the vacant houses, if any, under JnNURM, the State Governments/UTs should look for realistic, pragmatic options so as to allot these houses to eligible beneficiaries in urban areas without any further delay.
- viii. The Secretary (MoHUA) desired the States/UTs to collect data with respect to houses of EWS/LIG category being constructed through State sponsored schemes, Development Authorities, Housing Boards, Private Developers and Individual constructions in all statutory towns. Economic Advisor/NBO will coordinate the efforts and will update regularly the progress made.
- ix. A robust MIS System being critical for PMAY (U) Mission. States need to constantly monitor the linking of beneficiaries to sanctioned projects in PMAY (U)-MIS. All States/UTs to ensure that the Aadhaar details of beneficiaries with regards to their number and name is accurate while updating in MIS.
- x. Under PFMS/DBT process, the funds would have to be transferred at every stage only through electronic mode for Beneficiary Led individual house Construction (BLC) under PMAY (U). The bank account details of the beneficiaries should necessarily be mapped so that the funds can flow to the beneficiaries' bank account directly. There should also be 100% Aadhaar linkages of beneficiaries in all AHP, BLC, ISSR and CLSS cases.
- xi. State/UTs to expedite finalisation of agencies for TPQM and Social Audit as per the guidelines.
- xii. Since Rajiv Awas Yojana (RAY) is subsumed in Pradhan Mantri Awas Yojana PMAY (U), Third Party Quality and Monitoring Agencies (TPQMA) appointed for PMAY (U) may also certify quality aspects of RAY projects.
- xiii. States/UTs need to expedite grounding of approved projects so that they are completed within the timeline.
- xiv. The States/UTs should submit project proposals for consideration of CSMC by 15th of each month so that site scrutiny/desk scrutiny in respect of identified DPRs can be done before the CSMC holds meeting.
- xv. HFAPoA should have been submitted prior to bringing project proposals for that city. If not, justification for delay should be provided.
- xvi. The State/UT Governments may make provision of cistern in toilet, two platforms in kitchen, cemented almirah/slab, storage space in living room, loft, etc. which are basic requirement for a family. Similarly, plantation drive may be organised on completion of construction work especially in AHP and ISSR projects to increase green cover at the locality. In BLC projects, houses should be constructed little away from the existing road, wherever possible, for better planning and ease of traffic movement. It was reiterated that PMAY (U) addresses the aspiration of human being for a better and dignified life. All out efforts should be made to provide maximum facilities.
- xvii. Housing demand along with infrastructure in aspirational districts to be prioritised and completed immediately.
- xviii. The State/UT governments may consider G+7 units under AHP and ISSR projects with lift facility as land is a scarce resource. The maintenance cost of the lift can be managed by the resident welfare society once houses are occupied.
- xix. States/UTs may prefer arranging tent to the beneficiaries during the interim period of construction of houses under ISSR projects for its speedy completion.

- xx. States/UTs should implement innovative, cost effective and high quality construction technologies for constructing the housing units under PMAY (U) and document the same. The tender documents should preferably be technology neutral and a clause of quality assurance for the potential bidders should be included.
- xxi. First instalment of Central Assistance in case of BLC/ISSR projects shall be released on the basis of Aadhaar seeded beneficiaries in PMAY (U)-MIS.
- shall be released on confirmation of the State/UT Government(s) about selection of Developer and issuance of work order. With respect to AHP projects, the 2nd instalment of Central Assistance shall be released after Aadhaar seeding of all beneficiaries is captured in the project and entered in PMAY (U)-MIS by the State/UT Governments.
- xxiii. State Level Appraisal Committee is expected to thoroughly appraise the DPRs before submitting the same to State Level Sanctioning & Monitoring Committee for approval. Combining SLAC and SLSMC meeting is not permissible as the mandate of the two bodies is distinct.
- xxiv. Allotment of houses in AHP and ISSR vertical of PMAY (U) should be Aadhaar enabled, provision for which has already been made in PMAY (U)-MIS.
- xxv. State/UT Governments may offer incentives through additional FAR for rehabilitation of slums on private land through ISSR. Increase of FAR upto 50% can be considered which will incentivise developers to undertake construction work on privately owned land for meeting the "Housing for All" goal.
- xxvi. State/UT Governments should exempt sanctioning of building plan on plot size less than 100 sq. metre. States/UTs may also prepare and circulate standard building plan designs for a plot size upto 100 sq. metre.
- xxvii. State/UT Governments are advised to ensure that:
 - a. Adequate infrastructure is provided including individual water, sanitation and electricity connections.
 - b. There should be no duplication/change in the identified beneficiaries
 - c. Demarcation of land and mutation is carried out before implementation
 - d. The design and construction of houses is disaster resilient and the specifications conform to IS/NBC norms.
- xxviii. The MoHUA has formulated PPP Models for Affordable Housing' to enable States/Uts to facilitate private sector participation, in order to meet the growing need of affordable housing in the country. The States/Uts are advised to make use of these guidelines suitably for PPP projects on affordable housing.
 - xxix. It has come to notice that some individual/organizations are collecting registration money etc. from potential beneficiaries seeking dwelling units in PMAY (U) fraudulently. The Ministry of Housing and Urban Affairs has not authorized any individual/organization/agency to collect application/registration fee for applying for Houses in PMAY (U). Thus, no individual/agency/organization can collect any money/application fee from the beneficiary for enrolment under PMAY (U). All State Governments may also issue disclaimer to this effect in their relevant websites/advertisements etc. to stop this fraudulent activity.

- Affordable Housing fund of Rs. 10,000 crore has been created under National Housing Bank. State/UT governments may consider funding of beneficiary contribution of this fund. NHB may circulate the eligibility guidelines to all States/UT Governments urgently.
- 3. Thereafter, the Joint Secretary and Mission Director (HFA) introduced the agenda for the meeting. The agenda items also form part of the minutes. The item-wise minutes are recorded as follows:
- Confirmation of the minutes of the 37th meeting of CSMC under PMAY (U) held on 23.08.2018 (Agenda 1)

The minutes of the 37th meeting of CSMC under PMAY (U) held on 23.08.2018 were confirmed without any amendments.

Consideration for Central Assistance for 67 BLC (New) and 02 AHP projects submitted by Andhra Pradesh (Agenda-2)

A. Basic Information:

The proposal for consideration of CSMC was for Central Assistance for 67 BLC (New) and 02 AHP projects under PMAY(U) submitted by State Government of Andhra Pradesh. The salient details of the proposal are as under:

Rs. In lakh

Component	Projects	Total No. of houses proposed	No. of EWS houses proposed	Central Assistance	State and ULB share	contribution	Date Appraisal SLAC approval SLSMC	of by / of
BLC (N)	67(67)	1,31,583	1,31,583	1,97,374.5	67,476.0	67,446.0	20.09.2018/	
AHP	02(02)	8,976	8,976	13,464.00	13,464.00		25.09.2018	

B. Additional information given by the State:

- i. The demand survey is complete in all the 111 HFA Mission Cities. The total demand of houses is 13.92 lakh.
- ii. Out of 2,56,054 BLC beneficiaries, 1,64,131 beneficiaries have been attached in PMAY(U)-MIS and 1,39,343 houses have been geo-tagged.
- iii. Progress:

BLC: Out of 2,56,054 houses approved, 50,741 houses have been completed and 47,214 houses are in progress.

AHP: Out of 5,19,910 houses approved, 32,639 houses have been completed and 3,21,856 houses are in progress.

iv. Central Assistance of Rs. 1234.330 Cr to 97,459 beneficiaries have been transferred through DBT mode under PMAY (U).

- v. State Government has fixed a target of 2 lakh houses for completion in the FY 2018-19.
- vi. The State Government representative requested for substitution of new beneficiaries against sanctioned projects in few cases as earlier identified beneficiaries are either not available or unwilling to accept at this stage.

C. CSMC observations:

- i. NBC norms about size of rooms for all projects must be ensured.
- ii. Substitution of beneficiaries is not allowed under PMAY(U) sanctioned projects. State Government may propose cancellation of such projects/houses and propose afresh to accommodate new eligible beneficiaries under PMAY (U).
- iii. State Government may ensure ownership rights and clear patta title of the eligible beneficiaries under BLC component of PMAY (U). Similarly, electricity and water connection for each household covered under the projects be provided.
- iv. There is lack of progress in CLSS component in the State in spite of large number of population. State Government may tie up with the lead Banks so that interest subsidy is made available to beneficiaries.
- v. State Government may consider AHP and ISSR project in G+7 with lift facility so as to accommodate more beneficiaries at one location.
- vi. Utilization Certificates for Rs 9.3 crore under JNNRUM and Rs 16.44 crore under RAY are pending. State should expedite submission of pending Ucs.
- vii. State Government must ensure allotment of 9,159 unoccupied houses under JnNURM by December 2018 positively.
- viii. Out of 7,75,964 houses sanctioned earlier, beneficiaries attached with valid Aadhaar are 1,46,224. State to expedite all MIS entries and beneficiaries attachment.
- ix. Funds for AHP projects will be released on confirmation by State Government about selection of Developer for the projects and work order has been issued.
- x. The HFAPoA for all the cities should be submitted by the State after validation of SLNA at the earliest.

D. Decision by CSMC

In view of the above, the CSMC approved Central Assistance in the proposed projects submitted by the State of Andhra Pradesh and recommended for release of first instalment of the Central Assistance as under:

Rs. in lakh

Component	No. of Projects	No. of EWS houses	Central Assistance	1st instalment (40 %) of Central Assistance	Condition(s), if any, for release of 1st instalment
BLC (New)	67	131583	197374.5	78949.8	Aadhaar seeded beneficiary entries in MIS of PMAY (U).
AHP	02	8976	13464.0	5385.6	On receipt of compliance as per. para 2 C (ix).

Project-wise details are given at Annexure II A and II B.

3. Consideration for Central Assistance for 54 BLC (New) projects submitted by the State of Bihar (Agenda 3)

A. Basic Information:

The proposal under consideration of CSMC was for Central Assistance for 54 BLC (New) projects submitted by the State of Bihar. The salient details of the proposal are as under:

(Rs. in lakh)

Component	Projects	houses	No. of EWS houses proposed	Assistance	IC+n+n	contribution	Date of Appraisal by SLAC / approval of SLSMC
BLC (New)	54(54)	50,017	50,017	75,025.50	25,008.50	164,603.16	18.09.2018/ 25.09.2018

B. Additional information given by the State:

i.	Demand survey in 140 approved HFA cities/towns is in progress. As on date validated
	demand is 4,35,845 houses.
1	

- ii. State has fixed a target of proposing 2.50 lakh houses for the year 2018-19.
- iii. Except Model Tenancy law, all mandatory reforms are achieved.
- iii. Selection for HR agency through open bidding process is in final stage. 10 professionals for SLTC and 209 professionals for CLTC will be deployed soon.
- iv. The State has allocated a budgetary provision of Rs. 450.00 crore for the FY 2018-19
- v. Progress: Out of 1,48,934 houses sanctioned, work order has been issued for 70,938 houses, 48,019 houses are in different stages of construction and 6673 houses have been completed.
- vii. Out of 1,48,934 BLC houses approved, 1,07,707 beneficiaries have been attached and 48,019 have been geo-tagged. Rs. 521.36 crore has been transferred to the beneficiaries through DBT mode.

C. . CSMC observations:

- The State needs to develop housing projects under AHP and ISSR verticals of PMAY(U)
 as well.
- ii. The State should complete the demand survey and submit HFAPoAs for all the approved cities at the earliest.
- iii. Policy intervention by the State Government is required for issuing patta to the eligible beneficiaries.
- iv. U.F. model for release of fund to beneficiaries may be considered for BLC beneficiaries.
- v. Adequate infrastructure such as individual water, sanitation and electricity connections needs to be ensured by the State.
- vii. Utilization Certificates for Rs 170.04 cr. is pending under PMAY (U). State should

expedite submission of pending UCs.

viii. MIS entry of all beneficiaries with valid Aadhaar be expedited enabling Ministry to release balance of first instalment of Central Assistance to the State Government. State Government may also ensure that MIS entry is complete before seeking 2nd instalment of Central Assistance in respect of sanctioned projects.

D. CSMC Decision:

In view of the above, the CSMC approved Central Assistance and recommended for release of first instalment of Central Assistance for the State of Bihar as under:

Component	I	EWS	•	Central Assistance	Condition(s), if any, for release of 1st instalment of Central Assistance
BLC (New)	54	50,017	75,025.50	30101020	Andhaar seeded beneficiary entries in MIS of PMAY (U).

Project-wise details are given at Annexure III.

Consideration for Central Assistance for 224 BLC (New) (148 on valid Patta land and 76 on Abadi Land) and 24 AHP projects submitted by State of Chhattisgarh (Agenda 4)

A. Basic Information:

The proposal for consideration of CSMC was for Central Assistance for 224 BLC (New) (148 on valid Patta land and 76 on Abadi Land) and 24 AHP projects under PMAY (U) submitted by State of Chhattisgarh. The salient details of the proposal are as under:

Component		l i	No. of EWS houses proposed	Central Assistance (Rs. in lakh)	State share (Rs. in lakh)	ULB share	Beneficiary contribution (Rs. in lakh)	Date of Appraisal by SLAC / approval of SLSMC
BLC (N)	224 (196)	` ′	20,712 (10,240 with patta) and 10,472 with Abadi land)	31,068.00	16,778.35	Nil	15465.08	14.09.2018 & 22.09.2018/ 26.09.2018
AHP	24(22)	9,659	9,659	14,488.50	24,147.50	Nil	7244.25	

B. Additional information given by the State:

i. Some modifications in the beneficiaries are proposed in earlier approved projects as per details hereunder:

BLC 263 beneficiaries in 29 projects

AHP 10 beneficiaries in 5 projects and

ISSR 2 beneficiaries in 1 project.

ii. Progress:

ISSR- Of the 8 projects for 5,946 houses approved earlier, no houses has been grounded so far.

AHP- Out of the 73295houses approved in 113 projects, 54797are under tendering, 16558 have been grounded of which 1940 are complete.

BLC- Out of the 1,04,860 houses approved in 769 projects, 4704 houses have been completed, 41,125houses are at different stages of construction and remaining 59,031houses are yet to start.

- iii. BLC (N): Out of 20,712 houses proposed for sanction, 10,240 beneficiaries have valid patta land and remaining 10,472 beneficiaries are residing in abadi land, wherein beneficiaries are cligible under PMAY(U) but ownership document are not available. Distribution of abadi patta to the identified beneficiaries is in progress. All the identified beneficiaries have valid Aadhaar seeded Bank account.
- iv. 58% of the beneficiaries have been attached in MIS-PMAY (U) and 43 of BLC projects have been geo-tagged.

C. CSMC observations:

- i. The modification of beneficiaries as proposed above may be scrutinized on case to case basis and if found eligible necessary would be allowed.
- ii. The State has proposed 10,472 houses on Abadi land under BLC (N) vertical. State is to ensure that funds will be released to these beneficiaries once the valid patta is issued. Further, State Government will ensure clear land title to all eligible beneficiaries in the BLC (N) projects considered in this meeting and sanctioned so far in BLC vertical.
- iii. The State should expedite all MIS entries and beneficiary attachment within a month with details of beneficiaries' name, address, telephone number and email (wherever available).
- iv. The State has not submitted any UC under PMAY (U) so far. Utilization Certificates for Rs. 196.74 crore are pending under PMAY (U). The State should expedite submission of the pending UCs.
- v. Funds for AHP projects will be released on confirmation by State Government about selection of Developer for the projects and that work order has been issued.
- vi. The State should submit HFAPoAs for all the cities approved under the Mission at the carliest.
- vii. State: Government may ensure that ownership of house is either in the name of woman or jointly with spouse in all projects under PMAY (U).



In view of the above, CSMC approved Central Assistance and recommended for release of first instalment of the Central Assistance for the State of Chhattisgarh as under:

(Rs. in lakb)

Component	No. of	No. of EWS houses	Central	1st instalment	Condition(s), if any, for release
	Projects		Assistance	(40%) of Central	of 1 st instalment of Central Assistance
BLC (N)	1	20,712 (10,240 with patta) and 10,472 with Abadi land)	31,068.00	F '	Aadhaar seeded beneficiary entries in MIS of PMAY (U)
AHP	24(22)	9,659	14,488.50		Considered 'in-principal'. On receipt of compliance of (i) SLSMC approval and minutes thereof; and (ii) 4C(v) above.
	Total	30,371	45,556.50	18,222.60	

Project-wise details are given at Annexure IV A and IV B.

Consideration for Central Assistance for 19 AHP, 97 BLC projects submitted by the State of Gujarat (Agenda 5)

A. Basic Information:

The proposal under consideration of CSMC was for Central Assistance for 19 AHP and 97 BLC projects submitted by the State of Gujarat. The salient details of the proposal are as under:

(Rs. in lakh)

Component	Projects	Total No. of houses proposed	EWS	Prograture		l	Beneficiary contribution	Date of Appraisal by SLAC / approval of SLSMC
AHP	19*(10)	17,736	17,736	. 26,604.00	26,604.00	5,500.49	84,216.33	14.09.2018/
BLC	97(92)	11,449	11,449	17,173.50	23,590.70	<u> </u>	6,795.42	25.09.2018
Tota	al		29,185	43,777.5	50,194.70	5,500.49	91,011.75	<u> </u>

(18 new + 1 revised project)

B. Additional information given by the State:

- i. Against total demand of 4,49,985 houses, the 2,59,464 houses have been sanctioned and remaining 1,90,521 houses are yet to be proposed for sanction. Similarly against total demand of 3,14,941 under CLSS, 69,156 beneficiaries have availed interest subsidy.
- ii. Progress:

 AHP: Out of 1,40,925 houses approved, 17,159 houses are at tender stage, 34,020 houses are in different stages of construction, 8,662 houses have been completed and

balance yet to start.

AHP-PPP - None of the houses started yet.

ISSR: Out of 56,026 houses approved, work order issued for 14173 houses, 2,292 completed and 23,936 houses are yet to start.

BLC: Out of 31,903 houses approved, work order issued for 19,580 houses, 40 completed and 2,504 is in progress.

- iii. CLSS: Interest subsidy claims of about 28,500 cases are pending with NHB/HUDCO.
- iv. IEC activities are regularly being undertaken by the State and ULBs.
- v. At number of locations, the number of houses are less than 250 houses mandated under AHP vertical of PMAY (U), which are part of the demand of the city under AHP vertical. The CSMC is requested to relax the condition as per para 6.4 of the PMAY (U) guidelines to facilitate construction of houses.
- vi. JNNURM/RAY: About 5,514 under JNNURM and 7233 houses under RAY atc unoccupied which will be allotted soon.

C. CSMC observations:

- i. The State needs to expedite the attachment of Annexure and upload the beneficiaries in the PMAY-MIS.
- ii. The State needs to expedite the grounding of projects already sanctioned.
- iii. The State Government may ensure allotment of houses in the name of female member of the family. In case of BLC projects, it can be in the name of the female or jointly with the spouse.
- iv. Technology neutral tenders should be floated for AHP and ISSR projects.
- v. Funds for AHP projects will be released on confirmation by State Government about selection of Developer for the projects and that work order has been issued.
- vi. Out of 2,28,854 houses sanctioned earlier, beneficiaries attached with valid Aadhaar are 44,918. The State should expedite all MIS entries and beneficiary attachment.
- vii. Utilization Certificates for Rs 384.99 cr. is pending under PMAY (U). State should expedite submission of pending UCs.
- vii. There is considerable delay in allotment of houses constructed under JNNURM. The State should expedite allotment of un-occupied houses to the eligible beneficiarics.

D. CSMC Decision:

In view of the above, CSMC

- i. accorded relaxation as per the provision at para 6.4 of PMAY (U)-HFA guidelines in respect of the AHP projects having less than 250 houses; and
- ii. approved Central Assistance and recommended for release of first instalment of the Central Assistance for the State of Gujarat as under:



Component	No. of Projects	EWS			Condition(s), if any, for telease of 1st instalment of Central Assistance
AHP	19(incl 1 revised project)	17,736	26,604.00	10.641.60	Compliance to the observations at Para 5C(v)
BLC	97	11,449	17,173.50	6 860 40	Aadhaar seeded beneficiary entries in MIS of PMAY (U).

Project-wise details are given at Annexure V-A and V-B.

Consideration for Central Assistance for 5 AHP and 146 BLC (New) projects submitted by the State of Madhya Pradesh (Agenda 6)

A. Basic Information:

The proposal under consideration of CSMC was for Central Assistance for 5 AHP and 146 BLC (New) projects submitted by the State of Madhya Pradesh. The salient details of the proposal are as under:

Rs. in lakhs

Component	1	Intoposed	No. of EWS houses proposed	Central Assistance	State share		contribution	Date of Appraisal by SLAC / approval of SLSMC
AHP	05(05)	1253	856	1284.00	Nil	2405.00		05.09.2018 &
BLC (New)	146(146)	73,775	73,775	110,662.50	73,775.0	348.90	MAA RRO 1A	17.09.2018/ 20.09.2018

B. Additional information given by the State:

- The Demand survey is complete in all the 379 cities approved under PMAY (U). The total demand assessed is 11.52 lakh.
- ii. 378 HFAPoAs and AIPs approved by SLSMC have been submitted.
- iii. 10,74,257 surveyed data have been entered in PMAY-MIS i.e. 92.06% survey entries has been made. Further 7,25,712 houses have been geo-tagged.

iv. Progress:

ISSR- Out of 2,172 houses approved in 4 projects, 960 houses are at tendering stage.

AHP- Out of 1,41,522 houses approved 18,053 houses have been completed and 83,093 houses are at different stages of construction.

BLC- Out of 3,65,617 houses approved, 1,06,029 houses have been completed and 1,61,023 houses are at different stages of construction.

- v. CLSS: Subsidy has been availed by 11,517 beneficiaries.
- vi. SLTC & CLTC are in place and fully functional.
- vii. State Government has fixed a target of 2,47,021 houses for sanction and 5 lakh houses for completion in the year 2018-19.
- viii. Work on sanctioned ISSR projects is yet to start. It will start only after State Assembly election is over.

ix. At number of locations, the number of houses is less than 250 houses mandated under AHP vertical of PMAY (U), which are part of the demand of the city under AHP vertical. The CSMC is requested to relax the condition as per para 6.4 of the PMAY (U) guidelines to facilitate construction of houses.

C. CSMC observations:

i.	There is considerable delay in grounding of sanctioned ISSR projects. State Government may expedite construction of these sanctioned projects as well.
ii.	Utilization Certificates for Rs. 604.54 crore are pending under PMAY (U). State should expedite submission of the pending UCs.
iii.	Funds for AHP projects will be released on confirmation by State Government about selection of Developer for the projects and that work order has been issued.
iv.	The State should submit UCs pending under JNNURM and also allot 1457 vacant houses under JNNURM and 3009 vacant houses under RAY without any further delay.
v.	Out of 5,09,311 houses sanctioned earlier, beneficiaries attached with valid Aadhaar are 3,21,208. The State should expedite all MIS entries and beneficiary attachment immediately.

D. CSMC Decision:

In view of the above, CSMC

- i. accorded relaxation as per the provision at para 6.4 of PMAY (U)-HFA guidelines in respect of the AHP projects having less than 250 houses; and
- ii. approved Central Assistance and recommended for release of first instalment of the Central Assistance for the State of M.P. as under:

(Rs. in lakh)

Component	No. of Projects	No. of EWS houses	Central Assistance	1st instalment (40 %) of Central Assistance	Condition(s), if any, for release of 1 st instalment
AHP	05(05)	856	1284.00	1	Compliance to the observations at para 6 C(iii)
BLC (New)	146(146)	73,775	1,10,662.50	44,265.00	Aadhaar seeded beneficiary entries in MIS of PMAY (U).

Project wise details are given at Annexure VI-A and VI-B.

	Consideration for Central Assistance for 2 BLC (New) projects submitted by	the
Ľ	State of Manipur (Agenda 7)	

A. Basic Information:

The proposal under consideration of CSMC was for Central Assistance for 2 BLC (New) projects submitted by the State of Manipur. The salient details of the proposal are as under:

Rs. in lakh

No. of	Total No.	No. of	Central	State	ULB	Beneficiary	Date of
Component Projects	of houses	EWS	Assistance	share	Share	contribution	Appraisal by

Minutes of the 38th CSMC/26.09.2018



	(cities)	II	houses proposed				SLAC / approval of SLSMC
BLC (New)	02(02)	2588	2588	3882.00	Nil	Ni	 20.09. 2 018/ 22.09. 2 018

B. Additional information given by the State:

i.	The Demand survey is complete in all the 28 cities approved under PMAY (U). The total
	demand assessed is 46,360.
ii.	28 HFAPoAs have been submitted.
iii.	24,849 surveyed data have been entered in PMAY-MIS i.e. 94.3% survey entries has been
	made. Further 16,731 (63%) houses have been geo-tagged. Rs. 4434.3 lakhs has been
	transferred through DBT.
iv.	Progress:
	BLC- Out of 26,348 houses approved, 269 houses have been completed and 9192
	houses are at different stages of construction.
v.	5 SLTC & 14 CLTC experts have been hired.
vi.	State Government has fixed a target for construction of 20,588 houses for the year

C. CSMC observations:

2018-19.

i.	Out of 26,348 houses sanctioned earlier, beneficiaries attached with valid Aadhaar are 20,919. The State should expedite all MIS entries and beneficiary attachment immediately.						
ii.	There is considerable delay in grounding of sanctioned BLC projects. State Government may expedite construction of these sanctioned projects.						
iii.	Utilization Certificates for Rs. 95.74 crore are pending under PMAY (U). State should expedite submission of the pending UCs.						

D. CSMC Decision:

In view of the above, CSMC approved Central Assistance and recommended for release of first instalment of the Central Assistance for the State of Manipur as under:

(Rs. in lakh)

Component	No. of	No. of	Central	i st instalment	Condition(s), if any, for release of
	Projects	EWS	Assistance	(40%) of Central	1st instalment of Central Assistance
		houses		Assistance	
BLC (N)	02	2588	3,882.00	· .	Aadhaar seeded beneficiary entries in MIS of PMAY (U)

Project-wise details are given at Annexure VII.

8	Consideration for Central Assistance for 49 BLC(N) projects submitted by
	State of Odisha (Agenda 8)

A. Basic Information:

The proposal for consideration of CSMC was for Central Assistance for 49 Beneficiary Led Construction (New) projects submitted by State Government of Odisha. The salient details of the proposal are as under:

Component	Projects		houses	Assistance (Rs. in Iakh)	State and ULB share (Rs. in lakh)	(Rs. in lakh)	Date of Appraisal by SLAC / approval of SLSMC
BLC (New)	49(49)	13,421	13,421	20,131.50	6,710.50	113 129 25	19.09.2018/ 19.09.2018

B. Additional information given by the State:

- i. Demand survey is complete in 110 mission cities and the total demand is 6.87 laklis houses.
- ii. Progress:
 - ISSR:Out of 7,300 approved houses, work order has been issued for 2500 houses.
 - AHP: Out of 12,010 approved houses, work order has been issued for 5262 houses.
 - BLC: Out of 59,121 houses approved, work order has been issued for 41753 houses, 10,212houses have been completed and the work is in progress in 22389 houses.
- iii. SLTC- 1 and CLTC- 72 experts have been selected for which agreement signed. State Government proposed to increase remuneration for CLTC experts from their own sources, It was clarified that Central Assistance will be as per approved rates and ratio.
- iv. State Government has made a budgetary provision of Rs. 700 crore for PMAY (U) projects.
- v. The State has a target for sanctioning of 1,83,000 EWS houses in 2018-19.
- vi. Rs. 48,004 lakh has been transferred through DBT mode.

C. CSMC observations:

- i. The overall progress of grounding of the approved projects/houses in the State is not satisfactory. It was directed to expedite the progress of construction in the approved projects.
- ii. There is a huge gap of demand anticipated and houses sanctioned under PMAY (U). State Government is to expedite submission of more proposals under PMAY (U) in the current year. All efforts should be made to sanction all houses by 2018-19 so that there is ample time for completion of houses during the mission period.
- iii. Out of 78,431 houses sanctioned earlier, beneficiaries attached with valid Aadhaar are 42,734 (54%). The State should expedite all MIS entries and beneficiary attachment within a month.
- iv. Utilization Certificates for Rs.52.92 cr. are pending under PMAY (U).
- v. Land being a scarce resource, State Government may consider proposing more ISSR projects rather than BLC (N) projects in the State.

D. CSMC Decision:

In view of the above, the CSMC approved Central Assistance and recommended for release of first instalment for the State of Odisha as under:

Component	No. of Projects	No. of EWS houses	Central Assistance	1st instalment (40 %) of central assistance (Rs. in lakh)	Condition(s), if any, for release of 1*instalment
BLC (New)	49	13,421	20,131.50		Azdhaar seeded beneficiary entries in PMAY (U)-MIS.

Project wise details are given at Annexure VIII.

Consideration for Central Assistance for 45 BLC (New) and 31 AHP projects submitted by the State of Tamil Nadu (Agenda 9)

A. Basic Information:

The proposal under consideration of CSMC was for Central Assistance for 45 BLC (New) and 31 AHP projects submitted by the State of Tamil Nadu. The salient details of the proposal are as under:

(Rs. in lakh)

Component	Projects	of houses	IL W J	iAssistance -	j ⁻	11 11 K	Beneficiary contribution	L	of by / of
BLC (New)	45(15)	8483	8483	12,724.50	5,089.80	Nil	9,138.50	10.00.0010./	
AHP	31(11)	12311	12311	18,466.50	73,866.00	Nil	19,480.04	19.09.2018/ 25.09.2018	
Total		20,794	20,794	31,191.00	78,955.80		28,618.54		

B. Additional information given by the State:

- i. The demand survey is completed in all the 666 HFA towns. Total demand as per demand survey is 13,91,609 houses (ISSR:47,309, CLSS:484,105, AHP:341,832 and BLC:518,363).
- HFAPoAs for the 627 towns have been approved by SLSMC and submitted to the Ministry.
- iii. Against total demand of 13,91,609 houses 480,418 houses have been approved.
- iv. Total target for 2018-19 is 2,65,604 houses, out of which 20,794 houses have been proposed for consideration in the current meeting, balance 1,88,001 houses are to be proposed soon.
- v. State budgetary provision for PMAY (2018-19) is Rs 2530.84 crore.
- vi. AHP- Out of 71,796 houses approved, 2308 houses have been completed; 35,509 houses are in progress and work order has been issued for 2116 houses. 17,642(24.60%) beneficiaries have been attached in MIS.

- BLC: Out of 4,08,622 sanctioned houses, 51,392 houses have been completed; 1,89,783 houses are in progress and 1,67,447 houses are non-started. 3,52,580 beneficiaries (86.20%) have been attached in MIS.
- vii. 2,01,409 houses have been geo-tagged and Rs. 1877.19crore have been transferred through DBT mode to the beneficiaries.
- viii. CLSS: Total demand is 7,67,582 including demand received through CSC (24,657) and on-line (36,920). Number of loans sanctioned under CLSS is 8338. Rs. 1175.26 Cr has been disbursed and Rs. 157.10 cr subsidy amount has been released.

C. CSMC observations:

- i. The State should expedite conversion of dry land to residential land and make it available for construction of AHP projects.
- ii. Mandatory condition of single window clearance for building approvals and preapproved building permission is yet to be achieved. The State should expedite the same.
- iii. Beneficiary contribution is observed to be high. The State should ensure consent of the beneficiaries in this regard.
- iv. Logo of the PMAY (U) scheme may suitably be displayed in all houses constructed with Central Assistance under PMAY (U).
- v. JnNURM & RAY: In spite of repeated assurances, the vacant houses have not been allotted. The State should take necessary action immediately so that vacant houses are occupied without any further delay.
- vi. The State is required to take necessary measures to ground all the non-started projects immediately.
- vii. Out of 4,80,418 houses sanctioned earlier, beneficiaries attached with valid Aadhaar are 3,42,543. The State should expedite all MIS entries and beneficiary attachment.
- viii. Utilization Certificates for Rs. 1169.51 crore under PMAY (U), Rs. 2302 crore under RAY and Rs. 0.98 crore under JnNURM are pending under PMAY (U). The State should expedite submission of pending UCs.
- ix. Funds for AHP projects will be released on confirmation by State Government about selection of Developer for the projects and that work order has been issued.
- x. In respect of encroached land where slum dwellers are residing, the State Government may consider formulating a policy to give ownership right so that benefit of PMAY (U) scheme is given to eligible beneficiaries in the State.
- xi. BMTPC may prepare a report on sand-less construction options and submit to the Ministry immediately.

D. CSMC Decision:

After deliberations, the CSMC approved Central Assistance and recommended for release of first instalment of the Central Assistance for the projects submitted by the State of Tamil Nadu as under:

Component	Projects	1		of Central Assistance	Condition(s), if any, for release of 1st instalment of Central Assistance
BLC (New)	45(15)	8483	12724.50	5089.80	Aadhaar seeded beneficiary entries in MIS of PMAY (U).
АНР	31(11)	12311	18466.50		Compliance to the observations at 9C(ix) -

Project-wise details are given at Annexure IX A, IX B.

10	Consideration for Central Assistance for 19 BLC ((New) projects
10	submitted by State of Tripura (Agenda 10)

A. Basic Information:

The proposal under consideration of CSMC was for Central Assistance for 19 BLC (New) projects submitted by the State of Tripura. The salient details of the proposal are as under:

(Rs. in lakh)

Component	Projects	Total No. of houses ntonosed	IEWS	Central Assistance	State share	ULB share	Beneficiary contribution		of by / of
BLC (New)	19(19)	9,778	9,778	14,667.00	1,629.60	Nil	1 1 112 40 60	14.09.2018/ 15.09.2018	

B. Additional information given by the State:

- Out of the total sanctioned 75,772 houses, 12,676 houses have been completed, and remaining houses are in different stages of construction. Work on 39,311 houses are yet to start.
- ii. The construction shall be completed within 12 months under supervision of Engineering wing of the Department, Government of Tripura.
- All 19 new projects are proposed with complete list of beneficiaries with details including Aadhaar numbers, beneficiaries' Bank accounts no etc.
- iv. The State is planning for slum development under ISSR vertical in Agartala city.
- v. Each housing unit has been designed in compliance with IS standards / NBC Guidelines & tested in Tripura condition.
- vi. Funds will be released by ULB directly (DBT) to Beneficiary's Bank account
- vii. There may be cancellation of some houses due to land falling under forest area.
- C. CSMC Observations:
- i. The State needs to expedite the grounding of houses which were sanctioned earlier.
- ii. The beneficiary list with Aadhaar should be uploaded in the PMAY (U)-MIS.
- iii. Adequate infrastructure should be provided including individual water, sanitation and

1	•
electricity	connections.

- iv. Out of 75,772 houses sanctioned earlier, beneficiaries attached with valid Aadhaar are only 67,939. State to expedite all MIS entries and beneficiaries attachment.
- v. The State Government may consider formulating a policy to cover eligible beneficiaries who are residing in and around forest area so as to give benefit of PMAY (U) scheme.

D. CSMC Decision:

After deliberations, the CSMC approved Central Assistance and recommended for release of first instalment of the Central Assistance for the projects submitted by the State of Tripua as under:

Component	Projects	EWS	Assistance (Rs. in lakh)) of Central	Condition(s), if any, for release of 1st instalment of Central Assistance
BLC (New)	19	9778	14,667.00	5,866.80	Aadhaar seeded beneficiary entries in MIS of PMAY (U).

Project-wise details are given at Annexure X.

11	Consideration for Central Assistance for 57 AHP, 366 BLC (N) and 72 BLC (E)
	projects submitted by State of Uttar Pradesh (Agenda 11)

A. Basic Information:

The proposal under consideration of CSMC was for Central Assistance for 57 AHP, 366 BLC (N) and 72 BLC (Enhancement) projects submitted by State of Uttar Pradesh. The salient details of the proposal are as under:

Component	projects	of houses	No. of EWS houses proposed	Assistance (Rs. in	share (Rs. in lakh)	(Ks. in lakh)	(Rs. in lakh)	Date of Appraisal by SLAC / approval of SLSMC
АНР	57(22)	59,458	59,206	88,809.00	59,206.00	188,256.36	118,324.00	16.8.2018,
BLC(New)	366(366)	1,64,404	1,64,404	2,46,606.00	1,64,404.00	Nil	1.79.434.60	5.9.2018 14.9.2018
BLC (Enhancement)	72(72)	11,269	11,269	16,903.50	9,318.00	Nil	51.50	22.9.2018/ 24.9.2018
Total		2,35,131	2,35,131	3,52,318.50	2,32,928.00	188,256.36	2,97,810.10	

B. Additional information given by the State:

	i.	The State made a budgetary provision of Rs. 3,000 crore for FY 2018-19.
	ii.	Out of 4,09,303 BLC sanctioned houses, 3,48,402 beneficiaries have been attached in
		PMAY (U)-MIS and 2,03,838 houses have been geo-tagged.
Г		n .

iii. Progress:

	BLC: Out of 4,09,303 houses sanctioned, work on 203,838 houses has been started and
	762 houses have been completed.
	AHP: Out of 38,843 sanctioned houses, 10,774 have been grounded.
iv.	CLSS: Till 25.09.2018, upfront subsidy of Rs 20,206.98 lakhs released to 10,656
	beneficiaries.
v.	Out of 57 AHP projects, 2 projects are proposed on land owned by Private Developer in
}	PPP mode and 55 projects are on land belonging to Development Authorities.
vi.	29 HFAPoA submitted to the Government of India.
vii.	State Government has fixed a target of 5.20 lakh houses for sanctioning in the FY 2018-
	19. Further, about 2 lakh houses will be completed by February 2019.

C. CSMC observations:

i.	Geo-tagging of all houses under construction be ensured.
ii.	The State should expedite the construction of approved projects/houses and monitor
	the quality of construction.
iii.	JNNURM/RAY: State Government should hand over the completed houses to the
	beneficiaries immediately.
iv.	Out of 4,48,146 houses sanctioned earlier, beneficiaries attached with valid Aadhaar are
	3,27,798. The State should expedite all MIS entries and beneficiary attachment
	immediately.
٧.	Utilization Certificates for Rs. 209.03 cr. is pending under PMAY (U). The State should
	expedite submission of pending UCs immediately.
vi.	Funds for AHP projects will be released on confirmation by State Government about
	selection of Developer for the projects and that work order has been issued.
vii.	The State should submit HFAPoAs for all the cities approved under the Mission at the
	earliest.

D. CSMC Decision:

In view of the above, the CSMC approved Central Assistance and recommended for release of first instalment for the State of Uttar Pradesh as under:

Æs.	in	lakh)
ID.	137	(arti)

Component		No. of EWS houses		1st instalment (40 %) of Central Assistance	Condition(s), if any, for release of 1stinstalment
АНР	57	59,206	88,809.00	35,523.60	Compliance to the observations at 11C(vi) above
BLC(New)	366	1,64,404	2,46,606.00	98,642.40	Aadhaar seeded beneficiary entries in MIS of PMAY (U).
BLC (Enhancement)	72	11,269	16,903.50	6,761.40	
	Total	2,34,879	3,52,318.50	1,40,927.40	

Project-wise details are given at Annexure XI A, XI B and XI C.

Revision/Modification in project parameters (number of Houses/ project cost/
12 Central Assistance) in respect of one AHP project approved for the State of
Gujarat by CSMC under PMAY(U) Mission (Agenda 12)

A. Brief Information

The Government of Gujarat has sought approval of CSMC to the revision/modification in project parameters such as number of Houses/ project cost/ Central Assistance, etc. in respect of 01 AHP projects from the State which was approved by CSMC under PMAY(U) mission in its 7th meeting held on 17.03.2016. The SLSMC in its meeting held on 25th September, 2018 has approved modification and recommended for its submission to CSMC. The changes envisaged in the 01 AHP project have been captured in the matrix as under:-

(Rs. in lakh)

	Or	iginally Ap	proved Det	Revised Project Details			
Name of City	CSMC Date	No of Houses	Project Cost	Central Assistance	Revised No of Houses	Revised Project Cost	Revised Central Assistance
Bhavnagar	17.03.16	2,501	15,003.63	3,751.50	2,548	16,178.78	3,822.00

Due to change in Plan layout, the housing units are getting increased from 2501 Houses approved earlier to 2,548 Houses. The project cost involved in the project is also going up from Rs.15,003.63 lakh to Rs.16,178.78 lakh. As the number of Houses are enhanced, the corresponding central share is also being increased to Rs.3,822.00 lakh from Rs.3,751.50 lakh approved earlier.

The 1st instalment of Central Share amounting to Rs.1,500.60 lakh (40% of Rs.3,751.50 lakh) in the 01 AHP project under consideration has already been released. Whereas, post revision, 1st instalment of Central Share in the project would work out as Rs.1528.80 lakh (40% of Rs.3,822.00 lakh) which means there would be an additional release of Central Share of Rs.28.20 lakh (Rs.1,528.80 lakh–Rs.1,500.60 lakh) in the project.

B. CSMC Decision:

After deliberations, the CSMC approved the following:

- a. Revision in project parameters in 01 AHP project and enhanced Central Assistance due to increase in houses in the project; and
- b. Recommended for release of balance share of Central Assistance of Rs.28.20 lakh admissible in the project post revision/modification.

The details is mentioned at Serial No 19 of Annexure V-A.

13	Proposal for amendment in Financial Norms for A&OE activities under PMAY (U)
113	(Agenda 13)

A. Brief Information

The CSMC in its 1st meeting held on 17.9.2015 had approved norms for Central Assistance to States for PMAY (U) implementation activities. These activities also include

Administrative and Other Expenditure (A&OE). Subsequently, the CSMC in its 20th meeting held on 31.3.2017 deliberated on the financial norms and fund disbursal processes for all the activities and approved the financial norms and fund disbursal process of all key PMAY (U) activities including A&OE. Since the release for A&OE activities is to be made on reimbursement basis, many States/UTs have not made provisions to monitor the progress of PMAY (U) projects to meet expenditure of A&OE. It was requested to adopt the release norms as per SBM, AMRUT and Smart Cities flagship programmes.

It has now been proposed to release the 50% of admissible amount as 1st instalment as advance and balance amount will be reimbursed on actual basis within the ceiling on receipt of UCs as per the existing norms of Capacity Building Guidelines of PMAY (U). The admissible amount will be calculated on the basis of the following existing urban population slab as prevalent for deciding the admissible amount for release of funds under IEC:

State/UTs urban population in lakh	Max cost in lakh (Rs.)
0 -25	18
25-50	35
50-75	55
75-100	60
100-200	70
200-300	80
Above 300	90

B. CSMC Decision:

The Committee approved amendment in Fund Disbursal process of A&OE charges as proposed under PMAY (U).

14	Curtailment of the houses from the different projects under PMAY (U) from 08	
14	States (Agenda 14)	

A. Brief Information:

A total of 8 State Governments namely Assam, Bihar, Chhattisgarh, Jharkhand, Karnataka, Kerala, Madhya Pradesh and Tripura have proposed curtailment of the houses in different projects approved in various CSMC meetings. The SLSMC of these States have approved the curtailments under BLC, AHP and ISSR component of the PMAY (U). The reason of curtailments are broadly ineligible beneficiary, non-availability of land with the beneficiaries, land dispute, attachment of duplicate beneficiaries in DPRs, unwillingness of beneficiaries etc. The details of curtailments are as under:

S. No.	State	Vertical	Houses	No. of Houses for Curtailment	Projects	SLSMC Approval Date	Reduction in Central Share (Rs. Crore)	Reason
1	Assam	BLC	13553	13553	2	3.11.2017	203.295	Inability of beneficiaries to submit valid land document and duplicate beneficiaries
2	Bihar	BLC	20509	6646	67	23.3.2018	99.690	Valid land document not found.
3	Chhattisgarh	BLC	896	427	8	24.4.2018 5.9.2018	6.405	Land issue, duplicate beneficiary, wrong attachment in MIS
	ļ	AHP	10824	7512	2		112.680	Demand not available
4	Jharkhand	BLC	87903	6798	35	29.5.2018	101.970	Land dispute, Valid land document not found
5	Karnataka	BLC	20590	20590	197	20.6.2018	308.850	Ineligible beneficiaries after verification.
		AHP	6727	3627	13	20.6.2018		Insufficient state financial assistance. To be taken as BLC projects.
6	Kerala	BLC 9	017	917	7	3.5.2017	13.755	Ineligible beneficiaries after verification.
7	Madhya Pradesh	BLC 7	7353	1629	4	20.9.2018		Land issue, duplicate beneficiary, wrong attachment in MIS
		AHP 8	310	424	2			Change of vertical from AHP to BLC
8	Tripura	BLC 4			20 1		_	Land dispute, possession of forest land, unwillingness to contribute by beneficiaries.
			7	71,602			1,074.030	

B. CSMC Decision:

The Committee approved curtailment of 71,602 houses from 8 States under different verticals of PMAY (U) as under:

- 1. The adjustment of the Central share would be as per city-wise project details for curtailment as given in Annexure XII.
- 2. State Government to ensure uploading of revised signed annexure (7B & 7C) and remove the curtailed beneficiaries from PMAY (U)-MIS. Further, before removing the beneficiaries from PMAY (U)-MIS State may ensure that no eligible and willing beneficiary is removed/curtailed.
- 3. State to ensure that all the DPRs where the curtailment is proposed are revised accordingly and uploaded on website of SLNA/Department.
- 4. The State and UTs should propose new projects after due diligence with regard to selection of beneficiaries to avoid cancellation/dropping of projects in future.



A. Basic Information:

The proposal under consideration of CSMC was for Central Assistance for 07 AHP, 20 AHP (PPP), 17 BLC (New) and 03 ISSR projects submitted by State of Maharashtra. The salient details of the proposal are as under:

(Rs. in lakb)

Componen	No. of Projects (cities)	Total No. of houses proposed	į.	Central Assistance	State share	ULB share		Date of Appeaisal by SLAC / approval of SLSMC
ISSR	3(2)	1,019	1019	1,019.00	1 1 019 BN	Not finalized	Not healized	18.9.2018/ 24.09.2018
AHP	7(5)	3,256	3256	4,884.00	3,256.00	589.73	4143.304	
АНР (РРР)	20(18)	15,044 EW\$ & 1504 LIG	15044	22,566.00	15,044.00	Not finalised	Not finalized	
BLC(New)	17(17)	2946	2946	4,419.00	2,946.00	291.72	9260.11	
	Total	23,769	22,265	32,888.00	22,265.00	881.45	13,403.414	

B. Additional information given by the State:

- i. Demand survey in 382 approved HFA towns/cities of the State is in progress.
- ii. BLC (N): Beneficiaries are being entered in MIS of PMAY (U).
- iii. Out of total 5,18,062 houses sanctioned, work order for construction of 55,820 houses has been given.
- iv. State Government has fixed a target of sanctioning 4,70,000 for FY 2018-19.
- v. State Government has made a provision of Rs. 781.74 Crore for PMAY (U) projects.

 Additional requirement will be supplemented through Maharashtra Shelter Fund.
- vi. Under SRA (Repair & Reconstruction), there are 4615 free slum houses under AHP that will be distributed to beneficiaries; living there presently and building have been classified as dangerous. No funds are being taken from respective Central and State Governments. After reconstruction, tenants will be the owner of that particular house.
- vii. At number of locations, the number of houses are less than 250 houses mandated under AHP vertical of PMAY (U), which are part of the demand of the city under AHP vertical. The CSMC is requested to relax the condition as per para 6.4 of the PMAY (U) guidelines to facilitate construction of houses.

C. CSMC observations:

i. The State needs to expedite the demand survey process and submit HFAPoAs for all the approved cities under the Mission at the earliest.

- ii. Grounding of houses needs to be expedited so that the construction can be completed as per schedule timeline.
- iii. Out of 5,18,062 houses sanctioned earlier, beneficiaries attached with valid Aadhaar are 29,573 only (6%). The State should expedite all MIS entries and beneficiary attachment.
- iv. Utilization Certificates for Rs.371.58 cr. under PMAY (U) is pending. State should expedite submission of pending UCs.
- v. JnNURM: More than 36,000 completed houses constructed under JNNURM may be allotted to the beneficiaries of PMAY (U) after following due procedure. State should also certify that old beneficiaries of JNNURM schemes are either not available or not ready to take such houses.
- vi. Maharashtra Government has to make extra efforts to ensure that CLSS benefits reach to larger section of society.
- vii. For AHP projects, State Government may place on record all required approvals from the concerned authorities in a time bound manner. Similarly, BIS standard and relevant provisions of NBC should be ensured in all projects. Funds for ISSR and AHP projects will be released on confirmation by State Government about selection of Developer for the project and that work order has been placed.
- viii. ISSR project: Adherence to the provision contained in para 4.8.11 of the PMAY (U) guidelines must be ensured.
- ix. In case of 4615 redevelopment houses in Mumbai to be considered in AHP component for meeting up to overall housing shortage even if there is no Central Assistance claimed for, State Government may ensure the eligibility of beneficiaries as per PMAY (U) guidelines. Also State Government should account for implication of other benefits like under GST, Income tax etc. in project formulation itself. State Government may confirm eligibility and undertaking for other benefits in writing to the Mission Directorate.
- x. State Government may ensure that all the unoccupied houses under JNNURM are occupied by the eligible beneficiaries.
- xi. SLSMC Minutes for the proposal are awaited so the proposal is considered as subjected to decisions taken by SLSMC.

D. CSMC Decision:

In view of the above, CSMC

- i. accorded relaxation as per the provision at para 6.4 of PMAY (U)-HFA guidelines in respect of the AHP projects having less than 250 houses; and
- ii. approved Central Assistance and recommended for release of first instalment of the Central Assistance for the State of Maharashtra as under:

Component	No! of Projects	HIIIIISUS	Central Assistance (Rs. in lakh)	l'	Condition(s), if any, for release of 1stinstalment
ISSR	3	1019	1019.00	I 407.60	(a) Compliance to the observations at para

					15C(vii), (viii) & (xi) above; (b) Aadhaar seeded beneficiary entries in MIS of PMAY (U).
АНР	7	3256	4884.00	1953.60	Compliance to the observations at para 15 C(vii)&(xi) above.
AHP (PPP)	20	15044	22566.00	9026.40	Compliance to the observations at para 15 C(vii)&(xi) above.
BLC(New)	17	2946	4419.00	1767.60	Aadhaar seeded beneficiary entries in MIS of PMAY (U).

Project-wise details are given at Annexure XIII-A, XIII-B, XIII-C and XIII-D.

I	4.0	Consideration	of	ratification	of	compliance	for	AHP	(PPP)	projects	of
	16	Consideration Maharashtra ap	pro	ved in-princi	ipal	in 33rd CSMC	(Age	enda 16)		

A. Basic Information:

The CSMC in its 33rd meeting held on 27.4.2018 had accorded 'in-principal' approval for 2 AHP projects at Barshi and Osmanabad subject to receipt of compliances. It was also decided that the release of Central Assistance will be subjected to ratification by CSMC. It was informed that the scrutiny report and detailed DPRs has now been received. The details of the projects are as under:

Rs. in lakh

	Projects	FF		Central Assistance				
АНР (РРР)	2(2)	Barshi 975 Osmanabad 900	1,875	2,812.50	1,875	Nil	1111 / /A A 4 1	11.4.2018/ 13.4.2018

B. CSMC Decision

In view of the above, the CSMC approved Central Assistance and recommended for release of first instalment of the Central Assistance for the State of Maharashtra to be given only to eligible PMAY(U) beneficiary as under:

Component	No. of Projects	No. of EWS houses	Central Assistance (Rs. in lakh)	1st instalment (40%) of Central Assistance (Rs. in lakh)	Condition(s), if any, for release of latinstalment
AHP (PPP)	2(2)	Barshi 975 Osmanabad 900	2812.50		Funds for AHP projects will be released on confirmation by State Government about selection of Developer for the projects and work order has been issued.

Project-wise details are given at Annexure XIV.

A presentation on PMAY (U) MIS system was made focussing on data entry status and gaps on following parameters:-

- 1. MIS Data Entry Status-Project Annexure Upload, Beneficiary Attachments with valid Aadhaar details, Uploading of MPR (Monthly Progress Report) including Physical and Financial on every month, Geo-Tagging Status of Houses constructed under BLC and AHP/ISSR component of the mission along with quality of the photographs, BLC+BLE Component: Moderation Pending Status, Updation of Invalid and Duplicate Aadhaar with correct seeding of Aadhaar number on MIS, Updation of SLTCs and CLTCs under Capacity Building Module, Updation of HFAPoA and AIP.
- 2. 100% Aadhaar Seeding by 31st October, 2018- All States/UTs have to ensure 100% Aadhaar seeding by 31st October, 2018 in PMAY (U) MIS for all projects.
- 3. Advisory on Geo-Tagging of Beneficiary led Individual House Construction'-All States/UTs were requested to moderate/approve photos as per the guidelines / specifications mentioned in the advisory (circulated on 10.08.2018 to all States/UTs).
- 4. State/UT wise Status of DBT information entered in PMAY MIS by SLNA- States/UTs were requested to ensure entry of DBT data on regular basis latest by the 10th date of every month.
- 5. Monthly Submission of MPR (Physical and Financial) on each project in PMAY(U) MIS by ULBs.-States/UTs were requested to ensure entry of MPR data on regular basis latest by the 10th date of every month.
- 6. Generation of Allotment letter for AHP houses from PMAY(U) MIS
- Recent validation and checks imposed on PMAY (U) MIS along with SOP/User Manual. -All the validations and checks recently imposed on PMAY (U) was explained. States/UT's were requested to download SOPs from PMAY (Urban) MIS.
- 8. Designing and development of the Android and IOS based mobile application and web-based monitoring of PMAY (U) women beneficiaries of completed houses- The mobile application which has been developed to capture testimony on PMAY (U) beneficiary and to capture her life transforming experience after moving into a pucca house under PMAY (U) was discussed. Stakeholder wise Roles and responsibilities were also discussed in this meeting.

The meeting ended with a vote of thanks to the Chair.

List of participants in the 38th meeting of Central Sanctioning & Monitoring Committee CSMC) of PMAY (U) held under the chairmanship of Secretary (HUA) on 26.9.2018

1	Shri Durga Shanker Mishra, Secretary, M/o HUAin Chair
2	Ms. Jhanja Tripathy, JS and FA, M/o HUA
3	Shri Amrit Abhijat, Jt. Secretary & MD (HFA), M/o HUA, Nirman Bhavan, New Delhi
4	Shri R.K. Gautam, Director (HFA-V), M/o HUA, Nirman Bhawan, New Delhi.
5	Shri R.S. Singh, Director (HFA-I), M/o HUA, Nirman Bhavan, New Delhi
6	Dr. Chandermani Sharma, Director, (HFA-IV), M/o HUA, Nirman Bhavan, New Delhi
7	Shri Umraw Singh, Director, NBO, Nirman Bhavan, New Delhi.
8	Shri S.C. Jana, Dy Secretary (HFA-III), M/o HUA, Nirman Bhavan, New Delhi
9	Ms. Anita Sirohiwal, Deputy Director (HFA-I), M/o HUA, Nirman Bhawan, New Delhi.
10	Shri Rahul Mahana, US (HFA-IV), M/o HUA, Nirman Bhawan, New Delhi.
11	Shri Jagdish Gupta, US (HFA-I), M/o HUA, Nirman Bhawan, New Delhi.
12	Shri Vinod Gupta, US (HFA-III), M/o HUA, Nirman Bhawan, New Delhi.
13	Shri B.K. Mandal, US (HFA-V), M/o HUA, Nirman Bhawan, New Delhi.
14	Ms. Usha P Mahavir, ED (Project) HUDCO New Delhi.
15	Shri Binoda Nand Jha, Addl. Secretary, UD & HD, Bihar.
16	Shri H.T.Suresh, Executive Director, HUDCO, New Delhi.
17	Shri Pawan Sharma, DUDA, Uttar Pradesh.
18	Shri C.N. Jha, Dy Chief, BMTPC, IHC Lodhi Road, New Delhi
19	Shri Arvind Kumar, DC-MIS, M/o HUA, Nirman Bhavan, New Delhi.
20	Shri Praveen Suri, S. Analyst, M/o HUA, Nirman Bhawan, New Delhi
21	Shri V. Subamaniam, Chief Engineer, Tamil Nadu Slum Clearance Board, Tamil Nadu.
22	Shri V. P. Jeyaseelan, Deputy Secretary, Housing & Urban Development, Tamil Nadu.
23	Shri M.S. Shanmugam, MD, Tamil Nadu Slum Clearance Board, Tamil Nadu.
24	Shri H.N. Gupta, Chief Engineer, UAD, Madhya Pradesh.
25	Shri Ravi Chaturvdei, EE, UADD, Madhya Pradesh.
26	Shri Umesh Pratap Singh, Director, SUDA, Uttar Pradesh.
27	Shri Atul Singh Chauhan, Prog. Officer, SUDA, Uttar Pradesh.
28	Shri S.K. Sinha, Uttar Pradesh.
29	Shri Sushanta Kumar Mishra, Joint Secretary & Joint Mission Director, H & UD, Odisha.
30	Shri Hitesh Phatak, MIS Specialist, Uttar Pradesh.
31	Shri D.M. Mugalikar, MHADA, Maharashtra.
32	Shri Bhavin Patel, G.M & P.C, Ahemedabad, Gujarat.
33	Shri Amit Patel, Municipal Engineer, UD & UHD, AHM, Gujarat.
34	Shri K.Yedukundala Rao, Project Manager, APUFIDC, Guntur
35	Ms. Y. Narmada Devi, Town Planning Deptt., Manipur.

36	Shri Soban Badonia, UAD, Madhya Pradesh.
37	Shri M. Manas Singh, Town Planning Deptt., Mainput.
38	Shri Sanjay Kumar, UD & HD, Bihar.
39	Shri Y. Peeter Singh, Executive Officer, Manipur.
40	Shri Anuj Shrivastava, SUDA, Chattisgarh.
41	Shri S. Hari Karan, Assistant Executive Engineer, TNSCB, Tamil Nadu.
42	Shri V. Pugazhenthi, Executive Engineer, Tamil Nadu Slum Clearance Board, Tamil Nadu.
43	Shri V. Rajan, General Manager, NHB, Delhi.
44	Shir Ashish Jain, Manager, NHB, Delhi.
45	Shri Ashok Kumar Gaur, HPL, Delhi.
46	Shri Satish Kumar Jain, General Manager, HPL, Delhi.
47	Dr R.C. Srivastava, Welfare Commissioner, M/o Labour & Employment, Delhi.
48	Shri Abhinav Agrawal, Add. Mission Director, SUDA, Chhattisgarh.
49	Shri Santosh Deb, Joint Director, UDD, Tripura.
50	Shri N.C. Sharma, Addl. Director, UDD, Tripura.
51	Shri Vijay S. Choudhary, Welfare Administrator, M/o Labour & Employment, Delhi.
52	Shri S. Gupta, JGM (Proj.), HUDCO, Delhi.
53	Shri Mukesh Kumar, MIS SLTC, UD & HD, Bihar.
54	Shri S. Muralidharan, HUDCO, New Delhi
55	Shri Raj Aryan, PMU- M/o HUA, Nirman Bhawan,New Delhi.
56	Shri Brijesh Kumar, PMU- M/o HUA, Nirman Bhawan, New Delhi.
57	Shri Divya Kumar Gatg, PMU- M/o HUA, Nirman Bhawan, New Delhi.
58	Shri Rohit Khandelwal, PMU- M/o HUA, Nirman Bhawan, New Delhi.
59	Shri Radhey Shyam Saini, PMU- M/o HUA, Nirman Bhawan, New Delhi.
60	Shri J.K. Prasad, PMU- M/o HUA, Nirman Bhawan, New Delhi.
61	Ms Lavanya Gotety, CB-Coordinator, PMU- M/o HUA, Nirman Bhawan, New Delhi.
62	Shri Akash Mathur, M/o HUA, Nirman Bhawan, New Delhi.
63	Shri Manish Kumat, PMU-M/o HUA, Nirman Bhawan, New Delhi
64	Dr. Khatibullah Shiekh, PMU- M/o HUA, Nirman Bhawan, New Delhi.
65	Dr. Sunil Pareek, Regional Coordinator, PMU- M/o HUA, Nirman Bhawan,New Delhi.
66	Shri R.M. Ravi, Regional Coordinator, PMU- M/o HUA, Nirman Bhawan, New Delhi.
67	Ms. Dipti Singh, PMU- M/o HUA, Nirman Bhawan,New Delhi.
68	Ms. Pooja Gupta, PMU- M/o HUA, Nirman Bhawan,New Delhi.
69	Ms. Chandana De Sarkar, PMU- M/o HUA , Nirman Bhawan, New Delhi.
70	Shri A.B.Kumar, PMU- Lead Engineer, M/o HUA, Nirman Bhawan, New Delhi.
71	Shri Manikandan, K.P., PMU-'M/o HUA, Nirman Bhawan, New Delhi.

Annexure II A: Salient details of 67 BLC projects submitted by Andhra Pradesh

		- '	Benefici	Beneficiary details	ls		Projec	Project Cost (Rs. in lakhs)	ı lakhs)	
S.No	S.No Name of the City/Town	No. of beneficiaries	General (including OBC)	SC	ST	Total project cost	Central Assistance	State share	Beneficiary share	1st instalment of Central Assistance
	2	3	4	5	9	7	8	6	10	11
Ţ	Flindupur	982	652	130	4	2751.00	1179.00	786.00	786.00	471.60
2	Ananthapuram	1000	953	32	15	3500.00	1500.00	1000.00	1000.00	00.009
3	Amalapuram	381	302	73	9	1333.50	571.50	381.00	381.00	228.60
4	Rajampeta	252	182	95	14	882.00	378.00	252.00	252.00	151.20
'n	Repalli	233	165	53	15	815.50	349,50	233.00	233.00	139.80
v	Narasaraopet	717	576	133	8	2509.50	1075.50	717.00	717.00	430.20
<u></u>	Kadiam	208	148	58	2	520.00	312.00	104.00	104.00	124.80
&	Rajahmundry Raral	248	187	22	4	620.00	372.00	124.00	124.00	148.80
6	Korukonda	193	116	70	4	482.50	289.50	96.50	96.50	115.80
10	Rajanagaram	467	385	82	0 7	1167.50	700.50	233.50	233.50	280.20
11	Secthanagaram	81	54	27	0 /	202.50	121.50	40.50	40.50	48.60
12	Mandapeta Rural	212	139	71	1 2	530.00	318.00	0 106.00	106.00	127.20
13	Prathipadu	55	48	5	5 2	137.50	82.50	0 27.50	27.50	33.00
14	Yeleawaram	64	1 58		9	0 160.00	96.00	32.00	32.00	38.40
15	Sankhavaram	45	43		2 (0 112.50	67.50	0 22.50	22.50	27.00
Minute	Minutes of the 38th CSMC/26.09,2018	8		الحد						3,000

Minutes of the 38th CSMC/26.09,2018

•									. 	
477.00	397.50	397.50	1192.50	1987.50	71	250	474	795	Srikalahasti	51
265.80	221.50	. 221.50	664.50	1107.50	9	82	355	443	Tirupathi	50
3822.00	3185.00	3185.00	9555.00	15925.00	23	482	5865	6370	Pendurthi	49
4251.00	3542.50	3542.50	10627.50	17712.50	25	707	6353	7085	Yelamanchili	48
4803.00	4002.50	4002.50	12007.50	20012.50	56	1218	6731	8002	Payakaraopeta	47
5616.60	4680.50	4680.50	14041.50	23402.50	87	640	8634	9361	Anakapalli	46
4415.40	3679.50	3679.50	11038.50	18397.50	55	1101	6203	7359	Bheemili	45
300.00	250.00	250.00	750.00	1250.00	15	5	480	200	Vizianagaram	44
2556.00	2130.00	2130.00	6390.00	10650.00	17	357	3886	4260	Nellimarla	43
1877.40	1564.50	1564.50	4693.50	7822.50	159	431	2539	3129	Gantyada	42
278.40	232.00	232.00	00'969	1160.00	5	31	428	464	Cheepurupalli	41
3243.60	2703.00	2703.00	8109.00	13515.00	883	561	3962	5406	S.Коtа	04
1410.60	1175.50	1175.50	3526.50	5877.50	24	251	2076	2351	Rajampeta	39
2203.80	1836.50	1836.50	5509.50	9182.50	10	267	3396	3673	Srikakulam (Gara)	38
2202.00	1835.00	1835,00	5505.00	9175,00	23	115	3532	3670	Narasannapeta	37
9945.00	8287.50	8287,50	24862.50	41437.50	93	2291	14191	16575	Etcherla	36
1549.80	1291.50	1291.50	3874.50	6457.50	-23	219	2342	2583	Amudalavalasa	35
						:				

Minutes of the 38th CSMC/26.09.2018

								T		
78.949.80	67.476.00	67,476.00	197,374.50	332,326.50	5181	21,533	104,869	131,583		
42.00	35.00	35.00	105.00	175.00	0	2	68	70	Pedana	2.9
600.00	500.00	500.00	1500.00	2500.00	-	128	864	1000	Machilipatham	99
220.80	184.00	184.00	552,00	920.00	11	148	209	368	Раплаци	65
1428.00	1190.00	1190.00	3570.00	5950.00	27	1027	1326	2380	Avanigadda	64
243.00	202.50	202.50	607.50	1012.50	0	209	196	405	Gudiwada	63
09.609	503.00	503.00	1509.00	2515.00	12	129	865	1006	Vemurii	62
450.60	375.50	375.50	1126.50	1877.50	2	70	629	751	Tenali	19
605.40	504.50	504.50	1513.50	2522.50	34	363	612	1009	Ponnuru	09
383.40	319.50	319.50	958.50	1597.50	31	245	363	639	Chilakaluripeta	59
541.20	451.00	451.00	1353.00	2255.00	53	302	547	905	Tadikonda	58
228.00	190.00	190.00	570.00	950.00	25	99	289	380	Sattenapalli	57
250.80	209.00	209.00	627.00	1045.00	10	113	295	418	Parthipadu	56
558.60	465.50	465.50	1396.50	2327.50	56	291	584	931	Pedakurapadu	55
253.20	211.00	211.00	633.00	1055.00	10	117	295	422	Mangalagiri	54
335.40	279.50	279.50	838.50	1397.50	. 83	128	348	559	Nagati	53
594.00	495.00	495.00	1485.00	2475.00	126	253	611	066	Chandragiri	52

Minutes of the 38th CSMC/26,09,2018



Annexute II - B : Salient details of 02 AHP projects submitted by Andhra Pradesh

			Benefici	ficiary details	80		Proje	Project Cost (Rs. in lakhs)	in lakhs)	
S.No	Name of the City/Town	No. of beneficiaries	General (including OBC)	sc	ST	Total project cost	Central Assistance	State share	Beneficiary share	1st instalment of Central Assistance (40%)
1	. 2	3	4	5	9	7	8	6	10	11
1	1 Tirupathi	8016	6299	1206	131	52943.40	12024.00	12024.00	21804.00	4809.60
7	2 Peddapuram	096	882	72	9	7013.50	1440.00	1440.00	2827.00	576.00
	Total	8,976	7,561	1278	137	59,956.90	13,464.00	13,464.00	24,631.00	5,385.60

Annexure III : Salient details of 54 BLC (N) projects submitted by Bihar

S, No.	S. No. Name of The Project	No. of houses	Details	1 1	of beneficiaries	ies	Total Cost of the Projects	Central State Share Assistance (@ (@ Rs. 0.50 Rs. 1.50 lakh)		Beneficiary Share	1st inst. of Central Assistance (40%) (in lakhs)
			GEN	SC	\mathbf{ST}	OBC					
~	Arwal Phase-II	638	200	28	∞	402	3196.38	957.00	319.00	1920.38	382.80
7	Bagaha Phase-II	86	10	15		99	555.66	147.00	49.00	359.66	58.80
ĸ	Bahadurganj Phase-III	2952	1665	110	13	1164	15379.92	4428.00	1476.00	9475.92	1771.20
4	Bakhtiyarpur Phase-III	871	91	235	0	545	4616.30	1306.50	435.50	2874.30	522.60
5.	Barauli Phase-II	1131	59	499	85	488	6050.85	1696.50	565.50	3788.85	678.60
9	Barh Phase-III	176	17	22	25	112	936.32	264.00	88.00	584.32	105.60
7	Barbigha Phase-II	201	19	79	0	103	1023.09	301.50	100.50	621.09	120.60
8	Biharsharif Phase-III	935	268	0"	٥	299	4815.25	1402.50	467.50	2945.25	561.00
6	Bihat Phase-III	302	82	92	60	125	1552.28	453.00	151.00	948.28	181.20
10	Bodhgaya Phase-III	629	76	346	0	207	3056.94	943.50	314.50	1798.94	377.40
1	Chakia l'hase-IV	1088	102	178	0	808	5799.04	1632.00	544.00	3623.04	652.80
12	Chapra Phase-II	398	39	52	14	293	2029.80	597.00	199.00	1233.80	238.80
13	Darbhanga Phase-II	1743	52	40	9	1645	9377.34	2614.50	871.50	5891.34	1045.80
14	Dhaka Phase-IV	719	300	72	8	347	3932.93	1078.50	359.50	2494.93	431.40
15	Dighwara Phase-III	2384	59	461	3	1861	12301.44	3576.00	1192.00	7533.44	1430.40



Minutes of the 38th CSMC/26.09.2018

16	Dumraon Phase-III	223	-4	61	12	136	1197,51	334.50	111.50	751.51	133.80
17	Ekma Bazar Phase-III	467	76	83	104	204	2414.39	700.50	233.50	1480.39	280.20
18	Fawha Phase-III	200	20	172	4	304	2645.00	750.00	250.00	1645.00	300.00
19	Gogri Jamalpur Phase-IV	364	19	6	0	336	1936.48	546.00	182.00	1208.48	218.40
20	Gjagdishpur Phase-II	1507	86	285	394	730	7610.35	2260.50	753.50	4596.35	904.20
21	Jehanabad Phase-II	169	9	61	10	92	838.24	253.50	84.50	500.24	101.40
22	Janakpur Phase-III	116	13	78	0	11	638.00	174.00	28.00	406.00	09.60
23	Kanti Phase-III	948	4	230	0	270	5014.92	1422.00	474.00	3118.92	568.80
24	Kaimur Bhabhua PH-II	88	-23	42	7	37	459.36	132.00	44.00	283.36	52.80
25	Kateya Phase-III	523	28	170	0	295	2798.05	784.50	261.50	1752.05	313.80
26	Katihat Phase-III	2054	407	197	93	1357	10927.28	3081.00	1027.00	6819.28	1232.40
27	Kesaria Phase-III	783	31	155	89	529	4196.88	1174.50	391.50	2630,88	469.80
28	Koath Phase-III	947	4	128	2	773	5056.98	1420.50	473.50	3162.98	568.20
29	Madhepura Phase-II	1436	218	138	0	1080	7869.28	2154.00	718.00	4997.28	861.60
30	Madhubani Phase-IV	1202	24	109	0	1069	6635.04	1803.00	601.00	4231.04	721.20
31	Mahnar Bazar-II	1594	8	505	11	988	8288.80	2391.00	797.00	5100.80	956.40
32	Maner Phase-II	2096	26	205	77	1750	10836.32	3144.00	1048.00	6644.32	1257.60
33	Marhaurah Phase-II	369	20	71	Ϋ́	273	1896.66	553.50	184.50	1158.66	221.40
34	Mehsi Phase-IV	1428	603	61	0	764	7611.24	2142.00	714.00	4755.24	856.80
35	Mohani Phase-II	438	11	167	53	201	2312.64	657.00	219.00	1436.64	262.80
	9 tot 00 50/ Of (30) shot = 1.3=										

Minutes of the 38th CSMC/26.09.2018



36	Motihari Phase-III	286	75	24	11	176	1544.40	429.00	143.00	972.40	171.60
37	Motipur Phase-III	312	16	53	6	234	1650.48	468.00	156.00	1026.48	187.20
38	Muraliganj Phase-III	1278	33	143	32	1070	7041.78	1917.00	639.00	4485.78	766.80
39	Muzaffarpur Phase-II	2000	532	601	41	826	10620.00	3000.00	1000.00	6620.00	1200.00
40	Naubatpur Phase-II	461	63	81	0	317	2406.42	691.50	230.50	1484,42	276,60
41	Nawghachiya Phase-III	570	77	36	0	532	2855.70	855.00	285.00	1715.70	342.00
42	Nfrmali Phase-III	111	7	14	0	93	630.48	166.50	55.50	408.48	09:99
43	Pakridayal Phase-III	200	Ę	28	0	171	1084.00	300.00	100.00	684.00	120.00
7	Parsa Bazar Phase-III	1070	64	179	un.	822	5457.00	1605.00	535.00	3317.00	642.00
45	Ramnagar Phase-II	731	64	217	4	409	4144.77	1096.50	365.50	2682.77	438.60
46	ใสมราย Phase-III	966	78	56	25	837	5428.20	1494.00	498.00	3436.20	597.60
47	Rivilganj Phase-III	383	34	09	4	285	1953.30	574.50	191.50	1187.30	229.80
48	Sahatsa Phase-II	1323	170	552	81	520	7342.65	1984.50	661.50	4696.65	793.80
49	Salıcbganj Phase-III	649	2	149	0	498	3452.68	973.50	324.50	2154.68	389.40
30	Simri Bakhtiyarpur Phase- III	1878	270	390	0	1218	10366.56	2817.00	939.00	6610.56	1126.80
51	Sítamarhi Phase-II	1584	229	198	55	1102	8648.64	2376.00	792.00	5480.64	950.40
52	Siwan Phase-II	1579	613	324	39	603	8305.54	2368.50	789.50	5147.54	947.40
53	Sonpur Phase-II	2610	693	464	2	1443	13311.00	3915.00	1305.00	8091.00	1566.00
54	Sugauli Phase-II	479	46	77	17	339	2586.60	718.50	239.50	1628.60	287.40
	Total	50,017	8331	8750	1341	31,595	264,637.16	75,025.50	25,008.50	164,603.16	30,010.20
Afrontee	3 Francis of the 38th CSMC /26 00 2019										



Minutes of the 38th CSMC/26.09.2018

Annexure IV - A: Salient details of 224 BLC (N) projects submitted by Chhattisgarh

Rs. in lakhs

No. No. Division Name of the City Name City 1 Bastar Jagdalpur 2 Bastar Jagdalpur 4 Bastar Bhairamgarh 4 Bastar Bade Bacheli 6 Bastar Caedam 7 Bastar Geedam 8 Bastar Charama 10 Bastar Charama 11 Bastar Kanker 12 Bastar Kondagaon												
Bastar	<u> </u>	No. of	ļ	Benefi	Beneficiary Details)etails			lotal Proje	Total Project Cost Detail		First instalment of ACA (40%)
Bastar	_ -	Beneficiary	GEN	sc	ST	OBC	Total	Central	State Share	Beneficiary Share	Total	Total Amt.
Bastar		150	70	14	17	49	150	225.00	119.10	107.56	451.66	90.00
Bastar Bastar Bastar Bastar Bastar Bastar Bastar Bastar Bastar		43	10	1	15	17	43	64.50	34.65	32.24	131.39	25.80
Bastar Bastar Bastar Bastar Bastar Bastar Bastar Bastar Bastar	garh	99	8	1	27	20	56	84.00	45.81	43.89	173.70	33.60
Bastar Bastar Bastar Bastar Bastar Bastar Bastar		40	10	2	10	18	40	00'09	33.32	33.05	126.37	24.00
Bastar Bastar Bastar Bastar Bastar Bastar Bastar	heli	24	5	0	13	9	24	36.00	19.99	19.81	75.80	14.40
Bastar Bastar Bastar Bastar Bastar	da	29	1	1	16	11	52	43.50	23.22	21.33	88.05	17.40
Bastar Bastar Bastar Bastar		25	4	1	11	6	25	37.50	20.57	19.59	77.66	15.00
Bastar Bastar Bastar Bastar		2	4	16	27	17	64	96.00	52.66	50.16	198.82	38.40
Bastar Bastar Bastar	41	82	59	0	11	12	82	123.00	67.47	64.27	254.74	49.20
Bastar Bastar		50	4	4	4	38	20	75.00	41.24	40.15	156.39	30.00
Bastar		43	7	3	12	21	43	64.50	34.39	31.53	130.42	25.80
	uo	89	10	3	19	36	68	102.00	53.62	47.73	203.35	40.80
Bastar	otto	24	2	0	12	10	24	36.00	20.17	20.31	76.48	14,40
Bastar	5	42	6	7	13	14	42	63.00	34.56	32.92	130.48	25.20
		21	2	0	12	4	21	31.50	17.28	16.46	65.24	12.60
Bastar	our	22	4	1	8	6	22	33.00	18.00	17.24	68.24	13.20
17 Bastar Sukma		33	13	4	12	4	33	49.50	27.22	26.50	103.22	19.80
\dashv		76	4	2	5	15	26	39.00	21.29	20.46	80.75	15.60
		130	29	14	22	65	130	195.00	108.80	107.35	411.15	78.00
20 Bilaspur Lormi		40	6	7	80	16	40	00.09	32.67	30,61	123.28	24.00

Minutes of the 38th CSMC/26.09.2018



68 40	30.00	32.00	27.00	53.40	14.40	25.20	32.40	35.40	30.60	31.80	09 6	19.20	82.20	02.20	10.20	10.20	34.00	12.30	13.20	30.60	19,80	24.00	33.00	20,00	14.40	14.40	10.20	16.80
351.24	200 52	145 10	21.070	12.0.41	/5.24	133.80	172.12	186.41	158.86	165.89	50.10	100.96	429.36	464.55	53.83	276.18	775.50	46.57	156.20	00.70	127.20	285.02	170.86	105.00	74.50	83.63	176.66	88.32
87.42	50.03	37.77	71.10	10 70	13.70	35.44	45.63	48.65	40.19	42.55	12.86	26.28	110.39	110.78	14.11	68.93	120 33	17.15	38.42	27.20	33.65	69.61	43.11	26.32	18.81	21.03	42.96	22.97
92.82	52.99	38.35	73.52	10 54	17.74	35,30	45.49	49.26	42.17	43.84	13.24	26.68	113.47	122.77	14.22	72.25	125.67	18.01	41.28	26.45	33.64	75.31	45.25	27.77	19.69	22.10	46.70	23.35
171.00	97.50	00.69	133.50	3,4,00	20.00	00.00	81.00	88.50	76.50	79.50	24.00	48.00	205.50	231.00	25.50	135.00	229.50	33.00	76.50	49.50	00.09	141.00	82.50	51.00	36.00	40.50	87.00	42.00
114	65	4	68	77	£ 5	7 ;	54	23	51	53	16	32	137	154	17	8	153	22	51	33	40	25	55	34	24	27	58	28
82	25	31	82	4	. 6		40	14	41	29	10	14	66	0	14	84	94	11	45	20	27	38	2	16	Ю	16	48	26
8	26	3	4	2		7		2	1	16	0	0	11	2	2	14	18	Ĺ	2	14	1	22	47	2	20	6	9	1-1
9	5	7	1	C	22	3 .	r l	\$	9	7	9	15	25	5	1	17	21	4	2	14	6	23	4	11	0	0	2	1
18	6	ß	2	80	-	1 (7	3	3	-	0	3	2	147	0	11	ន	9	2	0	60	11	77	2	-	2	2	0
114	65	94	68	24	42	2 2	40	59	51	53	16	32	137	154	17	06	153	22	51	33	40	24	55	34	24	27	85	28
Bilaspur	Kota	Pendra	Sargaon	Sirgitti	Saragaon	Kharod	Marou	Naya Baradwar	Saktı	Nawagarh	Adbhar	Balouda	Dalshara	Janjgir Naila	Pali	Korba	Katghora	Bilha	Kharsia	Dhatamjaigath	Saranggarh	Raigarh	Kirodimalnagar	Pussour	Gharghoda	Lailunga	Balod	Gundardehi
Bilaspur	Bilaspur	Bilaspur	Bilaspur	Bilaspur	Bilaspur	Bilaspu	Bileania	Dukispuz	ı Maspur	Bilaspur	Bılaspur	Bilaspur	Bilaspur	Bilaspur	Bilaspur	Bilaspur	Bilaspur	Bilaspur	Biiaspur	Bilaspur	Bilaspur	Bilaspur	Bilaspur	Bilaspur	Bilaspur	Bilaspur	Durg	Durg
21	22	23	24	25	26	27	14 6	9 8	63	30	31	32	33	34	35	36	37	38	39	40	41	42	43	44	45	46	47	84

2

Minutes of the 38th CSMC/26,09,2018

-

Minutes of the 35th CSMC/26.09.2018

12.60	30.60	147.00	12.00	25.80	15.60	80.40	25.20	20.40	35.40	85.20	4.80	1 20	0.60	3.00	55.00	70.00	119.40	58.80	21.60	16.80	17.40	20.40	18.60	00 69	39.00	10.80
65.34	158.51	747.25	62.19	133.08	80.90	406.25	127.41	150 34	184 30	438.69	25.28	622	48.24	822.67	270.47	36176	619.23	292.12	112.41	86.44	89.94	95,65	96.01	354.38	188.08	56.73
16.54	40.03	181.75	15.75	34.06	20.48	97.86	30.73	37.10	47.09	109.47	6.64	1.57	11 40	207.25	67.50	69 06	157.04	60.69	28.70	21.60	22.67	19.37	24.14	88.23	40.58	14.74
17.30	41.98	198.00	16.44	35.42	21.42	107.39	33.68	39.74	48.80	116.22	6.64	1.65	12.75	217.87	73.88	95.63	163.69	76.03	29.71	22.84	23.77	25.28	25.37	93.65	50.00	14.99
31.50	76.50	367.50	30.00	64.50	39.00	201.00	63.00	73.50	88.50	213.00	12.00	3.00	24.00	397.50	138.00	175.50	298.50	147	54.00	42.00	43.50	51.00	46.50	172.50	97.50	27.00
21	51	245	20	43	792	134	42	49	59	142	~	2	16	265	92	117	199	8%	36	28	52	34	31	115	65	18
19	12	108	0	26	25	120	16	42	33	106	9	7	12	123	35	89	138	20	31	18	21	33	16	52	38	0
0	0	48	20	60	0	2	=	2	16	25	7	0	0	2	20	13	7	n	0	2	Ţ	0	0	6	3	0
7	38	39	0	4	0	τ.	ī.	4	3	9	0	0	60	4	43	22	41	42	3	9	3	0	13	33	14	14
0	-	8	0	10	-	7	10	Ψ,	rv.	V)	0	0	Ţ	128	6	14	13	3	2	2	4	Ţ	2	21	10	4
21	2.1	245	20	43	26	134	42	49	59	142	∞ 	2	16	265	92	117	199	86	36	28	29	34	31	115	65	18
Pandatarai	Pandariya	Kawardha	Bodla	Kawatdha	Shahpur-lohara	Chuikhadan	Gandai	Rajnandgaon	Chhuriya	Ambagarh Chowki	Ambagarh Chowki	Churiya	Dhamdha	Dongargarh	Gandai	Khairagarh	Rajnandgaon	Mahasamund	Palari	Lawan	Kasdol	Bilaigarh	Bhatgaon	Bhatapara	Balodabazar	Bhatgaon
Durg	Durg	Durg	Durg	Durg .	Durg	Durg	Durg	Durg	Durg	Durg	Durg	Durg	Durg	Durg	Durg	Durg	Durg ;	Raipur	Raipur	Raipur	Raipur	Raipur	Raipur	Raipur	Rapur	Raipur
77	20	76	8	81	82	83	84	85	98	87	88	68	90	91	92	93	94	95	96	25	88	88	100	101	102	103

Minutes of the 38th CSMC/26.09.2018



65.40	40.80	61.20	102.00	18.60	96.00	139.20	39,60	59.40	112.20	59.40	281.40	9.60	12.60	7.80	19.80	19.80	18.60	64.20	39.60	130.20	9.60	109.80	13.80	84.60	20.40	16.80	21.60
277.49	211.55	315.13	519.88	96.33	471.37	673.82	203.75	307.09	561.21	308.64	1450.90	49.70	64.32	39.86	103.08	101.15	93.89	331.79	195.08	682.09	49.66	521.00	69.30	405.25	107.56	88.84	113.65
40.66	53.64	78.85	127.49	24.37	106.73	147.75	50.91	77,43	132.40	78.30	363.97	12.57	15.82	10.17	26.29	24.92	22.58	83.61	44.26	176.20	12.54	108.82	16.49	86.65	28.14	23.36	29.63
73.33	55.91	83.28	137.39	25.46	124.64	178.07	53.84	81.16	148.31	81.84	383.43	13.13	17.00	10.19	27.29	26.73	24.81	87.68	51.82	180.39	13.12	137.68	18.31	107.10	28.42	23.48	30.03
163.50	102.00	153.00	255.00	46.50	240.00	348.00	99.00	148.50	280.50	148.50	703.50	24.00	31.50	19.50	49.50	49.50	46.50	160.50	99.00	325.50	24.00	274.50	34.50	211.50	51.00	42.00	54.00
109	89	102	170	31	160	232	99	66	187	66	469	16	21	13	33	33	31	107	99	217	16	183	23	141	34	28	36
29	45	85	113	26	77	29	56	69	79	89	175	11	1	0	30	25	20	74	47	135	6	1.19	15	48	11	17	20
80	7	0	13	1	35	11	4	27	12	1	19	0	9	5	1	4	1	9	13	7	0	5	4	13	10	7	0
24	6	0	28	3	43	12	2	3	16	25	45		12	٥	0	3	£.	٥	1	23	5	18	3	54	2	1	0
91	7	11	16	1	5	142	-	0	8	5	230	4	7	7	7	1	7	18	ū	52	7	41		26	=	60	16
109	89	102	170	31	160	232	99	66	187	96	469	16	21	13	33	33	31	107	99	217	16	183	23	141	34	28	36
Bilaigarh	Lawan	Simga	Dhamtari	Nagari	Kurud	Bhakhara	Magarload	Nagari	Aamdi	Rajim	Fingeswar	Rajim	Bagbhara	Ваѕпа	Pithoura	Tumgaon	Gobranawapara	Raipur	Tildaneora	Birgaon	АЬһлприг	Gobranawapara	Birgaon	Raipur	Rajpur	Bairampur	Ramanujaganj
Raipur	Ratpur	Raipur	Raipur	Raipur	Raipur	Raipur	Raipur	Raipur.	Raipur	Raipur	Raipur	Raipur	Raipur	Raipur	Raipur	Raipur	Raipur	Raipur	Raipur	Raipur	Raipur	Raipur.	Raipur	Raipur	Surguja	Surguja	Surguja
104	105	106	107	108	109	110	111	112	113	114	115	116	117	118	119	120	121	122	123	124	125	126	127	128	129	130	131

Winutes of the 38th CSMC/26.09.2018

221112	-		_							_	Ahadi tand 176 Ahadi tanda	Abadita	
6144 00	31424.74	7760.08	8304.67	15360.00						10240	Total		-]
36.60	194.79	51.83	51.46	91.50	61	37	12	7.	_	61	Lakhanpur	Surguja	248
115.80	596.22	149.20	157.52	289.50	193	0,4	38	4	81	193	randikapur	_	. 0
13.80	73.74	19.76	19.48	34.50	23	ì	- 8	٦,	7	201	Ambilonii	_	147
29.40	156.25	41.47	41.28	(3.50	54 6	3 5	7	+ c	` u	23	Surainur	. —	146
12.00	03.13	74.01			,	5	c	-	-	07	Lakhanniir	Surguia	145
20.00	65.13	16.42	17.21	31.50	21	13	5	7	1	21	Sitapur	Surgula	144
36.00	183.84	45.27	48.57	90.00	8	34	8	2	16	09	Manendragarh	ourgula.	<u></u>
15.60	81.50	20.97	21.53	39.00	26	9	∞	-		707	Cummun	cSul	. [
27.00	139.67	35.27	36.90	67.50	45	23	=	>		C + 1	Indhunyird	S. S. J.	5
102.00	528.20	133.31	139.89	255.00	1,0	152	٥	<u> </u>	7	0/1	D.il	Surging	=======================================
/U.4U	202.03	77:77			į			٥	,	170	Shirmircharcha	Surguia	140
04.02	27 672	01.32	95.81	175.50	117	70	9	гO	36	117	Baikunthpur	Surguja.	139
01/90	133 50	32.23	35.27	66.00	44	21	7	4	12	44		Surgula	138
19.20	101.92	26.99	26.93	48.00	32	19	7	-	52	32	-	Surgula	15/
50.40	261.38	66.36	69.02	126.00	84	23	16	2	30	84	Nunkuri	Comment	. -
15.60	82.12	21.42	21./0	22.00	3	,		;	1	3	7	Sprenie	13,4
07.10	02.12	21.42	21.70	39.00	26	∞	11	5	7	26	Pathalgaon	Surgula	135
34 20	176.79	44.46	46.83	85.50	57	37	18	1	$\frac{1}{ }$	57	Bagicha	Sugue	134
24.60	126.71	31.73	33.48	61.50	41	15	16	~		41	NOIDA		٠, ١, ٠
13.80	72.67	18.97	19.20	54.50	3)	- 1	3	V-4.		122
			300	00 70	۶	4	-	-		23	Kusmi	Surguja	132

_
land
badi
and (76 A
Abadi 🗓
,

Name City Beneficiary GEN SC S	Beneficiary Details	ls.		Total Project	et Cost in	Total Project Cost including PMC		
Bastar 332 47 15 Beejapur 62 1 13 Pakanjore 173 110 17		OBC	Total	Central Share	State Share	Beneficiary Total Share	Total	1st instalment of Central Assistance
Beejapur 62 1 13 13 17 17 17								(40%)
Seejapur 62 1 13 13 Pakanjore 173 110 17	CI	152 118	332	498.00	273.16	260.21	1031.37	199.20
Pakanjore 173 110 17	13 29	19	62	93.00	51.70	51.35	196.05	37.20
		22	173	259.50	142.34	135.59	537.43	103 80
4 Bastar Charama 67 6 2 7	2 7	52	29	100.50	54.80	52.51	207.81	40.20



_	Т-	_	_	-		_	т	1		Τ-	-	_	_	7	_	T-	.	т-	-	Т	_		- T	7	<u> </u>	_	,
171.60	166.80	34.20	75.60	12.00	24.60	103.80	88.80	27.60	52.20	21.00	33.00	25.80	25.80	59.40	27.60	58.80	20,40	63.00	14.40	60.00	12.00	39.00	45.00	39.00	00.9	100,20	21.60
902.86	863.60	176.79	389.34	63.21	129.63	532.15	464.92	136.27	276.58	110.35	173.94	132.41	128.14	312.02	141.89	304.20	102.31	326.18	74.35	310.45	62:09	201.92	232,79	200.32	31.29	519.19	112.08
235.57	217.88	44.67	797.67	16.54	33.95	131.43	122.35	33.20	72.99	28.69	45.47	32.92	29.78	81.06	35.39	76.81	24.27	82.29	18.70	78.41	15.68	50.94	58.75	49.87	8.02	131.45	28.45
238.29	228.72	46.62	102.67	16.67	34.18	141.22	120.57	34.07	73.09	29.16	45.97	34.99	33.86	82.46	37.50	80.39	27.04	86.39	19.65	82.04	16.41	53.48	61.54	52.95	8.27	137.24	29.63
429.00	417.00	85.50	189.00	30.00	61.50	259.50	222.00	69.00	130.50	52.50	82.50	64.50	64.50	148.50	00.69	147.00	51.00	157.50	36.00	150.00	30.00	97.50	112.50	97.50	15.00	250.50	54.00
286	278	57	126	20	14	173	148	46	87	35	55	43	43	66	46	86	34	105	24	100	20	65	75	65	20	167	36
132	91	14	75	8	17	114	113	22	19	7	14	25	42	82	97	47	23	95	16	40	10		48	<u>81</u>	3	128	26
109	154	15	40	6	20	11	19	1	6	91	13	1	0.	6	12	9	3	26	4	35	∞	\$	11	42	4	&.	9
14		12	5	1	0	2	0	19	14	12	28	12	1	5	4	35	4	16	4	61	2	81	16	3	3	24	3
31	25	16	9	2	4	46	91	4	3	0	0	5	0	3	7	01	4	7	0	9	0	0	0	2	0	7	
286	278	57	126	20	41	173	148	46	87	35	55	43	43	99	46	86	34	105	24	100	20	65	75	65	10	167	36
		Kondagaon	Narayanpur		Konta	Sirgitti	Maihar		ryan	501		nda	Pali		Chhurikala		Bilha	Pathariya		Raigarh		Dharamjaigarh		Chiklakasa	Doundilohara	rdehi	32 Durg Gurur
	·	Bastar K	Bastar	Í	:]	.	1										-		ĺ	i	Ī	Jū.		Durg			Durg C
5	ي	7	∞]	6	10		12	13	14	15				1								27		29		ļ	32

Minutes of the 38th CSMC/26.09.2018

149 11 56 15 67 149 37 3 5 1 48 57 13 0 2 4 7 13 18 4 13 3 16 15 18 2 4 7 13 111 21 92 11 28 7 411 15 1 1 1 1 1 1 1 1 1 1 1 1 1 1 1 1 1 1 1 1 1 1 1 1 1 1 1 1 1 1 1 1 1 1 1 1 1 1 1 1 1 1 1 1 1 1 1 1 1 1 1 1 1 1 1 1 1 1 1 1 1 1		Doundi	25	2		3.	20	25	37.50	19.00	19.75	76.25	15.00
77 3 5 1 48 57 85.50 45.92 42.29 17.37.1 3 6 4 7 13 19.50 10.58 9.94 40.02 8 4 1 3 58 78 117.00 63.96 60.99 24.155 15 2 0 3 10 15 22.50 12.11 1121 40.02 111 21 2 0 3 10 15 22.50 12.11 1121 40.02 111 21 92 11 287 41 616.50 33.41 32.49 1276.00 15 1 2 4 2 20 28 42.00 23.04 23.09 18 2 4 2 20 28 42.00 23.04 23.11 45.83 15 4 5 14 21.00 12.30 12.30 45.89 45.89	Z	Nawagarh	149	111	56	15	67	149	223.50	124.59	123.12	471.21	89.40
33 0 2 4 7 13 19.50 10.58 9.94 40.02 18 4 13 3 88 78 117.00 63.96 60.99 241.95 15 2 0 3 10 15 22.50 12.11 11.21 45.82 111 21 92 11 287 411 616.50 33.741 32.49 127.640 15 1 2 41 12.50 112.10 43.249 127.640 18 2 1 2 4 75 112.50 61.04 37.36 23.09 18 2 2 4 2 10.28 42.00 23.11 87.15 150 4 2 2 2 42.00 23.04 481.74 150 4 2 1 4 2 12.50 13.04 22.11 13.15 160 4 3	브귀)hamdha	57	3	5	1	48	57	85.50	45.92	42,29	173.71	34.20
18 4 13 3 58 78 117.00 63.96 60.99 241.95 15 2 0 3 10 15 22.50 12.11 112.1 45.82 111 21 92 11 287 411 616.50 337.41 322.49 1276.40 15 1 18 2 54 75 112.50 61.04 57.36 230.90 18 2 2 4 2 20 28 42.00 23.04 22.11 481.74 150 48 2 15 65 150 225.00 127.36 129.38 412.1 16 5 1 6 14 20.00 15.39 423.4 412.1 17 10 53 34 50 147 220.50 15.23 412.1 412.1 18 4 30 5 4 2 5 14.62 5	- 1	Doundi	113			4	7	13	19.50	10.58	9.94	40.02	7.80
15 2 0 3 10 15 22.50 12.11 11.21 45.82 411 21 92 11 287 411 616.50 337.41 322.49 1276.40 75 1 18 2 54 75 112.50 61.04 57.36 230.90 15 1 18 2 20 28 42.00 23.04 22.11 87.15 150 48 22 15 65 150 225.00 127.36 129.38 481.74 150 48 22 15 65 150 225.00 127.36 129.38 481.74 150 48 22 15 65 150 225.00 127.36 129.38 481.74 14 2 5 1 6 14 21.00 10.89 9.32 41.21 150 4 30 5 54 93 139.50 76.63 73.24 289.37 17 10 23 34 50 147 220.50 121.00 115.39 456.89 15 19 34 37 69 159 238.50 130.82 124.62 493.94 17 10 2 7 62 108 162.00 87.01 79.11 328.12 18 5 11 10 12 38 57.00 190.34 177.34 719.08 19 4 0 0 15 17 25.50 13.91 13.23 52.64 17 0 2 0 15 17 25.50 13.91 13.23 52.64 18 62 5 5 116 188 282.00 152.03 41.24 57.57 1 18 4 0 0 14 18 27.00 152.03 41.24 27.55 10 109 175 366 680 1020.00 556.18 57.71 210.389 164 2 27 27 27 27 27.60 133.15 13.27 511.42 164 2 2 2 2 2 2 2 2 2	-, -1	Jamul	78		13		58	78	117.00	63.96	66.09	241.95	46.80
111 21 92 11 287 411 616.50 337.41 322.49 1276.40 15 1 18 2 54 75 112.50 61.04 57.36 230.90 18 2 4 2 20 28 42.00 23.04 22.11 87.15 190 48 22 15 65 150 225.00 127.36 129.38 481.74 14 2 5 1 6 14 21.00 10.89 9.32 41.74 14 2 5 1 6 147 220.50 115.39 481.74 14 30 5 54 93 139.50 76.33 481.74 28.93 18 4 30 5 44 20.00 139.50 140.50 140.50 140.50 140.50 140.50 140.50 140.50 140.50 140.50 140.50 140.50 140.50 110.58 <td>-=-∤</td> <td>Parpodi</td> <td>15</td> <td></td> <td>0</td> <td>3</td> <td>01</td> <td>15</td> <td>22.50</td> <td>12.11</td> <td>11.21</td> <td>45.82</td> <td>9.00</td>	-=-∤	Parpodi	15		0	3	01	15	22.50	12.11	11.21	45.82	9.00
15 18 2 54 75 112.50 61.04 57.36 230.90 28 2 4 2 20 28 42.00 23.04 22.11 87.15 150 48 22 15 65 150 225.00 127.36 129.38 481.74 14 2 5 1 6 14 21.00 10.89 9.32 41.21 147 10 53 34 50 147 220.50 121.00 115.39 481.74 181 4 30 5 147 220.50 121.00 115.39 481.74 181 4 30 5 147 220.50 121.30 115.39 481.74 181 4 30 5 147 220.50 120.30 115.39 481.74 181 15 28.50 130.50 130.50 120.60 130.20 140.80 116.88 116.88 116.88		3hilai	411		92	11	287	411	616.50	337.41	322.49	1276.40	246.60
18 2 4 2 20 28 42.00 23.04 22.11 87.15 150 48 22 15 65 150 225.00 127.36 129.38 481.74 14 2 5 1 6 14 21.00 10.89 9.32 41.21 147 10 53 34 50 147 220.50 121.00 115.39 456.89 13 4 30 5 54 93 139.50 76.63 73.24 289.37 181 15 16 1 153 281 421.50 121.00 115.39 456.89 159 34 37 69 159 139.50 130.60 130.60 130.80 140.89 140.89 140.89 140.89 140.89 110.88 116.52 140.90 110.80 130.71 28.70 130.71 28.70 140.70 140.89 116.70 140.70 140.70 <td< td=""><td>- +</td><td>Ourg</td><td>75</td><td>1</td><td>18</td><td>2</td><td>54</td><td>75</td><td>112.50</td><td>61.04</td><td>57.36</td><td></td><td>45.00</td></td<>	- +	Ourg	75	1	18	2	54	75	112.50	61.04	57.36		45.00
150 48 22 15 65 150 225.00 127.36 129.38 481.74 14 2 5 1 6 14 21.00 10.89 9.32 41.21 47 10 53 34 50 147 220.50 121.00 115.39 456.89 33 4 50 147 220.50 121.00 115.39 456.89 38 4 30 5 49 139.50 76.63 73.24 289.37 48 1 16 7 153 281 421.50 224.31 205.60 851.41 108 7 153 281 421.50 224.31 205.60 851.41 108 7 152 168 162.00 87.01 79.11 328.12 108 5 11 10 12 38 57.00 30.77 28.75 116.74 15 1 1 1	╤╌┼	Jtai	28		4	7	20	28	42.00	23.04	22.11		16.80
14 2 5 1 6 14 21.00 10.89 9.32 41.21 47 10 53 34 50 147 220.50 121.00 115.39 456.89 33 4 30 5 4 93 139.50 76.63 73.24 289.37 281 15 16 7 153 281 421.50 224.31 205.60 811.41 159 34 37 69 159 238.50 130.82 124.62 493.94 108 7 32 7 62 108 162.00 87.01 79.11 328.12 134 3 0 12 10 11 14 21.00 11.68 11.52 44.20 155 11 10 12 38 57.00 30.77 28.75 116.52 157 0 1 1 14 21.00 11.68 11.62 11.68		Cumhari	150		22	15	65	150	225.00	127.36	129.38	481.74	90.06
147 10 53 34 50 147 220.50 121.00 115.39 456.89 33 4 30 5 54 93 139.50 76.63 73.24 289.37 81 15 106 7 153 281 421.50 224.31 205.60 871.41 289.37 159 14 37 69 159 238.50 130.82 124.62 493.94 108 7 52 7 62 108 162.00 87.01 79.11 328.12 134 3 69 159 234 351.00 190.54 177.54 719.08 18 5 11 10 12 38 57.00 177.54 719.08 155 11 14 21.00 11.68 11.52 44.20 155 31 16 15 17 25.50 13.91 13.91 13.23 25.64 17	- }	shashpur Lohara	14		3		9	14	21.00	10.89	9.32	41.21	8.40
33 4 30 5 54 93 139.50 76.63 73.24 289.37 81 15 106 7 153 281 421.50 224.31 205.60 851.41 159 34 37 69 159 238.50 130.82 124.62 493.94 108 7 32 7 62 108 162.00 87.01 79.11 328.12 134 5 140 22 67 234 351.00 190.54 177.54 719.08 188 5 11 10 12 38 57.00 11.52 44.20 155 11 10 12 38 57.00 11.62 116.52 44.20 155 11 14 14 25.50 13.91 13.23 52.64 17 0 2 0 15 17 25.50 13.91 13.23 44.20 18 4		andariya	147			34	50	147	220.50	121.00	115.39	456.89	88.20
281 15 106 7 153 281 421.50 224.31 205.60 851.41 159 34 37 69 159 238.50 130.82 124.62 493.94 108 7 32 7 62 108 162.00 87.01 79.11 328.12 34 5 140 22 67 234 351.00 190.54 177.54 715.08 38 5 140 22 67 234 351.00 190.54 177.54 715.08 38 5 14 22 67 234 351.00 190.54 715.44 715.08 44 0 0 11 14 21.00 11.68 11.52 44.20 55 31 50 15 17 25.50 13.91 13.23 52.64 18 4 0 0 14 18 27.00 14.83 14.29 55.14.52 <td></td> <td>andatarai</td> <td>93</td> <td></td> <td>30</td> <td>S</td> <td>54</td> <td>93</td> <td>139.50</td> <td>76.63</td> <td>73.24</td> <td>289.37</td> <td>55.80</td>		andatarai	93		30	S	54	93	139.50	76.63	73.24	289.37	55.80
159 19 34 37 69 159 238.50 130.82 124.62 493.94 108 7 62 108 162.00 87.01 79.11 328.12 234 5 140 22 67 234 351.00 190.54 177.54 719.08 18 5 11 10 12 38 57.00 30.77 28.75 116.52 14 3 0 0 11 14 21.00 11.68 11.52 44.20 255 31 50 13 161 255 382.50 28.75 11.67 88.56 17 2 0 15 17 25.50 13.91 13.23 52.64 18 4 0 0 14 18 27.00 14.83 14.29 55.64 18 6 5 5 11 18 27.00 14.83 14.29 57.71	57.1	shashpur lohara	281		901	<i>L</i> .	153	281	421.50	224.31	205.60	851.41	168.60
108 7 32 7 62 108 162.00 87.01 79.11 328.12 334 5 140 22 67 234 351.00 190.54 177.34 719.08 18 5 14 12 38 57.00 30.77 28.75 116.52 14 3 0 0 11 14 21.00 11.68 11.52 44.20 155 31 50 13 161 255 382.50 286.37 216.74 885.61 17 0 2 0 15 17 25.50 13.91 13.23 52.64 18 4 0 0 14 18 27.00 14.83 14.29 52.64 18 6 15 17 25.50 13.91 13.24 575.77 19 4 0 0 14 18 27.00 14.83 14.29 575.27	-	o ipariya	159		34	37	69	159	238.50	130.82	124.62	493.94	95,40
134 5 140 22 67 234 351.00 190.54 177.54 719.08 18 5 11 10 12 38 57.00 30.77 28.75 116.52 14 3 0 0 11 14 21.00 11.68 11.52 44.20 255 31 50 13 161 255 382.50 286.37 216.74 885.61 17 0 2 0 15 17 25.50 13.91 13.23 52.64 18 4 0 0 14 18 27.00 14.83 14.29 52.64 18 62 5 5 116 188 282.00 152.03 141.24 575.27 30 109 17 41 13 1378.50 680.38 515.64 575.77 30 109 175 366 680 1020.00 556.18 527.71 2103	"	3odla	108		32	7	62	108	162.00	87.01	79.11	328.12	64.80
18 5 11 10 12 38 57.00 30.77 28.75 116.52 14 3 0 0 11 14 21.00 11.68 11.52 44.20 15 1 1 4 25.50 13.91 13.23 52.64 17 2 0 1 1 25.50 13.91 13.23 52.64 18 4 0 0 15 1 25.50 13.91 13.23 52.64 18 4 0 0 14 18 27.00 14.83 14.29 56.12 18 5 1 16 18 282.00 152.03 141.24 575.27 50 1 4 1 349 919 1378.50 680.38 515.64 2574.52 50 1 4 1 349 919 1378.50 680.38 515.64 257.71 2103.89 50 <td>+</td> <td>andariya</td> <td>234</td> <td>5</td> <td>140</td> <td>22</td> <td>29</td> <td>234</td> <td>351.00</td> <td>190.54</td> <td>177.54</td> <td>719.08</td> <td>140.40</td>	 +	andariya	234	5	140	22	29	234	351.00	190.54	177.54	719.08	140.40
14 3 0 11 14 21.00 11.68 11.52 44.20 255 31 50 13 161 255 382.50 286.37 216.74 885.61 17 2 0 15 17 25.50 13.91 13.23 52.64 17 0 2 0 15 17 25.50 13.91 13.23 52.64 18 4 0 0 14 18 27.00 14.83 14.29 52.64 188 62 5 5 116 188 282.00 152.03 141.24 575.27 19 458 71 41 349 919 1378.50 680.38 515.64 276.52 30 109 175 366 680 1020.00 556.18 527.71 2103.89 22 27 39 96 164 246.00 179.06 155.50 677.56 <td< td=""><td> +</td><td>Jongargarh</td><td>38</td><td>5</td><td>11</td><td>10</td><td>12</td><td>38</td><td>57.00</td><td>30.77</td><td>28.75</td><td>116.52</td><td>22.80</td></td<>	 +	Jongargarh	38	5	11	10	12	38	57.00	30.77	28.75	116.52	22.80
255 31 50 13 161 255 382.50 286.37 216.74 885.61 7 0 2 0 15 17 25.50 13.91 13.23 52.64 18 4 0 14 18 27.00 14.83 14.29 56.12 188 62 5 5 116 188 282.00 152.03 141.24 575.27 19 458 71 41 349 919 1378.50 680.38 515.64 2574.52 380 109 175 366 680 1020.00 556.18 527.71 2103.89 222 4 34 22 162 222 333.00 179.06 165.50 677.56 64 2 7 39 96 164 246.00 135.15 130.27 511.42	₩.+	shatgaon	14		0	0	11	14	21.00	11.68	11.52	44.20	8.40
17 0 2 0 15 17 25.50 13.91 13.23 52.64 17 2 0 15 17 25.50 13.91 13.23 52.64 18 4 0 0 14 18 27.00 14.83 14.29 56.12 18 62 5 5 116 188 282.00 152.03 141.24 575.27 19 458 71 41 349 919 1378.50 680.38 515.64 2574.52 380 109 175 366 680 1020.00 556.18 527.71 2103.89 222 4 34 22 162 222 333.00 179.06 165.50 677.56 64 2 27 39 96 164 246.00 135.15 130.27 311.42	- +	Bilaigarh	255		20	13	191	255	382.50	286.37	216.74	885.61	153.00
17 0 2 0 15 17 25.50 13.91 13.23 52.64 18 4 0 0 14 18 27.00 14.83 14.29 56.12 188 62 5 5 116 188 282.00 152.03 141.24 575.27 519 458 71 41 349 919 1378.50 680.38 515.64 2574.52 580 30 109 175 366 680 1020.00 556.18 527.71 2103.89 222 4 34 22 162 222 333.00 179.06 165.50 677.56 64 2 2 7 39 96 164 246.00 135.15 130.27 311.42	 -	⁵ alari	17		2	0	15	17	25.50	13.91	13.23	52.64	10.20
18 4 0 0 14 18 27.00 14.83 14.29 56.12 188 62 5 5 116 188 282.00 152.03 141.24 575.27 19 458 71 41 349 919 1378.50 680.38 515.64 2574.52 580 30 109 175 366 680 1020.00 556.18 527.71 2103.89 22 4 34 22 162 222 333.00 179.06 165.50 677.56 64 2 27 39 96 164 246.00 135.15 130.27 511.42	'='-∤	alari	17	0	2	0	15	17	25.50	13.91	13.23	52.64	10.20
188 62 5 116 188 282.00 152.03 141.24 575.27 219 458 71 41 349 919 1378.50 680.38 515.64 2574.52 380 30 109 175 366 680 1020.00 556.18 527.71 2103.89 222 4 34 22 162 222 333.00 179.06 165.50 677.56 164 2 27 39 96 164 246.00 135.15 130.27 310.27 311.42		Haigarh	18	4	0	0	14	18	27.00	14.83	14.29	56.12	10.80
19 458 71 41 349 919 1378.50 680.38 515.64 2574.52 380 30 109 175 366 680 1020.00 556.18 527.71 2103.89 222 4 34 22 162 222 333.00 179.06 165.50 677.56 164 2 27 39 96 164 246.00 135.15 130.27 511.42		Aamdi	188	62	5	~_	116	188	282.00	152.03	141.24	575.27	112.80
580 30 109 175 366 680 1020.00 556.18 527.71 2103.89 222 4 34 22 162 222 333.00 179.06 165.50 677.56 164 2 27 39 96 164 246.00 135.15 130.27 511.42	-	3hakara	919	458	11	41	349	919	1378.50	680.38	515.64	2574.52	551.40
222 4 34 22 162 222 333.00 179.06 165.50 677.56 164 2 27 39 96 164 246.00 135.15 130.27 511.42		Kurud	089	30		221	366	089	1020.00	556.18	527.71	2103.89	408.00
164 2 27 39 96 164 246.00 135.15 130.27 511.42	 -+	Magarload	222			22	162	222	333.00	179.06	165.50	677.56	133.20
		Nagari	164		7.2	39	96	164	246.00	135.15	130.27	511.42	98.40

or the 56. CoMC/26.09.2018

_	-T-	Т	T	T	7-	T	1		7	_	1	1		- T	T	<u> </u>	
105.00	232.20	24.00	70.80	272 40	45.60	193.80	156.00	246.00	06.00	70.00	110.40	47.40	45.00	27.60	12.00	6,283.20	
488.66	1083.61	124.06	338.53	1339.07	225.67	1005.65	727.76	1220.83	492.29	251.32	720152	251 51	232.78	142.77	63.15	31,886.69	
97.02	216.74	31.20	72.07	304.19	55.25	254.84	145.43	283,20	122.19	64.88	135.71	96.56	58.78	36.05	16.46	7,705.01	
129.14	286.37	32.86				266.31				T		Т				89	
262.50	580.50	00.09	177.00	681.00	114.00	484.50	390.00	615.00	240.00	120.00	276.00	118.50	112.50	00.69	30.00	10,472 15,708.00	
175	387	9	118	454	76	323	260	410	160	02	184	62	75	46	20	10,472	
101	243	17	92	285	53	272	163	241	124	62	6	27	44	12	14	5,633	
34	19		6	22	<u>_</u>	17	=	8	-	4	8	20	15	1	77	1,597	
30	85	22	18	8	3	2	52	136	9	9	0		6	22		1,768	
01	40	<u>0</u>	15	49	4	19	34	24	29	∞	105	-	7	2	3	1,474	
175	387	40	118	454	76	323	260	410	160	80	184	79	75	46	20	10,472	
Gariyaband	Rajim	Rajim	Saraipali	Tumgaon	Mahasamund	Pithoura	Gobranawapara	Raipur	Tilda Newra	Kusmi	Jashpur	Bagicha	Kotba	Kotba	Sitapur	Total	
Raipur	Raipur	Raipur	Raipur	Raipur	Raipur	Raipur	Raipur	Raipur	Raipur	Surguja	Surguja	Surguja	Surguja	Surguja	Surguja		
[9]	62	63	64	65	99	67	89	69	70	7.1	72	73	74	75	92		

اچ

Annexure IV - B: Salient details of 24 AHP projects submitted by Chhattisgarh

Rs. in lakhs	Share 1st instalment (40 %	Assistance)	208.8																-		;		
	Beneficiary Share @0.75 lakh		261	108.75	174.00	195.75	1218	891.75	1457.25	43.50	195.75	130.50	174	108.75	, 43.5	65.25	282.75	43.5	108.75	174	186	315.75	261.00
	State Share @Rs 2.5 lakh)	870	362.5	580.00	652.5	4060	2972.5	4857.50	145.00	652.5	435.00	580	362.5	145	217.5	942.5	145	362.5	580	620	1052.5	870.00
	Central Share @Rs 1.5 lakh		522	217.5	348.00	391.5	2436	1783.5	2914.50	00.78	391.5	261.00	348	217.5	87	130.5	565.5	87	217.5	348	372	631.5	522.00
	Total Project		1653.00	688.75	1102.00	1239.75	7714.00	5647.75	9229.25	275.50	1239.75	826.50	1102.00	688.75	275.50	413.25	1790.75	275.50	688.75	1102.00	1178.00	1999.75	1653.00
	No. of Beneficiary		348	145	232	261	1624	1189	1943	58	261	174	232	145	58	87	377	58	145	232	248	421	348
	Name of the City		Adbhar	Ahiwara	Bade Bacheli	Balod	Bilaspur	Bilaspur	Bilaspur	fingeswar	Gobranawapar	Jagdalpur	Jaijaipur	Kharod	kirodimalnagar	kumhari	Lailunga	Lormi	Malhar	Pithora	Raigarh	Raipur	Rajim
	Ž. Žo.				9		٠,	9				10	11	12	13	14				.	-		21

Minutes of the 38th CSMC/26.09.2018

_	7	1	<u> </u>
313.2	9.69	261	5,795.40
391.5	87	326.25	7,244.25
1305	290	1087.5	24,147.50
783	174	652.5	14,488.50
2479.50	551.00	2066.25	45,880.25
522	116	435	9,659
Sarangarh	Sargaon	Simga	Total
22	23	24	

<u>______</u>

Minutes of the 38th CSMC/26.09.2018

Annexure 5 A: Salient details of 19 AHP projects submitted by State of Gujarat

Rs. in lakhs

Sr. No.	Name of City	Implimenting Agency	No of Houses	Total Project Cost	Central Assistance 1.5 L	State Share @ 1.5 L	Ulb Share	Beneficiary Share @	1st instalment (40%) of Central Assistance
ç. mi	Surat	SMC	5,484	46,614.01	8,226.00	8,226.00	0.01	30,162.00	3,290.40
2	Rajkot (RUDA)		288	1,889.39	432.00	432.00	161.39	864.00	172.80
	Rajkot (RUDA)		200	1,913.32	300.00	300.00	213.32	1,100.00	120.00
3	Rajkot (RUDA)		350	3,197.67	525.00	525.00	222.67	1,925.00	210.00
	Rajkot (RUDA)	RUDA	308	2,823.55	462.00	462.00	205.55	1,694.00	184.80
4	Rajkot (RUDA)		80	495.91	120.00	120.00	15.91	240.00	48.00
	Rajkot (RUDA)		440	4,019.93	00.099	660.00	279.93	2	264.00
ιn	Rajkot (RUDA)		1,022	9,749.24	1,533.00	1,533.00	1,062.24	5,621.00	613.20
9	Jamnagar	TAKO	240	1,928.20	360.00	360.00	488.20	720.00	144.00
7	Jamnagar) wil	128	818.28	192.00	192.00	50.28	384.00	76.80
ø3 	Jasadan	Jasadan NP	288	1,727.75	432.00	432.00	-	863.75	172.80
6	AUDA - Bopal	AUDA	245	2,853.27	367.50	367.50	770.77	1,347.50	147.00
10	AUDA - Koteshwar	AUDA	70	866.52	105.00	105.00	271.52	385.00	42.00
11	AUDA - Koteshwar	AUDA	266	3,126.55	399.00	399.00	865.55	1,463.00	159.60
Minnipe	Minutes of the 38th COMP 106 00 0010								

Minutes of the $38^{\rm th}$ CSMC/26.09.2018



project.	meeting held on 17.3.2016 and 47 houses have now been added in the AHP project.	now been ad	houses have	3.2016 and 47	ing held on 17	SMC mee	oroved in 7" C	* the original project was approved in 7" CSMC 1	* the
10,641.60	84,216.33	5,500.49	26,604.00	26,604.00	1,42,924.82	17,736		Total	
28.20	141.00	893.15	70.50	70.50	1,175.15	47	BMC	Bhavnagar *- Revised	13
436.80	3,536.42	1	1,092.00	1,092.00	5,720.42	728	GHB	GHB – Vadodata	18
504.00	3,560,20	ī	1,260.00	1,260.00	6,080.20	840	GHB	GHB — Surat	17
153.60	1,350.91		384.00	384,00	2,118.91	256	GHB	GHB – Patan	16
2,049.60	15,358.32	1	5,124.00	5,124.00	25,606.32	3416	GHB	GHB – Ahmedabad- Hathijan	13
403.20	2,352.04		1,008.00	1,008.00	4,368.04	672	GHB	GHB – Dholka	14
384.00	3,457.30	3	960.00	00:096	5,377.30	640	GHB	GHB – Dahegam	13
268.80	1,732.91	L	672.00	672.00	3,076.91	448		GHB - Bhavnagar	
768.00	3,537.98	,	1,920.00	1,920.00	7,377.98	1280	- T	GHB - Bhavnagar	12

Curtura

Annexure V -B: Salient details of 97 BLC (N) projects submitted by the State of Gujarat

237.85		0 77.32 KO OO	152.74	117.70	153.56	88.65	198.11	48.66	71.09	19.19	24.80	000000	77.77 74.04	3812	10.31		አ ሪን	50.11	35.60	77 56	27.40
Central Assistance	450.00						:						-		<u>:</u>	4-4					
State Share	618.15	206.05	412.10	309.08	412.10	206.05	515.13	241.08	323.50	103.03	135.99	80.36	249.32	206.05	86.54	222.53	247.26	309.08	181.32	686.15	129.81
OBC	230	89	70	104	87	. 45	207	44	28	15	31	38	26	43	18	41	98	104	8	67	51
ST	0	4	3	19	60	2	5	24	0	3	4	0	-	21	0	s S	ις.	0	Ţ,	196	2
sc	30	23	36	15	94	42	4	20	31	4	24	-	∞	2	0	8	12	24		31	20
Gen	40	5	91	12	16	11	34	29	89	28	1	0	88	31	24	← 1	17	22	0	39	7.7
No. of Houses	300	100	200	150	200	100	250	117	157	50	99	39	121	100	42	108	120	150	88	333	63
Project Cost	1306.00	433.37	864.84	651.78	865.66	444.70	1088.24	465.24	630.09	197.22	259.79	150.96	476.76	394.17	168.85	500.51	480.11	593.19	348.92	1263.21	251.71
City	Vadali	Chotila	Dhragandhra	Idat	Lunbdi	Mehmdabad	Modasa	Anklav	Balasinor	Ватеја	Bavla	Bopal-Ghuma	Borryavi	Borsad	Chaklashi	Dakor	Deesa	Dholka	Jamiraval	Jhalod	Kadi
R S	_	2	3	4	5	9	7	σ.	σ.	10	1.1	12	13	14	15	16	17	18	19	20	21

Minutes of the 38th CSMC/26.09.2018



40 80	135.00	110 40	103.20	63.60	186 00	27.60	94.20	49.20	67.80	00 06	42.00	162 60	78.60	119.40	37.80	86.40	61.80	53.40	108.60	91.20	142 20	20 40	70.20	37.20	63.00
31.44	120.52	109.03	67.89	47.14	123.45	26.13	84.08	38.23	48.21	57.17	26.04	95.37	40.52	86.27	31.06	60.32	110.60	27.18	70,92	46,41	72.38	14.96	35,73	32,51	111.80
102.00	337.50	298.50	258.00	159.00	465.00	69.00	235.50	123.00	169.50	225.00	105.00	406.50	196.50	298.50	94.50	216.00	154.50	133.50	271.50	228.00	355.50	73.50	175.50	93.00	157.50
140.11	463.61	410.04	354.41	218.41	638.76	94.78	323.50	168.96	232.84	309.08	144.24	558.40	269.93	410.04	129.81	296.71	212.23	183.38	372.95	313.20	488.34	100.96	241.08	127.75	216.35
38	154	117	8	74	52	23	129	25	99	94	49	195	24	120	54	87	16	65	114	63	70	6	26	8	13
0	21	13	34	0	8	1	3	9	17	4	5	1	89	13	0	← -1		6	9	10	50	0	0	0	3
4	11	9	29	æ	5	5	10	6	8	21		28	5	27	6	14	85	0	16	1	40	. 4	5	1	21
26	39	63	19	24	245	17	15	42	22	31	6	47	34	39	0	42	-	15	45	78	107	36	98	53	89
89	225	199	172	106	310	46	157	82	113	150	70	271	131	199	63	144	103	89	181	152	237	49	117	62	105
273.55	921.63	817.57	680.30	424,55	1227.21	189.91	643,08	330.19	450,55	591.25	275.28	1060.27	506.95	794.81	255.37	573.03	477.33	344.06	715.37	587.61	916.22	189.42	452.31	253.26	485.65
Kalol (G)	Kanajari	Kapadvanj	Khambhat	Kheralu	Mahudha	Mandvi(K)	Mansa	Nadiyad	Patadi	Sidhdhpur	Sutrapada	Vadnagar	Vapi	Vijapur	Viranigam	Vishnagar	Vadodara	Dabhoi	Godhra	Halol	Karjan	Padra	Savli	Sojitra	Vadodara
22	23	24	25	26	27	28	29	30	31	32	33	34	35	36	37	38	39	40	41	42	43	44	45	46	47



Minutes of the 38th CSMC/26.09,2018

, 42 60	33.00	00:00	07.07	04.42	121 40	04.101	112.20	02.217	26.40	40.80	38 40	730 70	120.00	20.00	77.40	11,40	17.40	27.00	04.60	00.09	78.60	103 80	00.001	49.20	135.00
				1.									2 16		E 6	1 6	3 -								1
20.70	13.25	34.75	13.75	84 64	47.08 87.54	206.78	430.31	84.73	35.11	65.94	02.79	166 49	101 25	20.101	46.10	0.62	21 81	30.52	60.79	43.51	34.40	57.30	24.89	36.74	218.11
106.50	82.50	190.50	73.50	358 50	328 50	160.50	280,50	162.00	00.99	124.50	96.00	346 50	225.00	73.50	190 50	43.50	144.00	171.00	241.50	150.00	196.50	259.50	237.00	123.00	337.50
146.30	113.33	261.68	100.96	492.46	451.25	220.47	385.31	222.53	99.06	171.02	131.87	475.98	309.08	100.96	261.68	59.75	197.81	234.90	331.74	206.05	269.93	356.47	325.56	168.96	463.61
788	30	119	37	143	123	74	121	72	35	74	41	187	125	26	51	c	83	-	82	22	34	61	132	32	128
5	1	2	0	20	10	0	1	īΩ		0	1.	9	4	19	23	0	2	112	20	54	98	90	22	16	0
21	4	'n	S	62	83	30	45	18	0	0	9	21	6	0	7	78	11		23	14	11	707	2	16	65
17	20	3	9	14	3	3	20	13	8	6	16	17	12	4	46	-	0	0	36	10	0	7	2	18	32
71	55	127	49	239	219	107	187	108	44	83	64	231	150	49	127	29	96	114	161	100	131	173	158	82	225
273.50	209.08	486.93	188.21	935.60	862.29	587.75	1096.12	469.26	191.77	361.46	295.07	988.96	635.93	195.10	498.30	103.87	363.62	436.42	634.03	399.56	500.83	673.27	587.45	328.70	1019.22
Vadodata	Kathlal	Botad	Gadhada	Rajkot	Rajkot	Rajkot	Rajkot	Jetpur	Jasdan	Visavadar	Amreli	Вадаѕата	Junagadh	Bilimora	Chhotaudepur	Dahod	Devgadhbariya	Dharampur	Lunavada	Navsati	Pardi	Santrampur	Shahera	Vijalpore	Dhrol
48	49	50	51	52	53	54	55	56	57	58	59	09	61	62	63	64	99	99	67	89	69	70	71	72	73



Minutes of the 38th CSMC/26.09.2018

91.80	30.00	33.00	123.00	07.70	27.00	109.80	31.20	30.00	30.00	24.00	76.20	37.20	09.86	34 20	15.00	44.40	19.80	7.80	14.40	10.20	51.60	7.80	46.80	6 869 40
157.91	38.18	57.21	247.81	179.08	34.25	166.32	39.34	47.53	37.99	30,75	73.82	38.54	104.57	35.43	11.33	33.98	15.01	13.38	20.97	11.72	62.34	10.77	34.71	6,795.42
229.50	75.00	82.50	307.50	243.00	67.50	274.50	78.00	75.00	75.00	00.09	190.50	93.00	241.50	85.50	37.50	111.00	49.50	19.50	36.00	25.50	129.00	19.50	117.00	17,173.5
315.26	103.03	113.33	422.40	333.80	92.72	377.07	107.15	103.03	103.03	82.42	261.68	127.75	331.74	117.45	51.51	152.48	68.00	26.79	49.45	35.03	177.20	26.79	160.72	23,590.7
52	43	53	132	112	16	110	21	20	98	. 2	54	42	100	33	8	25	22	13	17	7	79	13	4 .	
9	I	0	4	0	0	33	17	22	2	30	29	2	2	2	7	9	0	0	3	2	8	0	89	
52	2	2	20	40	3	26	Ö	2	9	1	17	4	43	4	10	9	11	0	2	7	15	0	3	
43	4	0	49	10	26	14	14	9	9	7	27	14	16	18	0	5	0	0	2	1	Ţ	0	0	
153	50	55	205	162	45 ,	183	52	50	50	40	127	62	161	57	25	74	33	13	24	17	86	13	.78	11,449
702.67	216.21	253.04	977.71	755.88	194.47	817.89	224.49	· 225.56	216.02	173.17	526.00	259.29	677.81	238.38	100.34	297.46	132.51	59.67	106.42	72.25	368.54	57.06	312.43	47,559.62
Kalavad	Porbandar	Una	Jamnagar	Rajkot	Bardoli	Bhachau	Mandvi (S)	Songadh	Tarsadi	Valsad	Bharuch	Chalala	Damnagar	Pethapur	Chhaya	Kutiyana	Ranavav	Mangrol	Veraval	Wadhwan	Chorvad	Jafrabad	Gandevi ,	Total
74	75	76	77	78	79	8	81	82	83	84	85	98	87	88	68	06	91	92	93	94	95	96	97	



Annexure 6-A: Salient Details of 5 AHP projects submitted by Madhya Pradesh

Š	Name			Central	State	IJLB /	EWS	
Ž	of City	EWS houses	Cost			nenting y	Beneficiary Share	1st instalment of Central share(40 %)
	Anuppur	233	26.910	3.495		010	9.320	1.398
2	Chhattarpur	300	34.580	4.500	1	0.010	16.500	1.800
2	Rewa	139	15.630	2.085		8.050	5.560	0.834
	Sama	33	8.150	0.495	-	3.970	1.320	0.198
15	Umaria	151	13.690	2.265	ı	2.430	6.040	9060
	Total:	856	98.960	12.840	Z	3.590 24.050	38.740	5.136



Annexure 6-B; Salient details of 146 BLC (N) projects subjected by the State of Madhya Pradesh

Rs. in crore

ď	Name of City	No of	Bottoff	J. 1	-	D			,			
;	ranne or only	TO OT	חבחבת	Denenciary Details	ans	rroject	Central G:	State		Ist	EWS	Per DU
0 1 1		Lows	General	သွ	ST	Cost	Share	Share	Share	instalment	Beneficiary	EWS
	-	sasnorr	(including							(40% of	Share	Share
			OBC)							Central share)		(In Lakh)
Ţ	Akodia	87	1.2	14	2	3.341	1.305	0.870	1	0.522	1.166	1.34
2	Alampur	329	206	102	21	12.667	4.935	3.290	1	1.974	4.442	1.35
	Amarwara	96	89	17	11	3.694	1.440	096.0	ı	0.576	1.294	1.35
4	Anjad	179	105	23	51	6.892	2.685	1.790		1.074	2.417	1.35
5	Aron	800	484	220	96	30.800	12.000	8.000	1	4.800	10.800	1.35
9	Ashoknagar	473	393	73	7	18.211	7.095	4.730	ı	2.838	6.386	1.35
_	Athner	274	250	21	3	10.544	4.110	2.740	1	1.644	3.694	1.35
σ	Badagaon	147	113	29	5	5.657	2.205	1.470	ı	0.882	1.982	1.35
6	Badagaon	180	128	41	11	6.927	2.700	1.800	-	1.080	2.427	1.35
10	BadaMalhera	739	561	144	34	28.452	11.085	7.390	-	4.434	9.977	1.35
<u></u>	Badawada	60	42	12	9	2.309	0.900	0.600	ı	0.360	0.809	1.35
12	Badi	187	148	30	6	7.196	2.805	1.870	-	1.122	2.521	1.35
13	Badoda	113	986	20	7	4.351	1.695	1.130	-	0.678	1.526	1.35
14	Badoni	510	362	114	34	19.635	7.650	5.100	-	3.060	6.885	1.35
15	Saihar	99	47	2	17	2.930	0.990	0.660	0.389	0.396	0.891	1.35
16	Balaghat	450	378	45	27	17.317	6.750	4.500	1	2.700	6.067	1.35
17	Baldeogarh	200	170	22	8	7.696	3.000	2.000	1	1.200	2.696	1.35
18	Banda	245	177	56	12	9,429	3.675	2.450	,	1.470	3.304	1.35
19	Baraily	567	436	72	59	21.819	8.505	5.670	,	3.402	7.644	1.35
20	Badod	268	134	73	61	9.782	4.020	2.680	,	1.608	3.082	1.15
Minutes	Minutes of the 38th CSMC/26,09,2018	.09.2018										

Minutes of the 38th CSMC/26,09,2018

<u>.</u>

1.35	1.35	1.34	1.35	1.35	1.35	1.35	1.35	1.35	1.35	1.35	1.35	1.35	1.35	135	1.35	1.35	1.35	1.35	1.35	1.35	0.79	1.15	1.35		1.50	1.35
10.004	2.535	9.152	5.400	6.741	2.925	17.472	3.375	0.959	9.356	2.022	5.851	84.417	4.220	8.347	4.247	3.236	47.117	12.150	3.141	6.413	3.316	1.529	1.079		0.674	4.718
4.446	1.128	4.098	2.400	3.000	1.302	7.776	1.500	0.426	4.164	0.900	2.604	37.560	1.878	3.714	1.890	1.440	20.970	5.400	1.398	2.850	2.526	0.798	0.480		0.270	2.100
,	,	ı	<u>'</u>		'	-	,	'	-	'	1	,	,	•	1	-	,	-	-	-	,	,			_	
7.410	1.880	6.830	4.000	5.000	2.170	12.960	2.500	0.710	6.940	1.500	4.340	62.600	3.130	6.190	3.150	2.400	34.950	9.000	2.330	4.750	4.210	1.330	0.800		0.450	3.500
11.115	2.820	10.245	000'9	7.500	3.255	19.440	3.750	1.065	10.410	2.250	6.510	93.900	4.695	9.285	4.725	3.600	52.425	13.500	3.495	7.125	6.315	1.995	1.200		0,675	5.250
28.529	7.235	26.227	15.400	19.241	8.350	49.872	9.625	2.734	26.706	5.772	16.701	240.917	12.045	23.822	12.122	9.236	134.492	34.650	8.966	18.288	13.841	4.854	3.079	1	1.799	13.468
270	18	43	24	5	6	36	12	7	23	0	53	65	18	46	16	23	116	- 62	21	139	06	45	13	,	×	35
58	23	58	74	66	43	221	47	14	182	34	88	429	67	45	73	99	802	143	23	21	09	10	12	,	4	45
413	147	582	302	396	165	1039	191	50	489	116	293	5766	246	528	226	151	2671	678	189	315	271	78	55	r c	33	270
741	188	683	400	200	217	1,296	250	71	694	150	434	6,260	313	619	315	240	3,495	006	233	475	421	133	08	7.	£ ;	350
Barwani	Betul	Bhanpura	Bhaurasa	Bhind	Bhitarwar	Biaora	Bijawar	Bilaua	Birsinghpur	Foda	Budni	Burhanpur	Chachaura- Binagani	Chand	Chanderi	Chandla	Chhatarpur	Chichli	ChauraiKhas	Deori	Dhannod	Dhamnod	Dhanpuri (Nargada Hari	Datat	Unar	Dharampuri
21	22	23	24	25	56	27	28	53	30	31	32	33	34	35	36	37	38	39	40	41	42	\neg	4 4	1 V	7	40

Minutes of the 38th CSMC/26.09,2018



																												_
1.35	1.35	1.35	1.35	1.35	1.35	1.35	1.35	1.35	1.35	1.35	1.35	1.35	1.35	1.23	1.35	1.35	1.35	1.35	1.35	1.35	1.35	1.35	1.35	1.35	1.35	1.35	1.35	
2.228	12.135	11.648	5.279	7.159	13.068	30.198	3.384	1.769	4.239	8.208	2.700	5.851	13.568	19.480	2.723	1.348	4.685	4.017	0.930	5.056	5.063	10.220	1.350	13.284	3.686	7.078	8.493	
0.990	5.400	5.184	2.346	3.186	5.808	13.440	1.506	0.786	1.884	3.648	1.200	2.604	6.030	9.528	1.212	0.600	2.082	1.788	0.414	2.250	2.250	4.542	0.600	5.904	1.638	3.150	3.780	
0.825	,	1				,	'	'	'	-	,	'	,	1		,	-	-	-	0.761	,	-	,	ī	1		ſ	
1.650	9.000	8.640	3.910	5.310	9.680	22,400	2.510	1.310	3.140	6.080	2.000	4.340	10.050	15.880	2.020	1.000	3.470	2.980	0.690	3.750	3.750	7.570	1.000	9.840	2.730	5.250	6.300	
2.475	13.500	12.960	5.865	7.965	14.520	33.600	3.765	1.965	4.710	9.120	3.000	6.510	15.075	23.820	3.030	1.500	5.205	4.470	1.035	5.625	5.625	11.355	1.500	14.760	4.095	7.875	9.450	
7.178	34.635	33.248	15.054	20.434	37.268	86.198	9.659	5.044	12.089	23.408	7.700	16.701	38.693	59.180	7.773	3.848	13.360	11.467	2.655	15.191	14.438	29.145	3.850	37.884	10.511	20.203	24.243	،
27	37	145	33	84	50	150	17	21	12	28	2	22	43	29	23	96	25	11	8	40	38	87	8	70	14	27	30	
28	178	191	81	111	148	250	57	19	62	55	81	51	169	228	40	10	42	53	11	116	96	162	12	129	32	98	96	
110	685	528	277	336	800	1840	177	91	240	525	117	356	793	1293	139	54	280	234	20	219	241	508	8	785	227	412	504	
165	000	864	391	531	968	2,240	251	131	314	809	200	434	1,005	1,588	202	100	347	298	69	375	375	757	100	984	273	525	630	0.000
DongarParasia	Garhakota	Garhi - Malhera	Runji- Gautampura	Ghuwara	Guna	Harda	Harpalpur	Harrai	Hatta	Hindoria	Ichhawat	Isagarh	ítarsi	Jabalpur	∫oura	Jhabua	Jiran	Jirapur	Kailaras	Kakarhati	Kannod	Kasrawad	Katangi	Katni	Khächarod	Khajuraho	Khaniyadhana	
47	48	49	20	51	52	53	54	55	26	57	28	59	09	61	62	63	64	65	99	67	89	69	70	71	72	73	74	

Minutes of the 38th CSMC/26.09.2018



₁	1100	27.25									00000	707 OJ 800 HIGH 1893	
	135	3.590	1.596	Ŀ	2.660	3.990	10.240	35	70	205	266	Pandhana	102
	1.35	5,684	2.526	,	4.210	6.315	16.209	47	106	268	421	Obedullaganj	101
	1.35	7.736	3.438	,	5.730	8.595	22.061	126	132	315	573	Nowgong	100
r——	1.35	0.283	0.126	t	0.210	0.315	0.934	<u>-</u> -	> 	07 —	17	iveuroir Ciukiii. Kalari	
, -	1.35	1.915	0.852	,	1.420	2.130	5.465	23	4/	¢	747	Nepanagar NepanaChil-ti	000
,	1.35	4.314	1.920	1	3.200	4.800	12.314	10	34	2/6	520	Natkheda	~ S
,	1.35	6.035	2.682	1	4.470	6.705	17.210	59	76	512	44./	Indure	2 2
, . .	1.35	1.998	0.888	1	1.480	2.220	5.698	6	23	116	148	Mungaoli	ر د اخ
J	1,35	5.703	2.538	'	4.230	6.345	16.278	41	2 3	506	4.25	iviaugan)	, , ,
,	1.35	0.930	0.414	1	0.690	1,035	2.655	8	2 [25	65	Man	2 2
,	1.35	3.047	1.356	1	2.260	3.390	8.697	49	24	153	077	Manpur	7/2
,	1,35	4.247	1.890	1	3.150	4.725	14,012	2	56	254	315	Mandsaur	7 5 2 5
	1.35	3.033	1.350	-	2.250	3.375	8.658	17	50	188	225	Nandla	2 5 2
,	1.35	6.020	2.676	'	4.460	0.690	17.170	382	2	62	446	Mandav	\ \ \ \ \ \ \ \ \ \ \ \ \ \ \ \ \ \ \
3	1.35	3.653	1.626		2.710	4.065	10.428	26	51	194	271	Maksi	88
,	1.35	3,587	1.596	·	2,660	3.990	10.237	13	56	197	266	Mahatajpur	\ 3 8
_	1.35	3.317	1.476	-	2.460	3.690	9.467	12	- 64	170	246	Laundi	 ၂ ၂
,	1.35	4.050	1.800	ŀ	3.000	4.500	11.550	32	84	184	300	LidhoraKhas) ()
, .	1.35	1.159	0.516	t !	0.860	1.290	3.309	16	4	99	98	liani	4
•	1.35	1.674	0.744	-	1.240	1.860	4.774	22	14	888	124	Kymore	83
, -	1.35	6.336	2.820	,	4.700	7.050	18.086	5	81	384	470	Kurwai	2
_	1.35	8,304	3.696	-	6,160	9.240	23.704	143	163	310	616	Kutawar	81
,	1.35	8.100	3.600	,	0000	000.6	23.100	99	143	358	009	Kumbhraj	80
	1.35	6.781	3.018	,	5.030	7.545	19.356	23	98	394	503	Kothri	79
	1 35	7.334	3.264	,	5.440	8.160	20.934	53	131	360	544	Kothi	78
,	1 35	3.370	1.500	,	2.500	3.750	9.620	5	69	176	250	Khurai	77
	1.35	8.370	3.720		6.200	9.300	23.870	36	49	535	620	Khategaon	26
	135	4.516	2.010	·	3.350	5.025	12.891	31	84	220	335	Khargapur	5
												- ·	
												, ÷	
												- 12	

Minutes of the 38th CSMC/26,09,2018



_	7	7	T	T	Τ	Ţ	Ţ	\top	<u> </u>		Τ		Τ	Τ	Τ	Τ	T	1		T	T	Τ	Τ	Τ	T	T
1.35	1.35	1.35	135	1 35	1.35	1.35	1.35	1.35	1.35	135	1 90	1.35	1.35	1.35	1.35	1.35	1.35	1.35	1.35	1.35	1.35	1.35	1.35	1.35	1.35	1,35
6.741	5.191	2.723	2.579	3.564	17.472	2.700	10.785	8.102	2.481	3.038	65.428	9.450	4,044	7.549	6.228	1.215	3.389	5.400	5.136	8.100	13.481	9.477	4.442	9.289	4.179	4.166
3.000	2,310	1.212	1.146	1.584	7.776	1.200	4.800	3.606	1.104	1.350	20.652	4.200	1.800	3.360	2.772	0.540	1.506	2.400	2.286	3.600	0.000	4.218	1.974	4.134	1.860	1.854
	-	'				,	,	,	ı		1.515	,	-	'	,		,	1	-		'	,	,	,	,	-
2:000	3.850	2.020	1.910	2.640	12.960	2.000	8.000	6.010	1.840	2.250	34.420	7.000	3.000	5.600	4.620	0.900	2.510	4.000	3.810	000.9	10.000	7.030	3.290	068.9	3.100	3.090
7.500	5.775	3.030	2.865	3.960	19.440	3.000	12.000	9.015	2.760	3.375	51.630	10.500	4.500	8.400	6.930	1.350	3.765	6.000	5.715	9.000	15.000	10.545	4.935	10.335	4.650	4.635
19.241	14.816	7.773	7.354	10.164	49.872	7.700	30.785	23.127	7.081	8.663	152.992	26.950	11.544	21.549	17.778	3.465	9,664	15.400	14.661	23.100	38.481	27.052	12.667	26.514	11.929	11.891
42	110	32	9	59	353	13	78	91	35	5	166	153	23	93	2	26	12	21	24	114	325	117	18	141	62	0
63	79	55	37	54	512	50	144	49	26	40	353	197	37	99	99	1	51	46	53	108	221	103	75	185	47	94
395	196	115	148	181	431	137	574	461	123	180	2923	350	240	368	361	63	188	333	304	378	454	483	236	363	201	215
200	385	202	191	264	1,296	200	800	601	184	225	3,442	700	300	560	462	06	251	400	381	009	1,000	703	329	689	310	309
Panna	Patera	Pedawad	Pichhore	Piploda	Pithampur	Prithvipur	Raghogath - Vijaypur	Rajpur	Rampur Baghelan	Rampura	Ratlam	Rehli	Rehti	Rewa	Sabalgarh	Sarclarpur	Satai	Satwas	Semaria	Seondha	Shadora	Shahdol	Shahgath	Shahpur	Shajapur	Shamgarh
103	104	105	106	107	108	109	110	111	112	113	114	115	116	117	118	119	120	121	122	123	124	125	126	127	128	129

Minutes of the 38th CSMC/26,09,2018



_										_							
35	135	135	134	135	1.35	135	1.35	134	1.35	1.35	135	135	1.35	1.35	1.35	1.35	
6.831	4.341	6.255	3 953	11.621	1.380	6.404	4,328	7.129	5,891	5.751	3 200	3,680	4.860	8,035	1.321	23,228	1,008.891
3.036	1.932	2.784	1.770	5.172	0.612	2.850	1.926	3.192	2.622	2.556	1.428	1.638	2.160	3.576	0.588	10.338	442.650
1				,	ſ		,	,			,	,		,		,	3.489
5.060	3.220	4,640	2.950	8.620	1.020	4.750	3.210	5.320	4.370	4.260	2.380	2.730	3.600	5.960	0.980	17.230	737.750 3.489
7.590	4.830	6.960	4.425	12.930	1.530	7.125	4.815	7.980	6.555	6.390	3.570	4.095	5.400	8.940	1.470	25.845	1,106.625
19.481	12.391	17.855	11.328	33.171	3.930	18.279	12.353	20.429	16.816	16.401	9.159	10.505	13.860	22.935	3.771	66.303	2,858.771
9	56	109	8	131	5	99	45	11	32	0	37	42	0	72	21	253	7,186
74	101	81	31	125	16	65	40	8	82	176	7.1	49	55	121	13	274	12,374
372	165	274	256	909	81	327	236	513	323	250	130	182	305	403	64	1196	54,215
506	322	464	295	862	102	475	321	532	437	426	238	273	360	596	98	1,723	73,775
Sheopur	Shujalpur	Sidhi	Singoli	Stronj	Sonkatch	Soyatkalan	Sultanput	Susnet	Suthaliya	Suwasara	Тагапа	Tconthar	TonkKhurd	Ujjain	Unhel	Vidisha	Total:
130	131	132	133	134	135	136	137	138	139	140	141	142	143	144	145	146	



Annexure VII: Salient details of 2 BLC (New Construction) projects submitted by the State Govt. of Manipur

(Rs. in lakh)

No.	S. Name of the No. City/Town		Nos. of Beneficiaries	Benefi	ciaries		Total Project Cost	Central Assistance	State Share	Beneficiaries 1st instalment Share of Central	1st instalment of Central
		Gen.	SC	ST	SC ST OBC Total	Total					(40%)
_	Lilong Thoubal MC	462	0	m	1738	2203	5551.56	3304.50	0.00	2247.06	1321.80
2	Sekmai NP	101	283	0	p	385	970.20	577.50	00.0	392.70	231.00
	Total	563	283	3	1739	1739 2588	6521.76	3882.00	0.00	2639.76	



62/126

Annexure VIII: Salient Details of BLC (N) Projects submitted by State of Odisha

Rs. in lakh

S S.	District	Total Project Cost	No. of EWS Houses	General	sc	ST	OBC	Minority	GoI	State Share	ULB	Beneficiary Share	1st Instalment of Central Assistance
	Angul	2946.24	1023	161	277	42	543	23	1534.5	511.50	0.0	900.24	613.80
2	Balasore	1131.00	377	37	72	121	29	237	565.50			377.00	226.20
3	Balasore	594.00	198	57	43	27	71	0	297.00				118.80
4	Baragarh	234.00	78	8	22	11	37	0	117.00	39.00	0.0	78.00	46.80
5	Bhadrak	2517.00	839	222	203	0	414	29	1258.5	419.5	0.0	85	503.40
9	Bhadrák	1923.00	641	504	25	0	. 112	300	961.5	320.50	0.0	641.00	384.60
7	Cuttack	951.00	317	51	142	4	120	11	475.5	158.50	0.0		190.20
8	Cuttack	1041.00	347	144	64	45	94	32	520.50		0.0		208.20
6	Deogath	350.52	127	16	30	26	55	2	190.5	63.50	~	96.52	76.20
10	Dhenkanal	2913.00	971	273	295	149	254	0	1456.50	485.50		5	582.60
11	Dhenkanal	2064.00	889	428	135	110		0 15	1032.00	344.00			412.80
12	Dhenkanal	780.00	260	153	61	0	46	0 9	390	130.00			156.00
13	Ganjam	450.00	150	1	149	0		0 0	225.00	75.00	0.00	150.00	90.00
nute	Minutes of the 38th CSMC/26,09,2018	726.09.2018		•									

153.00	51.00	42.60	19.80	115.80	193.20	36.00	137.40	150.00	59.40	276.00	112.20	09.60	55.20	78.00	31.80	53.40	74.40	199.80	
216.75	85.00	71.00	33.00	193,00	322.00	00'09	229.00	250.00	99.00	460.00	16830	116.00	109.48	130.00	55.12	89.00	124.00	333.00	
0.00	0.00	0.00	0.00	0.00	0.00	0.00	0.00	0.00	0.00	0.00	0.00	0.00	0.00	0.00	0.00	0:00	000	00'0	
127.50	42.50	35.50	16.50	96.50	161.00	30,00	114.50	125.00	49.50	230.00	93.50	58.00	46.00	65.00	26.50	44.50	62.00	166.50	
382.5	127.50	106.50	49.50	289.50	483.00	90.00	343.50	375.00	148.50	690.00	280.50	174.00	138.00	195.00	79.50	133.50	186.00	499.50	
10	33	0	0	0	0	-	24	9		0	0	0	46	16	33	0	0	9	
113	32	42	14	99	249	1-	59	62	49	114	10	19	22	39	9	ļ - 1	15	8	
Ŧ	0	33	0	-	0	0	0	104	16	33	71	18	0	40	30	₩	0	40	4
89	32	23	18	54	57	44	99	40	15	190	29	56	8	25	8	21	40	43	
73	18	3	1	72	16	6	47	21	18	123	39	23	62	10	9	99	69	242	
255	85	71	33	193	322	09	229	250	66	460	187	116	65	130	53	89	124	333	
726.75	255.00	213.00	99.00	579.00	966.00	180.00	687.00	750.00	297.00	1380.00	542.30	348.00	293.48	390.00	161.12	267.00	372.00	999.00	6.09.2018
Ganjarn	Ganjam	Ganjam	Ganjam	Ganjam	Ganjam	Ganjam	lagatsinghpur	[harsuguda]harsuguda	Kandhamal	Kandhamal	Kandhamal	Kendrapada	Keonjhar	Keonjhar	Khurda	Khurda	Koraput	Minutes of the 38th CSMC/26.09.2018
14	15 (16	17 (18	19	20	21	22	23	24	25	26	27	28]	29	30	31	32	Minutes o

								9				<i>:</i>	
8052.60	13129,25	00.0	6710.50	20131.50	932	3954	1865	3536	3738	13421	39971.25	TOTAL	
90.00	75.00	0.00	75.00	225.00	. 23	0	78		28	150	375.00	Sundargarh	49
750.00	1250.00	0.00	625.00	1875.00	29	266	386	503	95	1250	3750.00	Sambaipur	48
77.40	129.00	00.0	64.50	193.50	0	4	13	28	14	129	387.00	Sambalpur	47
98.40	164.00	0.00	82.00	246.00	0	38	00	19	17	164	492.00	Sambalpur	46
34.20	57.00	0.00	28.50	85.50	0	33	0	23		57	171.00	Puri	45
80.40	134.00	0.00	67.00	201.00	0	81	0	49	4	134	402.00	Puri	44
186.00	310.00	0.00	155.00	465.00	7	170	.CJ	4	91	310	930.00	Nayagarh	43
113.40	189.00	0.00	94.50	283.50	0	148	0	19	22	189	567.00	Nayagarh	42
54.00	90.00	0.00	45.00	135.00	0	26	0	30	34	90	270.00	Nayagarh	41
82.80	138.00	00.0	69.00	207.00		47	11	37	43	138	414.00	Nayagath	40
46.80	78.00	00:0	39.00	117.00	0	12	10	14	42	78	234.00	Nabarangapur	39
94.80	158.00	0.00	79.00	237.00	ιΩ.	24	62	12	09	158	474.00	Mayurbhanj	38
206.40	344.00	0.00	172.00	516.00	37	151	36	32	125	344	1032.00	Mayurbhanj	37
346,20	577.00	0.00	288.50	865.50	25	127	256	109	85	577	1731.00	Mayurbhan	36
196.20	300.84	0.00	163.50	490.50	0	14	133	122	58	327	954.84	Koraput	35
42.60	71.00	0.00	35.50	106.50	0	14	7	16	34	71	213.00	Koraput	34
34.80	58.00	0.00	29.00	87.00	0	10	4	32	12	58	174.00	Kotaput	33



Minutes of the 38th CSMC/26.09,2018

Annexure IX A: Salient details of the 45 BLC (N) projects submitted by the Tamil Nadu

					:					Ks. in lakh
5	N. J. C. L.	9 (Beneficia	ficiaty Details	[S			Project Cost	Sost	
Z Sr.	City/Town	No ot Beneficiaries	General (including OBC)	sc	ST	Total Project cost	Central Assistance	GoTN Share	Beneficiary Share	1st Instalment of Central Assistance
₩	Chennai	300	164	132	4	900.00	450.00	180.00	270.00	180.00
7	Chennai	150	38	112		450.00	225.00	90.00	135.00	90'06
3	Chennai	450	186	264		1350.00	675.00	270.00	405.00	270.00
4	Chennai	618	395	223		1854.00	927.00	370.80	556.20	370.80
м	Chennai	520	74	446	:	1560.00	780.00	312.00	468.00	312.00
9	Chennai	1000	128	872		3000,00	1500.00	600.00	900.00	00'009
~	Thiruverkadu	100	72	28		300.00	150.00	60.00	90.00	00'09
∞ .	Chennai	500	232	268		1500.00	750.00	300.00	450.00	300'00
6	Chennai	500	232	268		1500.00	750.00	300.00	450.00	300,00
10	Chennai	75	43	31	T	225.00	112.50	45.00	67.50	45.00

Minutes of the 38th CSMC/26.09.2018

177.00	120.00	421,20	60,00	00'09	450.00	60.00	100,20	30.00	39.00	30.00	30.00	16.20	16.80	12.00
			8	00		00		00	50	00	45.00	24.30	29.40	00
265.50	180.00	631.80	90.00	90.00	675.00	90.00	150.30	45.00	58.50	45.00				21.00
177.00	120.00	421.20	00.09	60.00	450.00	00'09	100.20	30.00	39.00	30.00	30.00	16.20	16.80	12.00
442.50	300.00	1053.00	150.00	150.00	1125.00	150.00	250.50	75.00	97.50	75.00	75.00	40.50	42.00	30.00
885.00	600.00	2106.00	300.00	300.00	2250.00	300.00	501.00	150.00	195.00	150.00	150.00	81.00	88.20	63.00
	3	19			7									
59	88	110	39	6	151	59	93	18	11	15	15	18	11	3
235	109	573	61	91	592	41	74	32	54	35	35	6	17	11
295	200	702	100	100	750	100	167	50	65	50	50	27	28	20
Tambaram	Maraimalainagar	Counbatore	Mettupalayam	Komarajingam TP	Salem	Rasipuram	Gudiyatham	Pullambadi TP	Balakrishnampatti TP	Mettupalayam TP	Uppillaparam TP	Arumbavur TP	Karumathampatti TP	Perur TP
	12	13 (14	15	16	17	18	19]	20	21	22	23	24	25

4 21 4 3

Minutes of the 38th CSMC/26.09.2018



				,					,	,	,	,			· · · · · —
19.80	30.60	18.00	116.40	85.20	30.00	4.80	10.20	36.60	43.20	7.20	3.60	409.20	15.00	7.20	28,20
34.65	53.55	31.50	203.70	149.10	52.50	8.40	17.85	64.05	75.60	12.60	6.30	1977.80	26.25	12.60	49.35
19.80	30.60	18.00	116.40	85.20	30.00	4.80	10.20	36.60	43.20	7.20	3.60	409.20	15.00	7.20	28.20
49.50	76.50	45.00	291.00	213.00	75.00	12.00	25.50	91.50	108.00	18.00	9.00	1023.00	37.50	18.00	70.50
103.95	160.65	94.50	611.10	447.30	157.50	25.20	53.55	192.15	226.80	37.80	18.90	3410.00	78.75	37.80	148.05
'n	. 1			29								629			
6	8	9	100	11	11	4	3	0	16	2	4	23	10	3	30
19	42	24	94	102	39	4	14	61	56	10	2	0	15	6	17
33	51	30	194	142	50	8	17	61	72	12	9	682	25	12	47
Pennadam TP	Parangipettai TP	Vadamadurai TP	Balasamuthiram TP	Patavai TP	Vadiparti TP	Palamedu TP	Peraiyur TP	Elumalai TP	Sholavandan TP	Alanganallur TP	A.Vallalapatti TP	Devarshola TP	Minjur TP	Kannamangalam TP	Marakkanam TP
56	27	28	29	30	3.1	32	33	34	35	36	37	38	39	40	4

Minutes of the 38th CSMC/26.09.2018

	т—		. —	_	٦
16.80	00'9	48.60	3.00	5,089.80	
29.40	10.50	85.05	5,25	9,138.50	
16.80	00'9	48.60	3.00	5,089.80	
42.00	15.00	121.50	7.50	12,724.50	
88.20	31.50	255.15	15.75	26,952.80 12,724.50 5,089.80	
_				729	A)
19	Ŋ	29	3	3,639	
6	5	52	2	4,115	
28	10	81	ĸ	8,483	
42 Vikkiravandi TP	43 Mallanginar TP	44 Kariapatti TP	45 Sundarapandiam TP	Total BLC	
42	43	44	45		

Annexure IX B: Salient details of the 31 AHP projects submitted by the Tamil Nadu

ļ										Rs. in lakhs
Ż	Name of the	Jo o N	Bene	Beneficiary Details	ils			Project Cost	Sost	
Ö	City/Town	Beneficiaries	General (including OBC)	sc	ST	Total Project cost	GoI Grant Share	GoTN Share	Beneficiary Share	1st Instalment of Central Assistance
Chennai	nai	195				2653.00	292.50	1170.00	1190.50	117.00
Chennai	nai	500				6500.00	750.00	3000.00	2750.00	300.00
Chennai	nai	368				4839.20	552.00	2208.00	2079.20	220.80
Alanc	Alandurai TP	516	129	387		4346.92	774.00	3096.00	476.92	309.60
Then	Thenkarai TP	96		96		823.07	144.00	576.00	103.07	57.60
Coim	Coumbatore	128	39	77	12	1087.68	192.00	768.00	127.68	76.80
Coim	Coimbatore	288	230	55	3	2570.40	432.00	1728.00	410,40	172.80
Coim	Coimbatore	1504	512	665		13139.70	2256.00	9024.00	1859.70	902.40
Coirn	Coimbatore	144	64	09	20	1294.12	216.00	864.00	214.12	86.40
Coin	Coimbatore	288	228	09		2587.33	432.00	1728.00	427.33	172.80
Coim	Coimbatore	528	408	120	·	4744.43	792.00	3168.00	784.43	316.80
				_						

Minutes of the 38th CSMC/26.09.2018

7							,			70,04,000 100
Γ	38.40	126.55	384.00	96.00	606.55	15	30	19	64	Vellore ″
	76.80	147.77	768.00	192.00	1107.77	'n	30	93	128	Tiruchengode
	290,40	527.79	2904.00	726.00	4157.79	10	06	384	484	Salem
	302,40	531,43	3024.00	756.00	4311.43				504	Salem
	504.00	228.77	5040.00	1260.00	7198.77		556	284	840	Erode
	295.20	499.00	2952.00	738.00	4189.00	12	218	262	492	Bhavaní
	230.40	421.89	2304.00	576.00	3301.89				384	Tiruppur
1	499.20	1131.52	4992.00	1248.00	7371.52				832	Erode
Γ	273.60	484.00	2736.00	684.00	3904.00	12	186	258	456	Elathur TP
Г	316.80	447.00	3168.00	792.00	4407.00		112	416	528	Nambiyur IP
	93.60	179.29	936.00	234.00	1349.29		48	108	156	Madathukulam TP
1	259.20	433.07	2592.00	648.00	3673.07	20	222	190	432	Palladam
	268.80	474.08	2688.00	672.00	3834.08		224	224	448	Counbatore
1	316.80	465.57	3168.00	792.00	4425.57		160	368	528	Coimbatore
	67.20	192.98	672.00	168.00	1032.98		112	0	112	Coimbatore

153.60	158.40	76.80	144.00	288.00	7,386.60
218.27	468.74	220.00	386.40	802.57	19,480.04
1536.00	1584.00	768.00	1440.00	2880.00	73,866.00
384.00	396.00	192.00	360.00	720.00	18,466.50
2138.27	2448.74	1180.00	2186.40	4402.57	111,812.54 18,466.50 73,866.00 19,480.04
			10		126
110	52	25	45	107	4,174
139	212	103	185	373	52,28
256	264	128	240	480	12,311
27 Trichy	28 Ramanathapuram	29 Sivagangai	30 Ambasamuthiram	31 Tirunelveli	Total A.H.P
27	28	29	30	31	

Annexure X: Salient details of 19 BLC (N) projects submitted by the State of Tripura

										(Rs. in lakh)	
	S. 190. Name of the City/10wn		Nos. of B	3enefi	eneficiaries		Total	Central	State	Beneficiaries	1st instalment of
		Gen.	sc	ST	OBC	Total	Cost	Assistance	Share	Share	Central Assistance (40%)
	Agartaia Municipal Corporation	1590	1356	57	1221	4224	11463.85	6336.00	703.97	4423.88	2534.40
2	Amarpur NP	36	31	0	30	6	263.26	145.50	16.17	101.59	58.20
3	Ambassa MC	62	56	17	99	201	545.51	301.50	33.50	210.51	120.60
4	Bishalgarh MC	233	122	0	81	436	1183.30	654.00	72.66	456.63	261.60
5	Dharmanagar MC	379	104	0	211	694	1883.50	1041.00	115.66	726.84	416.40
9	Jirania NP	35	15	2	6	61	165.55	91.50	10.17	63.89	36.60
_	Kailaschar MC	328	215	10	201	754	2046.34	1131.00	125.66		452.40
∞	Kamalpur NP	74	155	0	287	516	1400.41	774.00	86.00	540.42	309.60
اھ	Khowai MC	72	8	2	192	274	743.63	411.00	45.66		164.40
9	Kumarghat MC	33	116	12	153	314	852.19	471.00	52.33	328.86	188.40
=	Melagarh MC	147	116	0	65	328	890.19	492.00	54.66	343.52	196.80
12	Mohanpur MC	277	157	0	150	584	1584.96	876.00	97.33	611.63	350.40
13	Panisagar NP	29	32	0	26	87	236.12	130.50	14.50	91.12	52.20
4	Ranirbazar MC	80	45	0	66	224	607.93	336.00	37.33	234.60	134.40
15	Sabroom NP	93	40	4	39	176	477.66	264.00	29.33	184.33	105.60
116	Santirbazar MC	147	78	19	51	295	800.62	442.50	49.16	308.96	177.00
17	Sonamuura NP	145	35	0	31	211	572.65	316.50	35.17	220.98	126.60
<u>~</u>	Teliamura MC	47	44	0	31	122	331.11	183.00	20.33	127.77	73.20
19	Udaipur MC	101	40	0	39	180	488.52	270.00	30.00	188.52	108.00
	Total	3908	2765	123	2982	9,778	26,537.30	14,667.00	1,629.60	10,240.69	5,866.80
								\ 			

Minutes of the 38th CSMC/26.09.2018



Annexure XI A: Salient Details of 57 AHP Projects submitted by Uttar Pradesh

Ī	-				İ				Rs. in lakhs	khs
S S	Authority Name		ngift distriction something of the control of the c			Strict	TOTAL COLUMN			Listing all ments (40%) or Commit Assistantes
	Aligarh Development Authority	Aligarh	Public Land	1344	2016.00	1344.00	2688.00	2485.96	8533.96	806.40
	Azamgarh Development Authority	Azamgarh	Public Land	432	648.00	432.00	864.00	40.61	1984.61	259.20
	Banda Development Authority	Banda	Public Land	240	360.00	240.00	480.00	314.40	1394.40	144.00
	Banda Development Authority	Banda	Public Land	512	768.00	512.00	1024.00	688.96	2992.96	307.20
	UP Housing and Development Authority	Behraich	Public Land	192	288.00	192.00	384.00	899.09	1763.09	115.20
	UP Housing and Development Authority	Etawah	Public Land	192	288.00	192.00	384.00	819.84	1683.84	115.20
	Ayodhya - Faizabad Development Authority	Faizabad	Public Land	640	00'096	640.00	1280.00	801.44	3681,44	384.00
	Firozabad Shikohabad Development Authority	Firozabad	Public Land	800	1200.00	800.00	1600.00	992.09	4592.09	480.00
	Ghaziabad Development Authority	Ghaziabad	Public Land	528	792.00	528.00	1056.00	1548.31	3924.31	316.80
	Ghaziabad Development Authority	Ghaziabad	Public Land	1440	2160.00	1440.00	2880.00	2437.53	8917.53	864.00
	Ghaziabad Development Authority	Ghaziabad	Public Land	2160	3240.00	2160.00	4320.00	22247.89	31967.89	1296.00
	Ghaziabad Development Authority	Ghazíabad	Public Land	099	990.00	00.099	1320.00	7084.92	10054.92	396.00





								·						
518,40	1843.20	1036.80	2707.20	172.80	2673.60	403.20	451.20	288.00	806.40	240.00	240.00	160.80	384.00	859.20
4860.00	22151.90	11337.40	34982.42	1564.42	27376.38	4671.37	5001.55	3229.92	8951.20	2217.00	2208.00	1385.78	3132.85	10238.80
972.00	8327.90	3561.40	14678.42	268.42	7324.38	1647.37	1617.55	1069.92	2903,20	461.00	452.00	179,78	252.85	3794.80
1728.00	6144.00	3456.00	9024.00	576.00	8912.00	1344.00	1504.00	960.00	2688.00	756.00	756.00	536.00	1280.00	2864.00
864.00	3072.00	1728.00	4512.00	288.00	4456.00	672.00	752.00	480.00	1344.00	400.00	400.00	268.00	640.00	1432.00
1296.00	4608.00	2592.00	6768.00	432.00	6684.00	1008.00	1128.00	720.00	2016.00	600.00	600.00	402.00	960.00	2148.00
864	3072	1728	4512	288	4456	672	752	480	1344	400	400	268	640	1432
Public Land	Public Land	Public Land	Public Land	Public Land	Public Land	Public Land	Public Land	Public Land	Public Land	Pvt. Land (Developer identified)	Pvt. Land (Developer identified)	Public Land	Public Land	Public Land
Kanpur	Kanpur	Kanpur	Lucknow	Lucknow	Lucknow	Lucknow	Lucknow	Lucknow	Lucknow	Mathura	Mathura	Mathura	Mathura	Meerut
Kanpur Development Authority	Kanpur Development Authority	Kanpur Development Authority	Lucknow Development Authority	Lucknow Development Authority	Lucknow Development Authority	UP Housing and Development Authority	Mathura - Vrindavan Dev. Auth.)	(Mathura - Vrindavan Dev. Auth.	Mathura Development Authority	Mathura Development Authority	Meerut Development Authority			
28	29	30	31	32	33	34	3.5	36	37	38	39	04	4	42

7

Minutes of the 38th CSMC/26.09.2018

	, _		1		1 0	10	1 6	10	т о Т	10	7 0	10	10	10	9
532.80	288.00	86.40	230.40	931,20	720.00	316.80	134,40	153.60	268.80	153.60	312.00	144.00	144,00	194.40	35,523.60
4848.48	3726.86	1070.06	2785.52	10988.50	10020.00	4408.80	1061.69	1553.92	2498.54	1572.81	3401.09	1236.00	1644.00	2821.00	454,595,35
852.48	1566.86	422.06	1057.52	4004.50	4620.00	2032.80	53.69	401.92	482.54	420.81	1061,09	156.00	564.00	1363.00	188,256,35
1776.00	960.00	288.00	768.00	3104.00	2400.00	1056.00	448.00	512.00	896.00	512.00	1040.00	480.00	480.00	648.00	118,324
888.00	480.00	144.00	384.00	1552.00	1200.00	528.00	224.00	256.00	448.00	256.00	520.00	240.00	240.00	324.00	59,206
1332.00	720.00	216.00	576.00	2328.00	1800.00	792.00	336.00	384.00	672.00	384.00	780.00	360.00	360.00	486.00	88,809
888	480	144	384	1552	1200	528	224	256	448	256	520	240	240	324	59,206
Public Land	Public Land	Public Land	Public Land	Public Land	Public Land	Public Land	Public Land	Public Land	Public Land	Public Land	Public Land	Public Land	Public Land	Public Land	Total
Meerut	Meerut	Moradabad	Moradabad	Moradabad	Moradabad	Moradabad	Muzaffar Nagar	Muzaffar Nagar	Muzaffar Nagar	Muzaffar Nagar	Rai Bareilly	Unnao	Unnao	Varanasi	·
Meerut Development Authority	UP Housing and Development Authority	Moradabad Development Authority	Moradabad Development Authority	Moradabad Development Authority	UP Housing and Development Authority	UP Housing and Development Authority	Muzaffar Nagar Development Authority	Muzaffar Nagar Development Authority	Muzaffar Nagar Development Authority	Muzaffar Nagar Development Authority	Rai Bareilly Development Authority	Unnao - Shuklaganj Development Authority	UP Housing and Development Authority	Varanasi Development Authority	
43	44	45	46	47	48	49	50	51	52	53	54	55	56	57	



Annexure XI B: Salient Details of 366 BLC (New) Projects submitted by Uttar Pradesh

Rs. in lakhs

	installment of central absistance	21	2815.8	112.2	366.6	1122	77.4	199.2	156	214.2	53.4	683.4	294.6	73.2	226.2	10.8	42	06	84	243.6	692.4
	Benefician Shares	30.1	4035.98	160.82	525.46	160.82	110.94	285.52	223.6	307.02	76.54	1480.7	638.3	158.6	490.1	42.9	16	195	182	527.8	988.95
Project Cost	Sinte	35	4693	187	611	187	129	332	260	357	89	1139	491	122	377	33	70	150	140	406	1154
	T-Centrality Assucance	52.5	7039.5	280.5	916.5	280.5	193.5	498	390	535.5	133.5	1708.5	736.5	183	565.5	49.5	105	225	210	609	1731
17 18 18 18 18 18 18 18 18 18 18 18 18 18	Totals Cost	117.6	15768.48	628.32	2052.96	628.32	433.44	1115.52	873.6	1199,52	299.04	4328.2	1865.8	463.6	1432.6	125.4	266	570	532	1542.8	3873.95
		35	4693	187	611	187	129	332	260	357	89	1139	491	122	377	33	70	150	140	406	1154
Details	7. 4. 50	0	1917	0	69	0	4	45	8	₩.	0	78	42		0	0	0	.0	0	7	0
seneficiary De	, , , , , , , , , , , , , , , , , , ,	21	1557	96	211	102	80	83	58	236	50	399	75	22	115	9	6	40	12	154	237
Bei	General (including OBC)	14	1219	91	331	85	45	204	194	120	39	662	374	66	262	27	61	110	128	250	917
	nonder BLC	35	4693	187	611	187	129	332	260	357	89	1139	491	122	377	33	70	150	140	406	1154
	District	Agusi	Agra	Agra	Agra	Agua	Agra	Agra	Agra	Agra	Agra	Aligarh	Ambedkar Nagar								
	S.No		2	6	4	10	0	7	တ	6	10	11	12	13	74	15	16	17	18	19	20

Münutes of the 38^{th} CSMC/26.09,2018

_2

73.4	4000	7.77	4.77	7.020	43.5	2.00	131 4	123	247.2	7830	187.8	20.4	409	3,6	104.4	1878	297.6	1404	32.4	158.4	176.4	175.8	437.4	42	135.6	45.6	39.6
334.22	21 71	17.100	1190.06	200.00	7 17	634.4	784.7	266.5	535.6	5603	406.9	63.7	135.2	51.42	149 11	263.05	425.06	200.53	46.28	226.24	252.84	251.98	626.94	60.2	194.36	65.36	56.76
390	3.7	207	1277	348	27.0	488	219	205	412	431	313	49	104	9	174	308	496	234	54	264	294	293	729	70	226	76	99
585	55.5	306	2065.5	522	108	732	328.5	307.5	618	646.5	469.5	73.5	156	06	261	462	744	351	81	396	441	439.5	1093.5	105	339	114	66
1309.22	124.21	684.82	4622.56	1168.23	241.7	1854.4	832.2	779	1565.6	1637.8	1189.4	186.2	395.2	201.42	584.11	1033.95	1665.06	785.53	181.28	886.24	987.84	984.48	2449.44	235.2	759.36	255.36	221.76
390	37	204	1377	348	72	488	219	205	412	431	313	49	104	09	174	308	496	234	54	264	294	293	729	70	226	76	99
0	0	0	0	0	19	0	18	0	0	84	0	0	0	0	0	0	36	1	0	0	6	0	0	0	11	34	0
89	6	11	221	95	_	43	29	21	170	177	23	5	12	32	50	111	28	55	S	76	141	183	487	11	54	22	17
301	28	193	1156	253	46	445	172	184	242	170	290	44	35	28	124	197	432	178	49	188	144	110	242	59	161	20	49
390	37	204	1377	348	72	488	219	205	412	431	313	49	104	09	174	308	496	234	54	264	294	293	729	70	226	76	99
Amisedkar Nagar	Ambedkar Nagar	Amtedkar Nagar	Ambedkar Nagar	Amethi	Amethi	Amroha	Amroha	Amroha	Amgoha	Amroha	Amroha	Amroha	Amroha	Auraiya	Azamgarh	Azamgarh	Azanıgath	Azamgarh	Azamgarh	Azamgarh	Azangarh						
21	22	23	24	25	26	27	28	29	30	31	32	33	34	35	3%	37	38	39	40	14.	7 5	54	44	45	946	47	\$

Minutes of the 38th CSMC/26.09.2018



129.6	195.6	855	86.4	9.9	63.6	243	199.8	242.4	64.2	214.8	178.2	55.2	138	154.2	196.2	289.8	38.4	96.6	146.4	415.2	64.8	173.4	195.6	116.4	57.6	327.6	217.2
185.76	280.36	1225.5	123.84	9.46	91.16	526.5	432.9	525.2	139.1	465.4	386.1	119.6	299	334.1	425.1	627.9	83.73	210.63	319.22	905.32	141.29	378.09	426.5	253.8	124.8	709.8	470.6
216	326	1425	144	11	106	405	333	404	107	358	297	92	230	257	327	483	64	161	244	692	108	289	326	194	96	546	362
324	489	2137.5	216	16.5	159	607.5	499.5	909	160.5	537	445.5	138	345	385.5	490.5	724.5	96	241.5	366	1038	162	433.5	489	291	144	819	543
725.76	1095.36	4788	483.84	36.96	356.16	1539	1265.4	1535.2	406.6	1360.4	1128.6	349.6	874	976.6	1242.6	1835.4	243.73	613.13	929.22	2635.32	411.29	1100.59	1241.5	738.8	364.8	2074.8	1375.6
216	326	1425	144	11	106	405	333	404	107	358	297	92	230	257	327	483	64	161	244	692	108	289	326	194	96	546	362
0	0	0	4	0	9	0	0	Ţ	0	0	0.	1	0	0	40	47	0	0	. 0	0	0	0	0.	0	0	7	136
33	184	658	56	0	23	28	105	79	24	16	36	8	72	90	134	125	4	29	23	2	27	4	22	23	21	14	83
183	142	792	84	11	77	377	228	324	83	342	261	83	158	167	153	311	09	132	221	289	81	285	304	171	75	525	143
216	326	1425	144	11	106	405	333	404	107 .	358	297	92	230	257	327	483	64	161	244	692	108	289	326	194	96	546	362
Azarigarh	Azaringath	Azamgarh	Azaingath	Azamgarh	Azaragarh	Badaun	Badgun	Backtun	Badğun	Badaun	Badaun	Badaun	Badaun	Badaun	Badaun	Badatin	Bagupat	Baghpat	Bagiipat	Bagirpat	Baghpat	Baghpat	Baghpat	Baghpat	Ballia	Ballin.	Ballia
49	50	51	52	53	54	55	56	57	58	59	0%	61	62	63	64	65	99	67	89	69	70	71	72	73	74	75	76

Minutes of the 38th CSMC/26,09,2018

233.4	462.6	254.4	190.8	46.2	40.2	132	192.6	914.4	42	172.2	217.2	217.8	136.8	968.4	1312.8	445.8	146.4	330	342	106.2	235.8	103.2	1659.6	90.6	319.2	96.6	108.6
505.7	1002.3	551.2	413.4	100.1	87.1	286	275.09	1306.04	59.99	245.95	310.23	311.08	195.39	2098.2	2844.4	965.9	317.2	715	741	230.1	510.9	223.6	3595.8	196.3	691.6	209.3	235.3
389	771	424	318	77	29	220	321	1524	70	287	362	363	228	1614	2188	743	244	550	570	177	393	172	2766	151	532	161	181
583.5	1156.5	636	477	115.5	100.5	330	481.5	2286	105	430.5	543	544.5	342	2421	3282	1114.5	366	825	855	265.5	589.5	258	4149	226.5	798	241.5	271.5
1478.2	2929.8	1611.2	1208.4	292.6	254.6	836	1077.59	5116.04	234.99	963.45	1215.23	1218.58	765.39	6133.2	8314.4	2823.4	927.2	2090	2166	672.6	1493.4	653.6	10510.8	573.8	2021.6	611.8	687.8
389	771	424	318	77	29	220	321	1524	70	287	362	363	228	1614	2188	743	244	550	570	177	393	172	2766	151	532	161	181
28	128	29	18	12	5	11	6	12	0	0	1	0	0	0	8	3	1	11	0	0	0	0	436	20	40	0	61
84	164	0	64	24	6	76	108	437	19	70	117	215	103	562	829	96	104	113	6	7	34	10	498	25	127	9	35
277	479	395	236	41	53	112	204	1075	51	217	244	148	125	1052	1351	644	139	426	561	170	359	162	1832	106	365	155	85
389	771	424	318	77	67	220	321	1524	70	287	362	363	228	1614	2188	743	244	550	570	177	393	172	2766	151	532	161	181
Ballin	Ballin	Ballin	Balrampur	Balrampur	Balrampur	Baltampur	Baraabanki	Baraabanki	Baraabanki	Baraabanki	Bataabanki	Baraabanki	Baraabanki	Ваѕп	Ваѕп	Basu	Ваяц	Basti,	Behgaich	Behraich	Behraich	Behraich	Bhadohi	Bhadohi	Bhadohi	Bhadohi	Bhadolai
77	78	7.9	80	81	82	83	84	85	98	87	88	89	90	91	92	93	46	95	96	97	88	66	100	101	102	103	104

- 27	701	4.0.7	8.767	2/4.8	204	541.2	505.2	589.8	143.4	259.8	369.6	495	170.4	247.2	7 7 7 7 7 7 7 7 7 7 7 7 7 7 7 7 7 7 7 7	339.0	840.0	71.4	64.2	13.8	211.2	62.4	107.4	426.6	405 A	1566	100.0	4.C+1-	114
1,7,4	3 009	1660 35	500 10	272.17	1100.04	1180.00	1101.56	1286.03	312.68	566.48	805.89	1079.32	371.55	539.01	740.48	77, 41, 12	100 34	102.34	72.02	19.78	457.6	135.2	232.7	924.3	878.8	330 3	310.7	907.2	247
270	450	1263	458	000	2 00	202	842	200	739	433	616	825	284	412	5,66	1441	1111	107	10/	23	352	104	179	711	929	261	230	62.1	190
405	688.5	1894 5	687	10099	1353	1363	1203	14/47	230.3	049.5	924	1237.5	426	618	849	21165	178 5	140 5	0.001	34.5	528	156	268.5	1066.5	1014	391.5	358.5	931.5	285
1026	1748	4809.85	1744.19	1675.64	3435.06	3206 56	2742 53	047.13	1640.00	1040.90	2345.89	3141.82	1081.55	1569.01	2155.48	4740.96	300 84	350 50	20:200	07.17	1337.0	395.2	680.2	2701.8	2568.8	991.8	908.2	2359.8	722
270	459	1263	458	440	902	842	983	230	433	616	010	823	284	412	566	1411	119	107	23	357	104	+01	179	711	929	261	239	621	190
36	0	0	0	0	0	c	_) c	O	, ,		0	0	0	0	20	0	12	C	2	200	01	3	4	40	Ļ	1	148	9
71	235	145	107	141	127	258	220	49	48	102	200	290	74	160	221	377	10	48	23	2,5	5	+1	\$4	211	148	89	24	433	106
163	224	1118	351	299	775	584	763	190	385	424	520	620	210	252	345	1014	109	47	0	281	U8	8 8	77	456	488	192	214	40	78
270	459	1263	458	440	206	842	983	239	433	616	825	500	784	412	566	1411	119	107	23	352	104	170	1/2	/11	929	261	239	621	190
Bhaciohi	Bulandshahr	Bulandshahr	Bulandshahr	Bulandshahr	Bulañdshahr	Bulandshahr	Bulaitdshahr	Bulandshahr	Bulandshahr	Bulandshahr	Bulandshahn	Dala del de	Dulandsnanr	Bulandshahr	Bulandshahr	Chandauli	Chitrakoot	Chrtrakoot	Chitrakoot	Deoria	Deoría	Deciria	Deolia	Deoida	Decria	Deoria	Deoria	Deoria	Deо́на
105	106	107	108	109	110	111	112	113	114	115	116	1 1 1	717	II8	119	120	121	122	123	124	125	126	201	177	128	129	130	131	132

Minutes of the 38th CSMC/26.09.2018

230.4	34.8	0,40 8,900	270	135.6	750.6	58.8	136.8	13.8	.243.6	235.2	158.4	11.4	115.8	83.4	181.2	103.8	48	4576.2	184.8	240.6	279.6	123.6	45	19.8	63.6	33.6	163.8
518.7	75.4	323.94	385.64	193.68	1072.08	83.98	195.39	19.71	347.93	335.94	226.24	16.28	165.4	11912	258.81	276.8	68.8	6559.22	264.88	344.86	400.76	177.16	98.12	43.17	138.68	73.26	357.16
399	825	378	450	226	1251	86	228	23	406	392	264	19	193	139	302	323	80	7627	308	401	466	206	75	33	106	56	273
598.5	87	567	675	339	1876.5	147	342	34.5	609	588	396	28.5	289.5	208.5	453	484.5	120	11440.5	462	601.5	669	309	112.5	49.5	159	84	409.5
1516.2	220.4	1268.94	1510.64	758.68	4199.58	328.98	765.39	77.21	1362.93	1315.94	886.24	63.78	647.9	466.62	1013.81	1084.3	268.8	25626.72	1034.88	1347.36	1565.76	692.16	285.62	125.67	403.68	213.26	1039.66
399	58	378	450	226	1251	86	228	23	406	392	264	19	193	139	302	323	80	7627	308	401	466	206	75	33	106	56	273
2	28	33	1	44	0	11	8	0	1	1	4	0	1	0	1	0	- 6	81	0	6	7	0	0	0	0	0	0
33	30	101	158	95	140	31	96	&	103	153	33	2	82	45	133	149	21	2302	7	56	188	11	25	13	32	10	10
364	0	244	291	87	1111	56	124	15	302	238	227	17	110	94	168	174	53	5244	301	336	276	195	50	50	74	46	263
399	58	378	450	226	1251	96	228	23	406	392	264	19	193	139	302	323	80	7627	308	401	466	206	75	33	106	56	273
Dedija	Deofin	Etay'ah	Etawah	Etawah	Etagah	Etawah	Erawah	Faizabad	Faizzbad	Faizgoad	Faizabad	Farrükhabad	Farrukhabad	Fatehput	Fatehpur	Faterpur	Firesabad	Fironabad	Firozabad	Firozabad	Fironabad	Firozabad	GB Nagar	GB Nagar	GB Nagar	GB Nagar	Ghaziabad
-	134	135	136	137	138	139	140	7	142	143	144	145	146	147	148	149	150	151	152	153	154	155	156	157	158	159	160

Minutes of the 38th CSMC/26.09.2018



333	2338,8	461,4	325.2	114	105	162	672.6	139.2	1282.2	603	848.4	352.8	445.2	575.4	118.8	150.6	48	15.6	124.8	1109.4	132	147.6	81.6	601.8	219	197.4	117.6
726.09	5099,64	1006.06	709.08	248.57	228.95	353.23	964.06	199.52	1837.82	864.3	1216,04	505.68	638.12	824.74	257.4	326.3	104	33.8	270.4	2403.7	286	319.8	176.8	1303.9	474.5	427.7	254.8
555	3898	769	542	190	175	270	1121	232	2137	1005	1414	588	742	959	198	251	80	52	208	1849	220	246	136	1003	365	329	196
832.5	5847	1153.5	813	285	262.5	405	1681.5	348	3205.5	1507.5	2121	882	1113	1438.5	297	376.5	120	39	312	2773.5	330	369	204	1504.5	547.5	493.5	294
2113.59	14844.64	2928.56	2064.08	723.57	666.45	1028.23	3766.56	779.52	7180.32	3376.8	4751.04	1975.68	2493.12	3222.24	752.4	953.8	304	98.8	790.4	7026.2	836	934.8	516.8	3811.4	1387	1250.2	744.8
555	3898	692	542	190	175	270	1121	232	2137	1005	1414	588	742	959	198	251	80	26	208	1849	220	246	136	1003	365	329	196
0	36	0	155	2	0	н	0	0	10	8	3	7	7	4	0	 1	₩	0	L 1	491	0	109	0	7	0	32	1
75	385	54	166	æ	72	113	10	0	73	39	199	64	70	56	22	0	0	-1	18	592	0	6	67	22	86	111	88
480	3477	715	221	180	103	156	1111	232	2054	958	1212	517	670	899	176	250	79	25	189	99/	220	128	69	979	267	186	106
555	3898	769	542	190	175	270	1121	232	2137	1005	1414	588	742	959	198	251	80	26	208	1849	220	246	136	1003	365	329	196
Ghatiabad	Ghariabad	Ghaziabad	Ghaziabad	Ghäjfabad	Ghakiabad	Ghaziabad	Ghaziput	Ghazipur	Gonda	Gonda	Gonda	Gonda	Gonda	Gozakhpur	Gorakhpur	Goralthpur	Gorakhpur	Goratchpur	Hamitpur	Hamirpur	Flamirpur						
161	162	163	164	165	166	167	168	169	170	171	172	173	174	175	176	177	178	179	180	181	182	183	184	185	186	187	188

Minutes of the 38th CSMC/26.09.2018

	223.8	3	93.6	210.6	43.8	64.2	732.6	307.2	63.6	245.4	787	123	85.2	183.6	2027	177	111	1422.4	0.01.0	4.0.74	400.0	207.8	147.0	28.0	20.02	76.0	2262	730.8
_	484.9	6.54	204.09	459.2	95.5	1301	1587.3	860.6	137.8	531.7	838 5	266.5	184.6	397 R	871.68	150 1	014014	310.46	307.74	502.00	120.70	462.68	204.68	62.70	70 009	167.45	493.21	1593.47
-	373	S.	156	351	73	107	1221	662	106	409	645	205	142	306	784	184	0076	361	450	823	150	538	238	48	481	128	377	1218
1	55%.5	7.5	234	526.5	109.5	160.5	1831.5	993	159	613.5	967.5	307.5	213	459	1171 5	277.5	3748 5	5415	688.5	1017	228	807	357	72	721.5	192	565.5	1827
	141/.4	19.04	594.09	1336.7	278	406.6	4639.8	2515.6	402.8	1554.2	2451	779	539.6	1162.8	2624.16	621.6	8396.64	1212.96	1542.24	2278.08	510.72	1807.68	799.68	182.79	1831.77	487.45	1435.71	4638.47
273	5 4		150	351	73	107	1221	662	106	409	645	205	142	306	781	185	2499	361	459	678	152	538	238	48	481	128	377	1218
	, _c	> '	0	0	0	2	7	0	0	1	0	0 .	0	₩.	42	1	99	46	82	3	16	3	4	0	0	0	0	3
175			7)	228	22	38	292	95	79	85	92	43	35	87	333	36	681	57	28	153	0	126	23	11	99	25	55	448
197	4	10	4 6	123	51	67	928	567	27	323	553	162	107	218	406	148	1752	258	349	522	136	406	211	37	415	71	322	767
373	ın	156	254	331	73	107	1221	662	106	409	645	205	142	306	781	185	2499	361	459	678	152	538	238	48	481	128	377	1218
Hanirpur	Hagir	London	L. L. C.	118 211 11 11 11 11 11 11 11 11 11 11 11 11 1	Hapur	Flatitas	Flatitras	Hadibas	Hathras	Hatkeas	Hatiltas	Hathras	Hathtas	Hathras	Janngant	Jaungbur	ៀងបញ្ចាំឃ	Jaungur	Jaungur	Jaurejur	Jaunour]ຈແກ;ຈູນສ	Jaungur	Jhanst	Jhangi	Jhansi	Jhapší	Jhanai
189	190	191	102	2/1	193	194	195	196	197	198	199	200	201	202	203	204	205	306	207	208	209	210	211	212	213	214	215	216

.it = \$-1 €- :.

Minutes of the 38th CSMC/26.09.2018

346.8	343.8	129.6	109.2	85.8	106.2	184.2	537	189	127.2	127.8	95.4	121.8	374.4	190.2	100.2	214.8	156.6	39	77.4	84.6	46.8	34.2	26.4	19.2	21	34.8	206.4
756.18	749.63	282.58	238.1	187.08	151.69	263.09	797	269.95	181.68	182.54	136.26	173.97	534.76	271.66	143.12	306.8	223.67	55.7	167.7	183.3	101.4	74.1	57.2	41,6	45.5	75.4	447.2
578	573	216	182	143	177	307	895	315	212	213	159	203	624	317	167	358	261	65	129	141	78	57	44	32	35	58	344
867	859.5	324	273	214.5	265.5	460.5	1342.5	472.5	318	319.5	238.5	304.5	936	475.5	250.5	537	391.5	97.5	193.5	211.5	117	85.5	99	. 48	52.5	. 87	516
2201.18	2182.13	822.58	693.1	544.58	594.19	1030.59	3004.5	1057.45	711.68	715,04	533,76	681.47	2094.76	1064.16	560.62	1201.8	876.17	218.2	490.2	535.8	296.4	216.6	167.2	121.6	133	220.4	1307.2
578	573	216	182	143	177	307	895	315	212	213	159	203	624	317	167	358	261	65	129	141	78	57	44	32	35	58	344
0	0	0	0	0	0	0	45	3	0	3	6	0	2	2	0	6	1	0	90	3	0	0	0.	0	0	0,	89
279	218	123	31	0	26	38	266	139	10	110	54	96	131	29	77	999	77	%	2	55	7	ις	3	Ţ	9	8	4.8
299	355	93	151	143	151	269	584	173	202	100	96	107	491	248	00	286	183	39	29	83	71	52	41	31	29	50	228
578	573	216	182	143	177	307	895	315	212	213	159	203	624	317	167	358	261	65	129	141	78	57	44	32	35	58	344
Jhansi	Jhanší	Jharisi	Jhansi	Jhansii	Kanhauj	Kangauj	Kanpur Dehat	Kanyur Dehat	Kanjur Dehat	Kanpur Dehat	Kanpur Dehat	Kanbur Dehat	Kanpur Dehat	Каприг Dehat	Kanpur Dehat	Kanpur Nagar	Kanpur Nagar	Kanpur Nagar	Kasganj	Kasganj	Kasgatij	Kasganj	Kasganj	Kasganj	Kasganj	Kasganj	Kasganj
217	218	219	220	221	222	223	224	225	226	227	228	229	230	231	232	233	234	235	236	237	238	239	240	241	242	243	244

Minutes of the 3gth CSMC/26.09.2018


000	292.2	7.00	210	0.707	7.604	170.0	124.2	1188	165.6	9	40.8	258.6	1128	1207.0	127.0	230.2	148.8	123	238.8	117	133.2	209.4	405	347.4	109.8	138.6	274.8
7 7 7 7 7 7 7 7 7 7 7 7 7 7 7 7 7 7 7 7	110.7	0.717	6102	108 00	283.66	51.00	177.30	169.68	361.08	85.7	71.13	563.86	245.95	1849 36	194 53	405 35	212.53	175.68	341.08	167.11	190.25	299.09	707	496.19	156.83	197.96	595,4
787	60	520	471	230	331	59	207	198	276	100	83	431	188	2158	7.60	473	248	205	398	195	222	349	825	579	183	231	458
730 द	138	780	706.5	348	496.5	8 8	310.5	297	414	150	124.5	646.5	282	3237	340.5	709.5	372	307.5	597	292.5	333	523.5	1237.5	868.5	274.5	346.5	289
1850.6	349.6	1976	1789.8	778.82	1111.16	201.42	694.89	664.68	1051.08	335.7	278.63	1641.36	715.95	7244.36	762.03	1587.85	832.53	688.18	1336.08	654.61	745.25	1171.59	2769.5	1943.69	614.33	775.46	1740.4
487	92	520	471	232	331	99	207	198	276	100	83	431	188	2158	227	473	248	205	398	195	222	349	825	579	183	231	458
162	0	17	2	0	9	0	0	0	13	0	0	0	2	15	0	46	1	0	0	0	0	0	26	0	0	0	0
29	28	29	35	20	153	10	6	26	183	12	51	65	48	324	45	115	59	34	200	113	29	160	173	156	107	61	37
296	45	474	434	212	172	50	198	172	80	88	32	366	138	1819	182	312	188	171	198	82	155	189	626	423	76	170	421
487	92	520	471	232	331	60	207	198	276	100	83	431	188	2158	227	473	248	205	398	195	222	349	825	579	183	231	458
Kust magar	Kushinagar	Kustinagar	Kuskanagar	Lak jimpur kheri	Lakhimpur kheri	Lakkimpur kheri	Lakhimpur kheri	Lakhimpur kheri	Lakidnpur kheri	Lakhimpur kheri	Lakhimpur kheri	Lakbimpur kheri	Lakhimpur kheri	Lalityur	Lalitpur	Lalitour	Lalitour	Lucknow	Maharajganj								
245	246	247	248	249	250	251	252	253	254	255	256	257	258	259	260	261	262	263	264	265	266	267	268	269	270	271	272

Minutes of the 38.3 CSMC/26.09.2018



IVIALIAIRAJBAILI	011	213	120	7	2	1266.4	770	410	545.4	0.UCZ
Maharajganj	187	135	31	21	187	710.6	280.5	187	243.1	112.2
Maharajganj	417	306	111	0	417	1584.6	625.5	417	542.1	250.2
Mahoba	204	186	18	0	204	775.2	306	204	265.2	122.4
Mahoba	165	154	11	0	165	627	247.5	165	214.5	66
Mahoba	242	135	107	0	242	919.6	363	242	314.6	145.2
Mahoba	199	171	28	0	199	756.2	298.5	199	258.7	119.4
Mahöba	280	205	62	13	280	1064	420	280	364	168
Mampuri	29	49	18	0	29	225.12	100.5	29	57.62	40.2
Mairipuri	256	181	75	0	256	860.16	384	256	220.16	153.6
Mairpuri	341	291	20	0	341	1145.76	511.5	341	293.26	204.6
Materpuri	84	65	19	0	84	282.24	126	84	72.24	50.4
Mainpuri	1483	1268	215	0	1483	4982.88	2224.5	1483	1275,38	889.8
Mainpuri	199	163	36	0	199	668.64	298.5	199	171.14	119.4
Mainpuri	153	144	6	0	153	514.08	229.5	153	131.58	91.8
Mainpuri	121	92	29	0	121	406.56	181.5	121	104.06	72.6
Mainpuri	1496	1327	166	3	1496	5026.56	2244	1496	1286.56	897.6
Mau	162	44	56	62	162	544.32	243	162	139.32	97.2
Mau	634	366	225	143	634	2130.24	951	634	545.24	380.4
Man	184	159	22	3	184	618.24	276	184	158.24	110.4
Mau	1343	1245	86	0	1343	4512.48	2014.5	1343	1154.98	805.8
Mirzapur	1181	774	370	37	1181	4487.8	1771.5	1181	1535.3	708.6
Mirzapur	3158	2580	574	4	3158	12000.4	4737	3158	4105.4	1894.8
Moradabad	176	94	61	21	176	8.899	264	176	228.8	105.6
Morådabad	271	212	59	0	271	1029.8	406.5	271	352.3	162.6
Moradabad	212	146	99	0	212	902.6	318	212	275.6	127.2
Moridabad	2671	2111	420	140	2671	10149.8	4006.5	2671	3472.3	1602.6
Muzżafarnagar	308	285	16	7	308	1172.95	462	308	402.95	184.8
Muzzafarnagar	382	33.1	70	,	200	11.00	4 5 1	000		

223.2	117.6	295.8	288.6	538.2	40.2	49.2	46.2	228.6	469.2	95.4	213	58.8	362.4	113.4	58.2	30	246.6	79.8	69	43.8	219	276	415.8	448.8	105.6	29.4	223.2
486.68	256.42	644.98	629.28	1166.1	57.42	70.27	65.99	326.51	670.16	136.26	304.23	83.98	517.62	161.97	126.1	65	534.3	174	150.45	95.5	477.52	601.8	906.63	978.59	230.26	64.11	486.68
372	196	493	481	897	67	82	77	381	782	159	355	86	604	189	76	50	411	133	115	73	365	460	693	748	176	49	372
558	294	739.5	721.5	1345.5	100.5	123	115.5	571.5	1173	238.5	532.5	147	906	283.5	145.5	75	616.5	199.5	172.5	109.5	547.5	069	1039.5	1122	264	73.5	558
1416.68	746.42	1877.48	1831.78	3408.6	224.92	275.27	258.49	1279.01	2625.16	533.76	1191.73	328.98	2027.62	634.47	368.6	190	1561.8	506.5	437.95	278	1390.02	1751.8	2639.13	2848.59	670.26	186.61	1416.68
372	196	493	481	897	29	82	77	381	782	159	355	86	604	189	76	50	411	133	115	73	365	460	693	748	176	49	372
0	10	0	0	0	0	0	1	3	2	3	0	0	2	0	0	0	147	0	0	0	0	0	0	0	0	0	0
23	6	79	399	107	12	31	31	181	142	43	85	21	243	98	0	0	98	34	22	14	18	82	96	34	72	12	148
349	177	414	82	790	55	51	45	197	638	113	270	77	359	103	76	50	821	66	93	59	347	378	597	714	104	37	224
372	196	493	481	897	67	82	77	381	782	159	355	98	604	189	26	50	+11	133	115	73	365	460	693	748	176	49	372
Muzzafarnagar	Muz Safarnagar	Muzzafarnagar	Muzsafarnagar	Pulitihit	Praterogarh	Pravépgarh	Pracipgarh	Prateipgarh	Prattipgarh	Pratépgath	Prats pgarlı	Raebareli	Ractareli	Rael.areli	Rampur	Rampur	Ramgour	Saharampur	Sahacanpur	Saharanpur	Saharanpur	Sahafanpur	Sahai anpur	Sahäfanpur	Saharanpur	Sabaranpur	Sahalanpur
302	303	77.50	3115	306	31.0	308	309	310	311	312	313	31.	315	316	317	<u>x</u>	319	320	321	322	323	324	325	326	327	328	329



610.2	604.2	753.6	444	138.6	141.6	76.2	199.2	73.8	79.2	136.8	111	140.4	87.6	478.8	129.6	169.8	246.6	219	264.6	50.4	474.6	164.4	142.2	172.2	178.8	381	273.6
1322.1	1309.1	1632.8	962	302.21	308.75	166.15	434.35	160.92	172.69	298.29	242.03	306.14	191.01	1037.4	280.8	242.53	352.22	312.8	377.93	109.2	1028.3	234.81	203.1	245.95	255.38	544.18	390.78
1017	1007	1256	740	231	236	127	332	123	132	228	185	234	146	798	216	283	411	365	441	84	791	274	237	287	298	635	456
1525.5	1510.5	1884	1110	346.5	354	190.5	498	184.5	198	342	277.5	351	219	1197	324	424.5	616.5	547.5	661.5	126	1186.5	411	355.5	430.5	447	952.5	684
3864.6	3826.6	4772.8	2812	879.71	898.75	483.65	1264.35	468.42	502.69	868.29	704.53	891.14	556.01	3032.4	820.8	950.03	1379.72	1225.3	1480.43	319.2	3005.8	919.81	795.6	963.45	1000.38	2131.68	1530.78
1017	1007	1256	740	231	236	127	332	123	132	228	185	234	146	862	216	283	411	365	441	84	791	274	237	287	298	635	456
43	42	31	10	1	0	0	3	0	7	0	←	0	0	96	27	17	0	0	2	0	74	0	4	0	7	0	0
243	161	380	92	49	27	0	35	15	12	28	23	85	33	336	132	59	202	100	180	10	95	100	65	175	127	334	126
731	804	845	638	181	209	127	294	108	113	200	161	149	113	366	57	207	209	265	259	74	622	174	168	112	164	301	330
1017	1007	1256	740	231	236	127	332	123	132	228	185	234	146	262	216	283	411	365	441	84	791	274	237	287	298	635	456
Sant Kabir Nagar	Santkabir Nagar	Santkabir Nagar	Santkabir Nagar	Sharili	Sharidi	Sharali	Sharhli	Shardii	Sharpli	Sharrli	Shamfi	Sharrli	Shamli	Shrayasti	Shravasti	Sitapur	Sitapur	Sitapur	Sitapur	Sonbhadra	Sonbhadra	Sultanpur	Sultanpur	Sultanpur	Sultanpur	Unnao	Unnao
330	331	332	333	334	335	336	337	338	- 339	340	341	342	343	3-44	345	346	347	348	349	350	351	352	353	354	355	356	357



133.8	79 235.8	115.2	34 811.2	18 565.2	277.2	77 126	166.8	.6 425.40	0 98,642.40
191.11	336.79	164.54	1158,64	807.28			238.24	607.6	1,79,434.60
223	393	192	1352	942	462	210	278	709	2,46,606.00 1,64,404.00
334.5	589.5	288	2028	1413	669	315	417	1063.5	2,46,606.00
748.61	1319.29	644.54	4538.64	3162.28	1550.92	704.97	933.24	2380.1	5,90,444.60
223	393	192	1352	942	462	210	278	709	1,64,404
32	0	0	510	16	0	5	45	0	7,272
37	171	16	488	110	292	8	98	355	39,903
154	222	101	354	816	170	197	135	354	1,17,229
223	393	192	1352	942	462	210	278	709	164,404
United	Unnico	Unrio	Unuso	orau;)	Unnao	Umao	Unisa	Unnio	Total
358	359	'	361	! .			365	J	

J'

Minutes of the 30% CSMC/26,09,2018

Annexure XI - C: Salient Details of 72 BLC (Enhancement) Projects submitted by Uttar Pradesh

			•				,			Rs. in lakh	akh
		Promosed	Bene	Beneficiary Details	Detail	s		1	Project Cost	ost	
S. No	District	Houses under BLC (E)	General (including OBC)	sc	ST	Total	Total Project Cost	Central Assistance	State Share	Beneficiary Share	1st Instalment of Central Assistance (40%)
-	Aligarh	393	312	81	0	393	912.69	589.50	323.19	00'0	235.8
2	Aligath	287	233	50	4	287	665.03	430.50	234.53	00:0	172.2
3	Aligarh	229	180	49	0	229	548.99	343.50	205.49	00'0	137.4
4	Aligarh	125	25	89	0	125	307.97	187.50	120.47	00.0	75
rC.	Migarh	229	202	26	1	229	536.55	343.50	193.05	00.0	137.4
9	Allgarh	229	214	15	0	229	542.86	343.50	199.36	00.0	137.4
t·~-	Aligarh	623	248	38	37	623	1429.77	934.50	495.27	00'0	373.8
x	Aligarh	603	323	280	0	603	1413.89	904.50	509.39	00.0	361.8
9	Aligarh	330	301	0	58	330	759.86	495.00	264.86	00.0	198
10	Aligath	473	235	229	6	473	1071.88	709.50	362.38	00.0	283.8
-11	Aligarh	273	183	06	0	273	639.95	409.50	230.45	00.00	163.8
1.2	Ambedkar Nagar	51	46	5	0	51	129.22	76.50	51.00	1.72	30.6
13	Azamgarh	12	10	2	0	12	28.62	18.00	10.62	00.0	7.2
14	Azamgath	8	4	3	, 1	8	19.08	12.00	7.08	0.00	4.8
15	Azamgarh	124	40	84	0	124	285,43	186.00	99.43	00.0	74.4
16	Ballia	168	166	2	0	168	344.18	252.00	92.18	00.00	100.8
17	Ballia	30	21	9	. 3	30	61.46	45.00	16.46	00.0	18
.18	Ballia	26	23	3	0	26	53.27	39.00	14.27	00.00	15.6
19	Ballia	100	73	18	6	100	238.18	150.00	88.18	0.00	09
20	Ballia	205	164	28	13	205	483.43	307.50	175.93	0.00	123
21	Ballia	212	197	0	15	212	434.32	318.00	116.32	0.00	127.2

Minutes of the 38th CSMC/26.09.2018

22	Basti	546	415	131	0	546	1296.62	819.00	477.62	0.00	327.6
.23	Basti	41	40	-	0	41	101.01	61.50	39.51	0.00	24.6
<u>7</u> ,2	Basti	102	81	21	0	102	251.3	153.00	98.30	0.00	61.2
25	Basti	133	81	52	0	133	325.51	199.50	126.01	0.00	79.8
26	Behraich	58	57	1	0	58	142.9	87.00	55.90	0.00	34.8
<u>C</u>	Behraich	72	69	0	3	72	152.2	108.00	44.20	0.00	43.2
28	Bearaich	45	41	4	0	45	110.87	67.50	43.37	00.0	27
20	Behraich	32	27	5	0	32	78.84	48.00	30.84	0.00	19.2
35	Deoria	14		4	3	14	34.49	21.00	13.49	0.00	8.4
3.1	Веопа	44	18	26	0	44	108.41	00'99	42.41	0.00	26.4
32	Deorta	107	98	15	9	107	263.62	160.50	103.12	00.00	64.2
33	Осогіа	68	71	18	0	89	209.15	133.50	75.65	00.00	53.4
34	Faixabad	8	4	4	0	æ	20.27	12.00	8.00	0.27	4.8
35	Hapur	324	158	166	0	324	643.45	486.00	157.45	00.00	194.4
36	-Jathras	8()	99	15	0	80	197.1	120.00	77.10	00.00	48
37	Hathras	197	169	28	0	197	454.99	295.50	159.49	0.00	118.2
38	Hathras	107	22	30	0	107	263.62	160.50	103.12	00.00	64.2
39	Hathras	33	25	8	0	33	81.3	49.50	31.80	00.0	8.61
9	Flathras	7.1	35	36	0	71	174.93	106.50	68.43	00.0	42.6
-	Jaunpur	158	145	13	0	158	363.24	237.00	126.24	0.00	94.8
ᆉ	Jaunpur	38	35	3	0	38	90.62	57.00	33.62	0.00	22.8
5	Jaunpur	705	598	94	13	705	1593.74	1057.50	536.24	00.0	423
 	J.akhimpur Kheri	110	901	4	0	110	278.7	165.00	110.00	3.70	99
÷	Lakhimpur Kheri	51	40	7	4	51	129.22	76.50	51.00	1.72	30.6
9	Lakhimpur Kheri	223	110	107	9	223	583.76	334.50	223.00	26.26	133.8
<u>-</u>	J.akhimpur Kheri	99	33	32	0	59	164.69	97.50	65.00	2.19	39
∞	Mirzapur	85	70	14	$\begin{bmatrix} 1 \end{bmatrix}$	85	209.42	127.50	81.92	0.00	51
49	Mitzapur	634	501	131	2	634	1439.87	951.00	488.87	0.00	380.4
Nroute	Moutes of the 38th CSMC/26,09,2018	09,2018									

Minutes of the 38th CSMC/26.09.2018



172.8	314.4	4.2	9.6	165	37.8	93.6	19.2	50.4	22.8	4.2	74.4	3.6	13.8	5.4	33	85.8	18	14.4	16.2	53.4	185.4	22.8	6,761.40
00.00	0.00	0.24	0.54	0.00	0.00	5.25	1.08	2.83	1.28	0.24	4.18	0.00	00:0	0.00	0.00	0.00	00.00	0.00	0.00	00.00	0.00	0.00	51.5
254.53	409.54	7.00	16.00	211.46	60.72	156.00	32.00	84.00	38.00	7.00	124.00	5.78	12.62	8.67	53.01	137.82	28.91	23.13	14.81	85.77	229.00	36.62	9,318
432.00	786.00	10.50	24.00	412.50	94.50	234.00	48.00	126.00	57.00	10.50	186.00	00.6	34.50	13.50	82.50	214,50	45.00	36.00	40.50	133.50	463.50	57.00	16,903.5
686.53	1195.54	17.74	40.54	623.96	155.22	395.25	81.08	212.83	96.28	17.74	314.18	14.78	47.12	22.17	135.51	352.32	73.91	59.13	55.31	219.27	692.5	93.62	26,273
288	524	7	16	275	63	156	32	84	38	7	124	9	23	6	55	143	30	24	27	89	309	38	11,269
0	3	0	2	44	0	3	0	1	0	0	0	0	0	0	27	0	0	1	3	1	4	0	248
34	65	1	2	51	14	54	10	15	3	0	61	0	2	0	10	14	1	2	4	18	82	1	2,476
254	429	9	12	180	49	66	22	89	35	7	105	9	21	6	18	129	29	21	20	70	223	37	8,545
288	524	7	16	275	63	156	32	84	38	7	124	9	23	6	55	143	30	24	27	89	309	38	11,269
Mirzapur	Mirzapur	Racbarcli	Racbareli	Sant Kabir Nagar	Santkabir Nagar	Sirapur	Sitapur	Sitapur	Sultanpur	Sultanpur	Sultanpur	Kasganj	Maharajganj	Maharajganj	Maharajganj	Maharajganj	Total						
50	51	52	53	5. 4.	55	95	57	28	59	93	[9]	62	63	64	65	99	29	89	69	- 20] [C1	

_2

Annexure XII: Curtailment of Houses of Assam, Bihar, Chhatisgarh, Jharkhand, Karnataka, Kerala, Madhya Pradesh and Tripura

Proje	ct-Wise Detail	s of Curtaile	d Houses und	Project-Wise Details of Curtailed Houses under BLC Vertical Assam	ıl Assam				
					:				(Amount Rs. in Lakb)
	Genera	General Information	n	F	Housing Information	u			
S. No.:	City	CSMC Approval Date	Vertical	No of EWS Beneficiary as per DPR	No. of EWS Houses Surrendered	No. of EWS Beneficiary of Revised DPR	Original Central Share	Central Share of Surrendered Houses	Revised Central Share
_	Guwahati	30.09.2016	BLC	13,192	13,192	00.00	19,788.00	19,788.00	0.00
C-1	Teok Town Committee	24.07.2017	BLC	361	361	00:00	541.50	541.50	0.00
	Ü	Grand Total		13,553	13,553	00.00	20,329.50	20,329.50	0.00



	Proje	Project-Wise Details of		lered Houses	under BLC V	erticals in the	Surrendered Houses under BLC Verticals in the State of Bihar		
<u> </u>				(Amount Rs. in Lakh)	in Lakh)				
	General Information	nation		Ho	Housing Information	ıtion	5		
s Z	City	CSMC Approval Date	Vertical	No of EWS Beneficiary	No. of EWS Houses	No. of EWS Beneficiary	Original Central Share	Original Central Share Central Share of Surrendered	Revised Central Share
		•		as per DPŘ	Surrendered	of Revised DPR		Houses	
_	Bakhri Nagar Panchayat PH-I	18.02.2016	BLC	225	23	202	337.50	34.50	303.00
C 1	Bihatsharif Nagar Nigam PH-I	18.02.2016	BLC	396	213	183	594.00	319.50	274.50
\sim	Bhagalpur Nagar Nigam PH-I	18.02.2016	BLC	709	324	385	1,063.50	486.00	577.50
+	Chanpatia Nagar Panchayat PH-I	18.02.2016	BLC	75	7	89	112.50	10.50	102.00
iC	Hisua Nagar Panchayar PH-I	18.02.2016	BLC	160	40	120	240.00	00:09	180.00
٥	Hilsa Nagar Panchayat PFI-I	18.02.2016	BLC	208	390	118	762.00	585.00	177.00
r -	Islampur Nagar Panchayat PH-I	18.02.2016	BLC	40	23	17	00.09	34.50	25.50
oc	Khagaria Nagar Parishad PH-I	18.02.2016	BLC	200	297	203	750.00	445.50	304.50
٥	Khagaul Nagar Parishad PH-1	18.02.2016	BLC	45	45	0	67.50	67.50	
<u> </u>	Khusrupur Nagar Panchayat PH- I	18.02.2016	BLC	500	20	480	750.00	30.00	720.00
=	Kishangani Nagar Parishad PH-I	18.02.2016	BLC	458	17	441	00.789	25.50	661.50
C-1	Lakhisarai Nagar Parishad PH-I	18.02.2016	BLC	145	78	67	217.50	117.00	100.50
1.3	Nitunali Nagar Panchayat PH-I	18.02.2016	BLC	09	12	84	90.00	18.00	72.00
<u> </u>	Phulwarisharif Nagar Parishad PH-I	18.02.2016	BLC	319	130	189	478.50	195.00	283.50
.15	Sherghati Nagar Panchayat PH-J	18.02.2016	BLC	09	09	0	90.00	90.00	1
16	Sitamarhi Nagar Parishad PH-I	18.02.2016	BLC	200	101	399	750.00	151.50	598.50
17	Sultanganj Nagar Patishad PH-I	18.02.2016	BLC	150	59	91	225.00	88.50	136.50
<u>s:</u>	Thakutganj Nagar Panchayat PH-	18.02.2016	BLC	484	107	377	726.00	160.50	565.50





_		_	_	_		_			_
<u></u>) Teghra Nagar Panchayat PH-I	18.02.2016	BLC	100	8	92	150.00	12.00	138,00
તા) Bagaha Nagar Parishad PFI-I	17.03.2016	BLC	152	82	70	228.00	123.00	105.00
ر :	Banka Nagar Panchayat PH-I	17.03.2016	BLC	200	78	122	300,00	117.00	183.00
8]	Barbigha Nagar Panchayat PH-I	17.03,2016	BLC	244	172	72	366.00	258.00	108.00
13	Jalsingsarai Nagar Panchayat PH-1	17.03.2016	BLC	56	14	42	84.00	21.00	63.00
ci ci	H. Daudnagar Nagar Panchayat PH-	17.03.2016	BLC	50	21	29	75.00	31.50	43.50
25	5 Dumra Nagar Panchayat PH-1	17.03.2016	BIC	411	241	170	616.50	361.50	255.00
25	S Kanti Nagar Panchayat PH-I	17.03.2016	BLC	1561	14	1547	2,341.50	21.00	2,320.50
c.i	Kesaria Nagar Panchayat PH-I	17.03.2016	BLC	300	32	268	450.00	48.00	402.00
25	Mehsi Nagar Panchayat PH-I	17.03.2016	BLC	429	9	423	643.50	9.00	634.50
ار ا	Motipur Nagar Panchayat PH-I	17.03.2016	BLC	280	18	262	420.00	27.00	393.00
ĵ.	Munger Nagar Nigam PI4-1	17.03.2016	BLC	816	454	362	1,224.00	681.00	543.00
3	Nokha Nagar Panchayat PII-I	17.03.2016	BLC	150	7	143	225.00	10.50	214.50
e.	Narkatiganj Nagar Parishad PH-I	17.03.2016	BLC	362	342	20	543.00	513.00	30.00
33	S Naughachiya Nagar Panchayat P11-1	17.03.2016	BLC	636	253	383	954.00	379.50	574.50
<u>~</u>	I Nawada Nagara patishad PH-I	17.03.2016	BLC	276	118	158	414.00	177.00	237.00
35	5 Rafiganj nagar Panchayat PH-I	17.03.2016	BLC	200	194	306	750.00	291.00	459,00
92	Samastipur Nagar Parishad PH-I	17.03.2016	BLC	260	133	127	390.00	199.50	190.50
14	Supaual Nagar Parishad PH-I	17.03.2016	BLC	155	44	111	232.50	00'99	166,50
85	Warsaliganj Nagar Panchayat	17.03.2016	BI.C	325	24	301	487.50	36.00	451.50
35	7 Ara Nagar Nigam PH-I	22.07.2016	BLC	107	55	52	160.50	82.50	78.00
]=	.н) Bannankhi Nagar Panchayat PH- I	22.07.2016	BLC	562	111	451	843.00	166.50	676.50
=	Hirpur Nagar Panchayat PFI-I	22.07.2016	BLC	128	11	117	192.00	16.50	175.50
	2005 00 9C/ DI VS 1816 00 3018								

Minutes of the 38th CSMC/26,09,2018



	Buxar Nagar parishad PH-I	22.07.2016	BLC	111	71	40	166.50	106.50	00.09	
1.5	1	22.07.2016	BLC	177	167	10	265.50	250.50	15.00	
‡	Darbhanga Nagar Nigam PH-I	22.07.2016	BLC	942	602	340	1,413.00	903.00	510.00	
5	1) Dehri Nagar Parishad PH-I	22.07.2016	BLC	89	2	99	102.00	3.00	99.00	
9	Gopalganj Nagar Parishad PH-I	22.07.2016	BLC	200	49	451	750.00	73.50	676.50	
<u>÷</u>	lagdishpur Nagar Panchayat PH-	22.07.2016	BLC	639	89	571	958,50	102.00	856.50	
7	Jamui Nagar Parishad PH-I	22.07.2016	BLC	497	9	491	745.50	9.00	736.50	
+	Joglani Nagar Panchayat PH-I	22.07.2016	BLC	460	265	195	00.069	397.50	292.50	
<u>S</u>	50 Kahalgaon Nagar Panchayat PI-I- I	22.07.2016	BLC	91	31	09	136.50	46.50	90.00	
5.1	Kataiya Nagar panchayat PH-I	22.07.2016	BLC	50	10	40	75.00	15.00	00:09	
52	Koath Nagar Panchayat PH-I	22.07.2016	BLC	329	8	321	493.50	12.00	481.50	
53	Kochas Nagar Panchayat PH-I	22.07.2016	BLC	79	24	55	118.50	36.00	82.50	
iń .	5.1 Marhaurah Nagar Panchayat PH- I	22.07.2016	BLC	160	42	118	240.00	63.00	177.00	
55	Mohania Nagar Panchayat PH-I	22.07.2016	BLC	158	84	74	237.00	126.00	111.00	
56	Nasriganj Nagar Panchayat PH-I	22.07.2016	BLC	193	52	141	289.50	78.00	211.50	
57	Parsa Bazar Nagar Panchayat PH-I	22.07.2016	BLC	602	91	511	903.00	136.50	766.50	
SC	Patna Nagar Nigam PH-I	22.07.2016	BLC	413	217	196	619.50	325.50	294.00	
50	Rammagar Nagar Panchayat PFI-I	22.07.2016	BLC	38	6	29	57.00	13.50	43.50	
ઉ	Silao Nagar panchayat PH-I	22.07.2016	BLC	168	78	90	252.00	117.00	135.00	
<u> 5</u>	Tekari Nagar Panchayat PH-I	22.07.2016	BLC	150	29	83	225.00	100.50	124.50	
G	Dumra Nagar Panchayat PH-II	21.03.2017	BLC	17	5	12	25.50	7.50	18.00	
3	3 Jamalpur Nagar Parishad PH-II	21.03.2017	BLC	145	32	113	217.50	48.00	169.50	
3	Kahalgaon Nagar Panchayat PH-	21.03.2017	BLC	273	89	184	409,50	133.50	276.00	
ćo	Kochas Nagar Panchayat PI-II	21.03.2017	BLC	309	112	197	463.50	168.00	295.50	
	200 00 10 10 10 10 10 10 10 10 10 10 10 1									

Minutes of the 38th CSMC/26.09.2018



66 Supaual Nagar Parishad PH-II	21.03.2017	BLC	439	46	393	658.50	00:69	589.50
7 Thakurganj Nagar Panchayat PH- II	21.03.2017	BLC	107	41	99	160.50	61.50	00.06
Total	İ		205,09	6,646	13,863	30,763.50	9,969.00	20,794.50



Project-Wise Details of Curtailed Houses under BLC and AHP Verticals- Chhattisgarh State

Rs. in lakhs

Ç.	CSMC Approval Date	Vertical	No of EWS Beneficiary as per DPR	No. of EWS Houses Surrendered	No. of EWS Beneficiary of Revised DPR	Original Central Share Rs.	Central Share of Surrendered Houses	Revised Central Share Rs.
Narayanpur	27-12-2017	BLC	53	8	45	79.50	12.00	67.50
Narayanpur	27-04-2018	BLC	85	4	81	127.50	00.9	121.50
Narayanpur	27-09-2017	BLC	20	7	13	30.00	10.50	19.50
Shivninarayan	27-09-2017	BLC	86	17	81	147.00	25.50	121.50
Shivrinarayan	27-12-2017	BLC	47	10	37	70.50	15.00	55.50
Bilaspur	20-12-2016	BLC	200	30	170	300.00	45.00	255.00
Raigarh	20-12-2016	BLC	84	89	16	126.00	102.00	24.00
Bhilai-Charoda	24-04-2017	_ BLC	309	283	26	463.50	424.50	39.00
Total (BLC):	3LC):		968	427	469	1,344.00	640.50	703.50
Raipur	27/10/2015	AHP	3104	2104	1000	4656.00	3156.00	1500.00
Raipur	27/10/2015	AHP	7720	5408	2312	11580.00	8112.00	3468.00
Total: AHP	AIHP		10,824	7,512	3,312	16,236.00	11,268.00	4,968.00



Project-Wise: Details of Curtailed Houses under BLC Jharkhand State

cii(c	CSMC No.	CSMC No. Date	Vertical	No of EWS No. of EWS Beneficiary as per Houses DPR	No. of EWS Houses Surrendered	No. of EWS Beneficiary of Revised DPR	Original Central Share	Central Share of Surrendered Houses	Revised Central Share
	12	31.08,2016	ВГС	374	62	295	\$61.00	118.50	442.50
Adityapur	12	31.08.2016	BLC	213	59	148	319.50	97.50	222.00
	14	27.10,2016	BLC	482	611	363	723.00	178.50	544.50
	25	23.08.2017	BLC	130	0	130	195.00	00.00	195.00
Dicheramous	12	31.08,2016	BLC	140	3	137	210.00	4.50	205.50
etsin ampan	12	31.08.2016	BLC	609	11	598	913.50	16.50	897.00
	14	27.10.2016	BLC	38	0	38	57.00	00.00	57.00
	25	23.08.2017	BLC	521	0	521	781.50	00.00	781.50
	29	27.12.2018	BLC	894	0	894	1341.00	00:00	1341.00
Bundu	12	31.08.2016	BLC	86	[3]	85	147.00	19.50	127.50
	12	31.08.2016	BLC	224	78	146	336.00	117.00	219.00
	14	27.10.2016	BLC	4	0	4	00.9	00.00	6.00
	20	21.03,2017	BLC	293	0	293	439.50	00.0	439.50
	22	29.05.2017	BLC	129	0	129	193.50	00.0	193.50
	25	23.08.2017	BLC	35	0	35	52.50	00.0	52.50
	29		BLC	09	0	09	00.06	0.00	90.00
Chaibasa	9	18.02.2016	BLC	316	25	291	474.00	37.50	436.50
	12	31.08.2016	BLC	537	156	381	805.50	234.00	571.50
	20	21.03.2017	BLC	644	121	523	00.996	181.50	784.50
	7 207 000	0 700 00							

Minutes of the 38th CSMC/26.09.2018



175.50	186.00	201.00	220.50	834.00	336.00	619.50	00.09	415.50	222.00	642.00	112.50	12.00	591.00	345.00	219.00	595.50	420.00	2551.50	1407.00	1264.50	00.906	1432,50	160.50	177.00	105.00	225.00	768.00	
118.50	12.00	42.00	1.50	28.50	00.0	00.0	00.0	00.0	00.0	30.00	00.0	00.0	00.0	00.0	00.0	00.0	3.00	804.00	466.50	420.00	339.00	00.0	22.50	7.50	00.0	00.00	00.0	
294,00	198.00	243.00	222.00	862.50	336.00	619.50	00.09	415.50	222.00	672.00	112.50	12.00	591.00	345.00	219.00	595.50	423.00	3355.50	1873.50	1684.50	1245.00	1432.50	183.00	184.50	105.00	225.00	768.00	
117	124	134	147	556	224	413	40	277	148	428	75	8	394	230	146	397	280	1,701	938	843	604	556	101	118	70	150	512	
79	8	28	1	61	0	0	0	0	0	20	0	0	0	0	0	0	2	536	311	280	226	0	15	5	0	0	0	
196	132	162	148	575	224	413	40	277	148	448	75	8	394	230	146	397	282	2,237	1,249	1,123	830	955	122	123	70	150	512	
BLC	BLC	BLC	BLC	BLC	BLC	BLC	BLC	BLC	BLC	BLC	BLC	BLC	BLC	BLC	ВГС	Brc	ВГС	BLC	вгс	BLC	BLC	BLC	BLC	BLC	Brc	BLC	BLC	
29.05.2017	23.08.2017	27.12.2017	21.03.2017	29.05.2017			27.10.2016			31.08.2016							31,08,2016	27.10.2016	21.03.2017	29.05.2017	23.08.2017	:	31.08.2016	27.10.2016				6.09.2018
22	25	29	20	22	12	12	4	25	29	12	12	14	20	22	25	29	12	14	20	22	25	29	12	14	12	20	22	CSMC/2
	:		Chakardharpur							Chakulia							Chas						Chatra			•		Minutes of the 38th CSMC/26,09,2018



120.00	90.00	94.50	196.50	153.00	225.00	75.00	730.50	2562.00	526.50	3273.00	2233.50	2263.50	1203.00	772.50	1417.50	2857.50	2449.50	1959.00	75.00	244.50	49.50	84.00	310.50	229.50	283,50	232.50
0.00	3.00	3.00	10.50	0.00	0.00	0.00	4.50	25.50	7.50	0.00	0.00	00.0	0.00	36.00	157.50	0.00	0.00	0.00	13.50	16.50	00.0	0.00	0.00	00.0	0.00	3.00
120.00	93.00	97.50	207.00	153.00	225.00	75.00	735.00	2587.50	534.00	3273.00	2233.50	2263.50	1203.00	808.50	1575.00	2857.50	2449.50	1959.00	88.50	261.00	49.50	84.00	310.50	229.50	283.50	235.50
80	09	63	131	102	150	20	487	1,708	351	2,182	1,489	1,509	802	515	945	1,905	1,633	1,306	50	163	33	26	207	153	681	155
0	2	2	1	0	0	0	С	17	5	0	0	0	0	24	105	0	0	0	6	11	0	0	0	Ö	0	2
80	65	959	138	102	150	950	490	1725	356	2182	1489	1509	802	539	1050	1905	1633	1306	65	174	33	56	207	153	189	157
BLC	BLC	BLC	BLC	BLC	BLC	BLC	BLC	BLC	BLC	BLC	BLC	BLC	ВГС	BLC	BLC	BLC	BLC	ВГС	BLC	BLC	BLC	BLC	BLC	BLC	BLC	BLC
	31.08.2016	31.08.2016	27.10.2016				31.08.2016	31.08.2016	27.10.2016					31.08.2016	27.10.2016				31.08.2016	27.10.2016						31.08.2016
25	12	12	14	20	22	25	12	12	14	50	22	25	29	12	14	20	22	25	12	14	12	. 20	22	25	29	12
	Chirkunda						Deoghar							Dhanbad					Dumka							Garhwa

Minutes of the 38th CSMC/26,09,2018



	<u>-</u>	31.08.2016	BLC	892	77	815	1338.00	115.50	1222,50
	14	27.10,2016	BLC	43	2	41	64.50	3.00	61.50
	20	21.03.2017	BLC	570	115	455	855.00	172.50	682.50
	22		BLC	380	0	380	570.00	00.0	570.00
	25		вгс	146	0	146	219.00	00.0	219.00
	29		BLC	149	0	149	223.50	00.0	223.50
Giridih	12	31.08,2016	BLC	362	22	340	543.00	33.00	510.00
	12	31.08.2016	BLC	718	.89	059	1077.00	102.00	975.00
	14	27.10.2016	BLC	92	4	88	138.00	6.00	132.00
	20		BLC	413	0	413	619.50	00.0	619.50
	22		BLC	893	0	893	1339.50	00.0	1339.50
	25		BLC	1362	0	1,362	2043.00	00.0	2043.00
	29		BLC	1612	0	1,612	2418.00	00.0	2418.00
Hazaribag	12	31.08.2016	ВГС	447	25	422	670.50	37.50	633.00
	12	31.08.2016	BLC	1477	439	1,038	2215.50	658.50	1557.00
	14	27.10.2016	BLC	158	19	139	237.00	28.50	208.50
	22		BLC	810	0	810	1215.00	00.0	1215.00
	25		BLC	655	0	655	982.50	00.0	982.50
Hussainabad	12	31.08.2016	BLC	95	4	16	142.50	90.9	136.50
	12		BLC	68	0	89	133.50	00.0	133.50
	14		ВГС	16	o	91	24.00	00.0	24.00
	20		BLC	409	0	409	613.50	00.0	613.50
	22		BLC	543	0	543	814.50	00.0	814.50
Jamtara	12	31.08.2016	BLC	544	53	491	816.00	79.50	736.50
	14	27.10.2016	BLC	7	1	9	10.50	1.50	9.00
	12		BLC	125	0	125	187.50	00.0	187.50
	20		BLC	386	0	386	579.00	0.00	579.00
	22		BLC	345	0	345	517.50	00.0	517.50
Minutes of the 38th CSMC/26,09,2018	CSMC/26.	09.2018							

Minutes of the 38th CSMC/26.09.207



305 41 264 457.50 61.50 396.00 821 235 586 1231.50 352.50 879.00 47 4 43 70.50 6.00 64.50 109 1,313 1969.50 0.00 1969.50 109 0 109 163.50 0.00 646.50 431 6 64.50 0.00 646.50 9.00 163.50 9 3 6 13.50 4.50 9.00 9.00 9 3 6 13.50 4.50 9.00 9.00 121 3 118 646.50 0.00 646.50 9.00 6 0 0 0 0 0 0 0 0 0 0 0 0 0 0 0 0 0 0 0 0 0 0 0 0 0 0 0 0 0 0 0 0 <td< th=""><th>BLC</th><th></th><th>325</th><th>0 0</th><th>325</th><th>487.50</th><th>0.00</th><th>487.50 672.00</th></td<>	BLC		325	0 0	325	487.50	0.00	487.50 672.00
235 \$86 1231.50 352.50 4 43 70.50 6.00 10 0 1,313 1969.50 6.00 11 0 431 1969.50 6.00 10 0 431 646.50 0.00 6.00 3 6 13.50 4.50 11 0 7 13.50 4.50 11 0 6 9.00 0.00 0.00 1 46 70.50 190.50 14.50 1 46 70.50 190.50 11.50 1 46 70.50 190.50 11.50 1 46 70.50 190.50 11.00 1 46 70.50 11.00 11.00 1 48 207 457.50 147.00 1 445 765.00 0.00 0.00 1 143 287.50 124.50 0.00 1 1	31.08.2016	BLC	305	41	264	457.50	61.50	396.00
47 43 70.50 6.00 1313 0 1,313 1969.50 6.00 11 431 0 1,313 1969.50 0.00 10 431 0 131 646.50 0.00 0.00 9 3 6 13.50 4.50 0.00 9 3 6 13.50 4.50 0.00 9 3 6 9.00 0.00 0.00 9 2 7 13.50 0.00 0.00 10 43 1 44.50 0.00 0.00 43 1 4 70.50 14.00 0.00 53 12 4 70.50 14.00 0.00 54 1 4 70.50 14.00 0.00 53 1 4 70.50 14.00 0.00 54 4 4 70.50 14.00 0.00 54 0	į	BLC	821	235	586	1231.50	352.50	879.00
1313 0 1,313 1969,50 0.00 1 431 0 109 163.50 0.00 0.00 9 3 6 113.50 0.00 0.00 9 3 6 13.50 4.50 0.00 9 2 7 13.50 0.00 0.00 10 6 9 0 0.00 0.00 0.00 431 5 0 6 9.00 0.00 0.00 0.00 0.00 0.00 0.00 0.00 0.00 0.00 0.00 0.00 0.00 0.00 0.00 0.00 0.00 0.00 0.00 0.00 0.00 0.00 0.00 0.00 0.00 0.00 0.00 0.00 0.00 0.00 0.00 0.00 0.00 0.00 0.00 0.00 0.00 0.00 0.00 0.00 0.00 0.00 0.00 0.00 0.00 0.00 0.00 0.00		ВГС	47	4	43	70.50	00'9	64.50
431 109 109 163.50 0.00 431 0 431 646.50 0.00 431 0 431 646.50 0.00 9 3 6 13.50 4.50 1 5 0 6 9.00 0.00 5 0 6 9.00 0.00 0.00 431 5 7.50 0.00 0.00 432 5 3.75 646.50 84.00 433 12 40.3 795.00 1.50 434 76 3.75 646.50 84.00 530 12 40.3 795.00 1.50 434 76 3.58 651.00 1.40 530 143 2.17 397.50 12.00 54 43 143 2.17 397.50 12.00 54 43 143 2.1 457.50 12.00 54 43 143		BLC	1313	0	1,313	1969.50	00.0	1969.50
431 646.50 0.00 9 3 6 13.50 4.50 9 3 6 13.50 4.50 9 2 7 13.50 4.50 10 6 9 0.00 0.00 121 3 118 181.50 4.50 431 56 375 646.50 84.00 431 56 375 646.50 84.00 432 75 646.50 15.0 433 76 358 651.00 114.00 434 76 358 651.00 114.00 435 14 36 15.00 11.00 430 143 205 319.50 12.00 430 143 28 205 147.00 430 143 28 645.00 0.00 445 112 457.50 147.00 445 112 457.50 0.00		ВГС	109	0	601	163.50	00.0	163.50
9 3 6 13.50 4.50 9 2 7 13.50 4.50 9 2 7 13.50 3.00 6 0 6 9.00 0.00 6 0 6 9.00 0.00 6 0 6 9.00 0.00 7 121 375 646.50 84.00 43 76 375 646.50 84.00 75 12 403 795.00 114.00 75 12 403 795.00 114.00 75 12 403 795.00 114.00 75 12 403 795.00 114.00 75 12 403 795.00 114.00 8 205 319.50 12.00 94 141.00 0.00 0.00 94 141.00 0.00 112 10 475 0.00 112 </td <td></td> <td>BLC</td> <td>431</td> <td>0</td> <td>431</td> <td>646.50</td> <td>0.00</td> <td>646.50</td>		BLC	431	0	431	646.50	0.00	646.50
9 2 7 13.50 3.00 5 0 5 7.50 0.00 6 0 6 9.00 0.00 431 56 375 646.50 84.00 431 56 375 646.50 84.00 431 56 375 646.50 84.00 432 75 646.50 84.00 1.50 434 76 358 651.00 114.00 434 76 358 651.00 114.00 5 10 65 112.50 12.00 5 10 65 112.50 12.00 430 143 205 319.50 12.00 431 143 287 645.00 214.50 5 9 9 9 0 0 6 9 9 0 0 0 6 9 0 0 0 0		BLC	6	3	9	13.50	4.50	9.00
6 0 5 7.50 0.00 6 0 6 9.00 0.00 121 3 118 181.50 4.50 431 56 375 646.50 84.00 530 127 403 795.00 19.50 530 127 403 795.00 19.50 530 127 403 795.00 19.50 530 127 403 795.00 19.50 530 12 403 795.00 19.05 530 43 76 15.00 17.00 530 43 143 205 147.00 17.00 530 43 143 217 397.50 174.50 174.50 54 5 457.50 147.50 0.00 0.00 0.00 0.00 6 0 0 0 0 0.00 0.00 0.00 747 0 0 0 </td <td></td> <td>BLC</td> <td>6</td> <td>2</td> <td>7</td> <td>13.50</td> <td>3.00</td> <td>10.50</td>		BLC	6	2	7	13.50	3.00	10.50
6 0 6 9.00 0.00 121 3 118 181.50 0.00 431 56 375 646.50 84.00 47 1 46 70.50 150 530 127 403 795.00 190.50 75 10 65 112.00 14.00 75 43 76 358 651.00 14.00 75 43 76 358 651.00 14.00 8 205 319.50 12.00 12.00 94 143 287 645.00 214.50 94 0 94 141.00 0.00 112 0 141.00 0.00 0.00 112 0 472 708.00 0.00 10 472 708.00 0.00 0.00 10 450 675.00 0.00 0.00		ВГС	5	0	5	7.50	00.0	7.50
121 3 118 181.50 4.50 431 56 375 646.50 84.00 431 1 46 70.50 15.0 530 127 403 795.00 190.50 434 76 358 651.00 114.00 75 10 65 112.50 114.00 8 203 319.50 12.00 10 48 207 457.50 147.00 10 98 207 457.50 147.00 112 0 457.50 147.00 0.00 112 0 457.50 0.00 0.00 112 0 457.50 0.00 0.00 112 0 445.00 0.00 0.00 112 0 472 708.00 0.00 113 0 472 708.00 0.00 113 0 472 0.00 0.00 113		BLC	9	0	9	00'6	0.00	00.6
431 56 375 646.50 84.00 47 1 46 70.50 1.50 530 127 403 795.00 190.50 434 76 358 651.00 190.50 75 10 65 112.50 114.00 75 48 205 319.50 12.00 8 26 319.50 12.00 10 430 457.50 147.00 10 43 207 457.50 147.00 11 0 94 141.00 0.00 11 0 0 94 141.00 0.00 11 0 0 94 141.00 0.00 11 0 0 0 0 0 11 0 0 0 0 0 11 0 0 0 0 0 11 0 0 0 0 0		BLC	121	3	118	181.50	4.50	177.00
47 1 46 70.50 1.50 530 127 403 795.00 190.50 434 76 358 651.00 114.00 75 10 65 112.50 114.00 213 8 205 319.50 12.00 265 48 207 457.50 12.00 305 98 207 457.50 147.00 430 143 287 645.00 214.50 94 0 94 141.00 0.00 6 9.00 0.00 0.00 7472 0 472 708.00 0.00 7450 10 15.00 0.00 0.00 7450 0 450 0.00 0.00		BLC	431	56	375	646.50	84.00	562.50
530 127 403 795.00 190.50 434 76 358 651.00 114.00 75 10 65 112.50 114.00 213 8 205 319.50 15.00 214 8 205 319.50 12.00 305 98 207 457.50 147.00 430 143 287 645.00 214.50 9 0 94 141.00 0.00 112 0 450 0.00 0.00 472 0 0.00 0.00 0.00 450 0 0.00 0.00 0.00 450 0 0.00 0.00 0.00 450 0 0.00 0.00 0.00 450 0 0.00 0.00 0.00		BLC	47	1	46	70.50	1.50	69.00
434 76 358 651.00 114.00 75 10 65 112.50 15.00 213 8 205 319.50 15.00 2265 48 207 397.50 12.00 305 98 207 457.50 147.00 430 143 287 645.00 214.50 94 0 94 141.00 0.00 10 472 0 0.00 0.00 472 0 472 0.00 0.00 450 10 0.00 0.00 0.00 450 675.00 0.00 0.00		BLC	530	127	403	795.00	190.50	604.50
75 10 65 112.50 15.00 213 8 205 319.50 12.00 265 48 207 397.50 72.00 305 98 207 457.50 72.00 430 143 287 645.00 147.00 94 0 94 141.00 0.00 6 0 94 141.00 0.00 7 472 708.00 0.00 450 10 15.00 0.00 450 675.00 0.00 0.00		BLC	434	92	358	651.00	114.00	537.00
213 8 205 319.50 12.00 265 48 217 397.50 72.00 305 98 207 457.50 72.00 430 143 287 645.00 147.00 94 0 94 141.00 0.00 6 9.00 9.00 0.00 0.00 472 0 472 708.00 0.00 450 0 450 0 0.00 0.00 450 0 450 0 0.00 0.00		BLC	75	10	59	112.50	15.00	97.50
265 48 217 397.50 72.00 305 98 207 457.50 147.00 430 143 287 645.00 147.00 94 0 94 141.00 0.00 6 0 90 141.00 0.00 7 112 0 0.00 0.00 472 708.00 0.00 0.00 450 0 450 0.00 0.00 450 0 0 0.00 0.00		BLC	213	8	202	319.50	12.00	307.50
305 98 207 457.50 147.00 430 143 287 645.00 214.50 94 0 94 141.00 0.00 6 0 90 141.00 0.00 112 0 112 168.00 0.00 472 0 472 708.00 0.00 450 0 450 0 0.00 450 0 450 0 0		BLC	265	48	217	397.50	72.00	325.50
430 143 287 645.00 214.50 94 0 94 141.00 0.00 6 0 6 9.00 0.00 112 0 112 168.00 0.00 472 708.00 0.00 10 0 15.00 0.00 450 0 0.00 0.00		BLC	305	86	207	457.50	147.00	310.50
94 0 94 141.00 0.00 6 0 6 9.00 0.00 112 0 112 168.00 0.00 472 0 472 708.00 0.00 10 0 10 15.00 0.00 450 0 450 675.00 0.00		BLC	430	143	287	645.00	214.50	430.50
6 0 6 9.00 0.00 112 0 112 168.00 0.00 472 0 472 708.00 0.00 10 0 10 15.00 0.00 450 0 450 675.00 0.00		BLC	94	0	94	141.00	0.00	141.00
112 0 112 168.00 0.00 472 0 472 708.00 0.00 10 0 10 15.00 0.00 450 0 450 675.00 0.00		BLC	9	0	9	6.00	0.00	00.6
472 0 472 708.00 0.00 10 0 10 15.00 0.00 450 0 450 675.00 0.00		BLC	112	0	112	168.00	00.00	168.00
10 0 10 15.00 0.00 450 0 450 0.00		BLC	472	0	472	708.00	0.00	708.00
450 0 450 675.00 0.00		BLC	10	0	10	15.00	00.00	15.00
		BLC	450	0	450	675.00	00.00	675.00



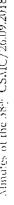


	22	-	BLC	41	0	41	61.50	0.00	61.50
	25		BLC	146	0	146	219.00	00.00	219.00
	29		вгс	219	0	219	328.50	00:0	328.50
Madhupur	12	31.08.2016	BLC	135	20	115	202.50	30.00	172.50
	12	31.08.2016	вгс	292	125	167	438.00	187.50	250.50
	14	27.10.2016	BLC	06	6	18	135.00	13.50	121.50
	20		BLC	1292	0	1,292	1938.00	00.0	1938.00
	22		BLC	283	0	283	424.50	00.0	424.50
	25		BLC	75	0	75	112.50	00:0	112.50
Mango	12	31.08.2016	BLC	72	7	99	108.00	10.50	97.50
	14	27.10.2016	этс	491	50	441	736.50	75.00	661.50
	22	29.05.2017	вгс	53	2	51	79.50	3.00	76.50
	25	23.08.2017	BLC	48	3	45	72.00	4.50	67.50
	20		BLC	19	0	19	28.50	00:00	28.50
Manjhiaon	12	31.08.2016	BLC	62	1	19	93.00	1.50	91.50
	12	31.08.2016	BLC	808	126	089	1209.00	189.00	1020.00
	14	27.10.2016	Brc	19	2	17	28.50	3.00	25.50
	70		BLC	305	0	305	457.50	00:00	457.50
	25		BLC	200	0	200	750.00	00.00	750.00
Medininagar	12	31.08.2016	BLC	151	2	149	226.50	3.00	223.50
	12	31.08.2016	BLC	496	71	425	744.00	106.50	637.50
	14	27.10.2016	эта	167	1	166	250.50	1.50	249.00
	20	21.03.2017	BLC	867	350	517	1300.50	525.00	775.50
	22	29.05.2017	BLC	499	259	240	748.50	388.50	360.00
	25	23.08.2017	BLC	237	130	101	355.50	195.00	160.50
	29		BLC	257	0	257	385.50	00.0	385.50
Mihijam	12	31.08,2016	BLC	150	116	34	225.00	174.00	51.00
	14	27.10.2016	BLC	111	84	27	166.50	126.00	40.50
100	70701200	00 000							

Minutes of the 38th CSMC/26.09.2018



48.00	36.00	120.00	31.50	55.50	24.00	586.50	75.00	2238.00	300.00	285.00	37.50	496.50	855.00	831.00	133.50	145.50	46.50	00'9	3.00	132.00	565.50	22.50	213.00	403.50	205.50	79.50	243.00	106/126
0.00	00.0	00:00	00.0	00.0	00.0	00.0	00.00	0.00	73.50	00.00	00.0	00.0	0.00	00.00	24.00	4.50	4.50	1.50	00.00	3.00	15.00	00.0	00.00	00.0	00.00	00.0	4.50	
48.00	36.00	120.00	31.50	55.50	24.00	586.50	75.00	2238.00	373.50	285.00	37.50	496.50	855.00	831.00	157.50	150.00	51.00	7.50	3.00	135.00	580.50	22.50	213.00	403.50	205.50	79.50	247.50	
32	24	08	21	37	16	391	50	1,492	200	190	25	331	870	554	68	16	31	4	2	88	377	15	142	569	137	53	162	
o	0	0	0	0	0	0	0	0	49	0	0	0	0	0	16	3	3	1	0	2	10	0	0	0	0	0	3	d
32	24	08	21	37	16	391	20	1492	249	190	25	331	570	554	105	100	34	5	2	06	387	15	142	269	137	53	165	F. 6-17-1
BLC	BLC	278	BLC	BLC	BLC	BLC	BLC	BLC	BLC	вгс	BLC	элв	BLC	BLC	BLC	BLC	вгс	BLC	BLC	BLC	вгс	BLC	BLC_	BLC	вгс	BLC	вгс	
	!								31.08.2016						31.08.2016	27.10.2016	21.03.2017	29.05.2017		31.08.2016	31.08.2016						31.08.2016	.09.2018
20	25	. 29	12	12	20	22	25	29	12	12	14	20	22	25	12	14	20	22	25	12	12	14	20	22	25	29	12	Minutes of the 38th CSMC/26.09.2018
			Nagaruttari						Pakur			:			Phusro					Rajmahal							Ramgarh	Minutes of the





14	27.10.2016	BLC	159	17	742	1138.50	25.50	1113.00
20		вгс	190	0	190	285.00	0.00	285.00
22		BLC	269	0	269	403.50	00:0	403.50
25		BLC	223	0	223	334.50	0.00	334.50
12	31.08.2016	BLC	884	20	834	1326.00	75.00	1251.00
12	31.08.2016	BLC	5101	394	4,707	7651.50	591.00	7060.50
14	27.10.2016	BLC	3893	357	3,536	5839.50	535.50	5304.00
20		BLC	2668	0	2,668	4002.00	0.00	4002.00
22		BLC	1402	0	1,402	2103.00	00:00	2103.00
25		вгс	1045	0	1,045	1567.50	00'0	1567.50
29		вгс	426	0	426	639.00	0.00	639.00
12	31.08.2016	вгс	330	16	314	495.00	24.00	471.00
12	31.08.2016	ВГС	356	35	321	534.00	52.50	481.50
14	27.10.2016	вгс	63	5	28	94.50	7.50	87.00
20	21.03.2017	BLC	176	72	104	264.00	108.00	156.00
22	29.05.2017	вгс	366	155	211	549.00	232.50	316.50
25	23.08.2017	BLC	379	164	215	568.50	246.00	322.50
12	31.08.2016	вгс	55	3	52	82.50	4.50	78.00
. 12	31.08.2016	BLC	91,	10	81	136.50	15.00	121.50
20	21.03.2017	BLC	6	1	8	13.50	1.50	12.00
. 22	29.05.2017	BLC	57	1	56	85.50	1.50	84.00
25	23.08.2017	BLC	27	2	25	40.50	3.00	37.50
29		BLC	43	0	43	64.50	00.00	64.50
14		BLC	13	0	13	19.50	0.00	19.50
		Total	87,903	86,79	81,105	131854.50	10,197.00	121657.50



			Details of Co	Details of Curtailment BLC Projects- Karnataka	Projects- Karna	ıtaka			
							:	(Amount	(Amount Rs. in Lakh)
	General Information	ation		Ho	Housing Information	tion			
s, Š	City	CSMC Approval Date	Vertical	No of EWS Bencficiary as per DPR	No. of EWS Houses Cancelled	No. of EWS Beneficiary of Revised DPR	Original Central Share	Central Share of Cancelled Houses	Revised Central Share
_	Afzalpur	11	BLC	403	403	0	604.50	604.50	0
C1	Aland	11	BLC	20	20	0	30.00	30.00	0
3	Alnavar	11	BIC	7	2	0	3.00	3.00	0
-	Alur	11	BLC	9	9	0	9.00	00.6	0
ın	Anekal	1.	BLC	26	26	0	39.00	39,00	0
ij	Ankola	11	BLC	T	1	0	1.50	1.50	0
l	Annigeri	11	BLC	20	20	0	30.00	30.00	0
x	Arakalgud	11	BLC	15	15	0	22.50	22.50	0
G.	. Arashikere	11	BLC	33	33	0	49.50	49.50	0
144	Athani	11	BLC	65	65	0	97.50	97.50	0
11	\\ununnund	11	BLC	12	12	0	18.00	18.00	0
C!	Badami	1.1	D.IR	277	277	0	415.50	415.50	0
	Bagalkot	11	STI	195	195	0	292.50	292.50	0
-	Bagepalli	11	ЭТЯ	9	9	0	9.00	9.00	0
10	Bailahongal	11) TH	117	117	0	175.50	175.50	0
91	Ballari	11	BLC	557	557	0	835.50	835.50	0
13	Вапдагрег	11	ЭΊЯ	3	3	0	4.50	4.50	0
18	Bankapur	11	BLC	10	10	0	15.00	15.00	0
61	Bannur	11	ЭТЯ	50	50	0	75.00	75.00	0
20	Bantwal	11	ЭТЯ	23	23	0	34.50	34.50	0
	Basavakalyana	I 1	эта	17	17	0	25.50	25.50	0
		4							





						<u> </u>					_		-	<u> </u>									Γ	_	<u> </u>	<u> </u>		109/126
0	0	0	0	0	0	0	0	0	0	0	0	0	0	-	0	0	0	0	0	0	0	0	0	0	0	0	0	109
21.00	115.50	25.50	118.50	132.00	156.00	253.50	105.00	214.50	147.00	313.50	39.00	271.50	439.50	82.50	610.50	115.50	22.50	109.50	58.50	306.00	129.00	222.00	291.00	37.50	348.00	103.50	42.00	
21.00	115.50	25.50	118.50	132.00	156.00	253.50	105.00	214.50	147.00	313.50	39.00	271.50	439.50	82.50	610.50	115.50	22.50	109.50	58.50	306.00	129.00	222.00	291.00	37.50	348.00	103.50	42.00	
0	0	0	0	0	0	0	0	0	0	0	0	0	0	0	0	0	0	0	0	0	0	0	0	0	0	0	0	
14	77	17	79	88	104	169	70	143	86	209	26	181	293	55	407	77	15	73	39	204	98	148	194	25	232	69	28	
14	77	17	62	88	104	169	70	143	86	209	26	181	293	55	407	77	15	73	39	204	98	148	194	25	232	69	. 28	4
BLC	BLC	BLC	BLC	BLC	BLC	BI.C	BLC	BLC	BLC	BIC	BLC	BLC	BI,C	BLC	BLC	BLC	BLC	BIC	BLC	BLC	BLC	BLC	BLC	BLC	BLC	BLC	BLC	
11	11	11	11	11	11	11	11	11	11	11	11	11	11	11	=	=	11	11	11	11	=	11	11	=	11	11	11	
Basavana Bagewadi	Belagavi	Belthangadi	Belur	Bhadrawati	Bhalki	Bidar	Bilagi	Birur	Byadagi	Challakere	Chamarajanagar	Channagiri	Channarayapatna	Chennapatna	Chikaballapur	Chikkamangaluru	Chikkanayakanahalli	Chikkodi	Chincholi	Chintamani	Chitguppa	Chitradurga	Chittapur	Dandeli	Davangere	Deodurga	Devanalialli	Minutes of the 38th CSMC/26.09.2018
<u>25</u>	23	12	25	36	27	28	50	30	3.1	32	33	34	35	36	37	×.	30	S	=	亡	+3	=	÷	9†	+	8 7	67	Moutes of th

0	0	0	0	0	0	0	0	0	0	0	0	0	0	0	0	0	0	0	0	0	0	0	0	0	0	0
111.00	217.50	1116.00	21.00	1552.50	16.50	4.50	36.00	81.00	4.50	49.50	474.00	300.00	187.50	231.00	483.00	13.50	180.00	153.00	123.00	52.50	150.00	109.50	214.50	28.50	105.00	202.50
111.00	217.50	1116.00	21.00	1552.50	16.50	4.50	36.00	81.00	4.50	49.50	474.00	300.00	187.50	231.00	483.00	13.50	180.00	153.00	123.00	52.50	150.00	109.50	214.50	28.50	105.00	202.50
0	0	0	0	0	0	0	0	0	0	0	0	0	0	0	0	0	0	0	0	0	0	0	0	0	0	0
74	145	744	14	5801	11	3	24	54	60	33	316	200	125	154	322	6	120	102	82	35	100	73	143	19	70	135
74	145	744	14	1035	11	3	24	54	3	33	316	200	125	154	322	6	120	102	82	35	100	73	143	19	70	135
BLC	BLC	BLC	BLC	BI.C	BLC	BLC	BI.C	BLC	BLC	BLC	BLC	BLC	BLC	BLC	BLC	BLC	BLC	BLC	BLC	BLC	BLC	BLC	BLC	BLC	BLC	BLC
11	1.1	11	11	11	1.	11	11	11	11	11	11	13	1.1	11	11	11	11	11	11	11	11	11	11	11	11	11
Doddaballapura	Gadag- Betageri	Gajendragad	Gangawathi	Gowribidanur	Gubbi	Gudibande	Guledagudda	Guadluper	Gurmitkal	Ialiyal	Hanagal	Hanur	l Iarappanahalli	Hassan	Haveri	Heggadadevanak ote	l lirekerur	Hiriyar	Holalkerc	Holenarasipura	Honnali	Hoovina	Hosadurga	Hosakote	Hosapete	Hubballi-Dharwad
30	51	52	53	<u></u>	55	56	[6	s;c	95	133	19	70	63	† 9	65	99	<u>.</u> 29	89	9	2)2		c 1	ţ.		ic.	9.



0	0	0	0	0	0	0	0	0	0	0	0	0	0	0	0	0	0	0	0	0	0	0	0	0	0	0	0
21.00	312.00	198.00	85.50	46.50	70.50	118.50	16.50	27.00	522.00	39.00	30.00	46.50	00'6	00'9	21.00	33.00	24.00	78.00	49.50	88.50	198.00	30.00	15.00	115.50	22.50	757.50	00.69
21.00	312.00	198.00	85.50	46.50	70.50	118.50	16.50	27.00	522.00	39.00	30.00	46.50	00.6	00'9	21.00	33.00	24.00	78.00	49.50	88.50	198.00	30.00	15.00	115.50	22.50	757.50	00'69
0	0	0	0	0	0	0	0	0	0	0	0	0	0	0	0	0	0	0	0	0	0	0	0	0	0	0	0
14	208	132	57	31	47	79	11	18	348	26	20	31	9	4	14	22	16	52	33	65	132	20	10	77	15	505	46
14	208	132	57	31	47	79	11	18	348	26	20	31	9	4	14	22	16	52	33	59	132	20	10	77	15	505	46
BLC	BLC	BLC	BLC	BLC	BLC	BLC	BLC	BLC	BLC	BLC	BLC	BIC	BILC	BIC	BIC	BLC	BLC	BLC	BLC	BLC	BLC	BLC	BLC	BI.C	BLC	BLC	BLC
11	1.1		11	11	11	11	1.1	11	11	11	11	11	11	11	11	11	11	11	11	11	11	11	11	11	11	11	11
Hukkeri	Hunmabad	Hunsur	Hunugund	Ilakal	Indi	Jagalur	evargi	Kadur	Kalaburagi	Kalaghatagi	Kamalpur	Kampli	Kanakpura	Karwar	Kerur	KGF Robersonpet	Кһапариг	Kolar	Kollegala	Konnur	Koppal	Koratagere	Kottur	Krishnarajanagara	Krishnarajpet	Kudachi	Kudligi
1.	78	79	Çs	<u>S</u>	82	83	₹.	85	98	r.sc	88	89	06	16	92	93	94	95	96	76	98	66	98	Ξ	102	103	+::

Vinautes of the 38% CSMC/26.09.2018

	1	1	_	_	<u> </u>	т—	_	1	_	т_	1	_	Ψ-	_	τ-	1	T	т	т	т-	Т	т	τ—	г	1	1	$\overline{}$
0	0	0	0	0	0	0	0	0	0	0	0	0	0	0	0	0	0	0	0	0	0	0	0	0	0	0	0
1.50	241.50	3.00	45.00	58.50	190.50	135.00	303.00	156.00	12.00	90.00	79.50	39.00	576.00	27.00	90.99	226.50	19.50	205.50	108.00	15.00	13.50	370.50	4.50	124.50	4.50	495.00	10.50
1.50	241.50	3.00	45.00	58.50	190.50	135.00	303.00	156.00	12.00	90.00	79.50	39.00	576.00	27.00	00:99	226.50	19.50	205.50	108.00	15.00	13.50	370.50	4.50	124.50	4.50	495.00	10.50
0	0	0	0	0	0	0	0	0	0	0	0	0	0	0	0	0	0	0	0	0	0	0	0	0	0	0	0
-	161	2	30	39	127	06	202	104	8	09	53	26	384	18	4	151	13	137	72	10	6	247	3	83	3	330	7
~	161	2	30	39	127	06	202	104	8	09	53	26	384	18	44	151	13	137	72	10	6	247	6	83	3	330	7
BLC	BLC	BLC	BLC	BLC	BI.C	BI.C	BI.C	BLC	BI.C	BLC	BLC	BLC	BLC	ЭТЯ	ЭПЯ	BLC	BLC	BLC	BLC	BIC	BLC	BLC	BLC	BLC	BLC	BLC	BLC
11	11	11	11	11	11		11	11	11	11	11	11	11	11	1.1	11	11	11	1.1	11	11	11	1.1	11	11	11	11
Kumta	Kundagol	Kundapura	Kunigal	Kushalanagar	Kustagi	Laxmeshwara	Lingasugur	Maddur	Madhugiri	Madikeri	Magadi	Mahalingapur	Malavalli	Malur	Mandya	Mangaluru	Manyi	Mofakalmuru	Mudalgi	Muddebihal	Mudgal	Mudhol	Mudigere	Mulgund	Mulki	Mundaragi	132 Mundgod
501	901	201	108	109	110		112	113	†	115	116	211.	118	119	:)[[:]	C	123	124	125	126	127	128	120	130	131	132

Minutes of the 38th CSMC/26,09,2018



								_																				113/126
0 _	0	0	0	0	0	0	0	0	0	0	0	0	0	0	0	0	0	0	0	0	0	0	0	0	0	0	0	11
196.50	172.50	3.00	00'09	3.00	55.50	111.00	61.50	1.50	9.00	240.00	43.50	403.50	13.50	888.00	117.00	313.50	81.00	30.00	358.50	48.00	27.00	40.50	00.09	24.00	79.50	436.50	21.00	
196.50	172.50	3.00	00:09	3.00	55.50	111.00	61.50	1.50	9.00	240.00	43.50	403.50	13.50	888.00	117.00	313.50	81.00	30.00	358.50	48.00	27.00	40.50	90:09	24.00	79.50	436.50	21.00	
0	0	0	0	0	0	0	0	0	0	0	0	0	0	0	0	0	0	0	0	0	0	0	0	0	0	0	0	
131	115	2	40	61	37	74	41	1	9	160	52	269	6	592	82	209	54	20	239	32	18	27	40	16	53	291	14	
131	115	2	40	2	37	74	41	Į	9	160	29	269	6	592	78	209	54	20	239	32	18	27	40	16	53	291	14	100
BLC	BLC	BLC	BLC	BLC	BIC	BLC	BTC	BI.C	BLC	BLC	BLC	BLC	BI.C	BLC	BLC	BIC	BI.C	BI.C	BLC	BTC	BLC	BLC	BIC	BTC	BLC	BLC	BLC	
1	11	11	1.1	11	11	11	11	11	11	11	11	11	11	=	11	11	11	11	11	11	11	11	11	11	11	11	11	
Mysum	Nanjangud	Naregal	Nargunda	Narsimharajapura	Navalgund	Nelamangala	Nippani	Pandavpura	Pavagada	Periyapatna	Puttur	Rabakavi Banahatti CMC	Raibag	Raichur	Ramdurga	Катпяцта	Ranebenur	Ron	Sadalga	Sagar	Sakaleshapura	Sandur	Sankeshwae	Saragur	Savanur	Sedam	Shahabad	Manues of the 38th CSMC/26.09,2018
133	15.1	135	136	137	138	139	97	===	141	143		145	1.16	[+]	2+C	6+1	150	151	152	153	15.1	155	156	157	158	159	091	Manutes of t

				<u> </u>	[<u> </u>					}										_	_			114/126
0	0	0	0	0	0	0	0	0	0	0	0	0	٥	0	0	0	Q	٥	0	0	0	0	0	0	0	0	0	1
70.50	55.50	115.50	84.00	00.69	718.50	139.50	7.50	229.50	99.00	1410.00	25.50	105.00	81.00	4.50	63.00	403.50	78.00	72.00	72.00	37.50	22.50	285.00	00'99	4.50	303.00	13.50	43.50	
70.50	55.50	115.50	84.00	00.69	718.50	139.50	7.50	229.50	99.00	1410.00	25.50	105.00	81.00	4.50	63.00	403.50	78.00	72.00	72.00	37.50	22.50	285.00	00:99	4.50	303.00	13.50	43.50	
0	0	0	0	0	0	0	0	0	0	0	0	0	0	0	0	o	0	0	0	0	0	0	0	0	O	0	0	
47	37	77	56	46	479	93	5	153	99	940	17	70	54	3	42	369	52	48	48	25	15	190	44	3	202	6	29	
47	37	77	56	46	479	93	52	153	99	940	17	70	54	3	42	269	52	48	48	25	15	190	44	3	202	6	29	
BLC	BLC	BLC	BLC	BLC	BLC	BLC	BLC	BLC	BLC	BLC	BLC	BLC	BLC	BI.C	BLC	BLC	BTC	BLC	BLC	BTC	BI.C	BLC	BLC	BLC	BLC	BLC	BLC	d
11	11	11	11	11	11	11	11	11	11	11	1.1	11	11		1.1	=	11	11	11	11	=	11	=		11	11	11	
Shabapur	Shiggaon	Shikaripura	Shirahatti	Shiralakoppa	Shivamogga	Shorapur	Siddapura	Sidlagatta	Sindagi	Sindhanur	Sira	Siruguppa	Somwatpet	Soraba	Srinivasapura	Stirangapatna	Sullia	T Narastpara	Talikote	Tarikere	Tekkalakota	Terdal	Tiptur	Tirthahalli	Tumakuru	Turuvekere	Udipi	surates of the 38th CSMC/26.09.2018
191	162	163	16-1	165	991	_91	891	69]	=	121	1 2	173	1.	173	921	17.1	ر . ح	621	- - - - - - - -	- <u>8:</u>	182	8	<u>3</u>	185	186	183	<u>\$</u>	Variates of il

Nationtes of the 38th CSMC/26,09.2018

			,			, .		
0	0	0	0	0	0	0	0	0
148.50	13.50	783.00	39.00	22.50	751.50	10.50	27.00	7.50
148.50	13.50	783.00	39.00	22.50	751.50	10.50	27.00	7.50
0	0	0	0	0	0	0	0	0
66	6	522	26	15	501	7	18	5
66	6	522	26	15	501	7	18	5
BLC	BLC	BLC	BLC	BLC	BLC	BLC	BLC	BIC
11.1	11	11	11	11	11	11	11	11
Cllal	Vijayapura	Vijayapura	Virajpet	Wadi	Yadgir	Yelandur	Yelburga	Yellapura
189	190	191	192	193	†61	195	196	197

tailment of	A: Curtailment of AHP Houses of Madhya Pradesh	dhya Prad	lesh					
							(Amour)	(Amount Rs. In Crore)
Ci v	CSMC Approval Date	Vertical	No of EWS Beneficiary as per DPR	No. of EWS Houses Proposed for Surrendered	No. of EWS Beneficiary of Revised DPR	Original Central Share	Central Share of Surrendered Houses	Revised Central Sharc
Rampur Baghelan	12-12-2015	AI-IP	400	184	216	00'9	2.76	3.24
Chandla	12-12-2015	AHP	410	240	170	6.15	3.60	2,55
		Total:	810	424	386	12.15	6.36	5.79

B. Project-Wise EWS Houses of BLC for Curtailment - Madhya Pradesh

al Share ore)					
Revised Central Share (Rs. in crore)	27.89	15.86	12,51	28.31	84.56
Original Central Share	30.180	28.350	22.845	28.920	110,295
No. of EWS Beneficiary of Revised DPR	1,859	1,057	834	1,887	5,637
No. of EWS DUs Proposed for Surrendered	100	908	682	41	1,629
No. of EWS DUs Already Surrendered	53	27	7	i i	87
No of EWS Beneficiary as per DPR	2,012	1,890	1,523	1,928	7,353
CSMC Approval Date	20-02-2017	11-11-2017	27-12-2017	20-12-2016	
Ci iy	Jabalpur	Jabalpur	Jabalpur	Rewa .	· · · · · · · · · · · · · · · · · · ·
ώZċ	:	cı :	6	+]	: : i



	f Revised ses Central Share	18,676.50	1,174.50	2,410.50	1,924.50	1,609.50	2,167.50	1,521.00	3,016.50	1,336.50	1,623.00	1,485.00
	Central Share of Surrendered Houses	7,375.50	553,50	856.50	697.50	265.50	213.00	186.00	126.00	127.50	348.00	57.00
RIPURA	Original Central Share	26,052.00	1,728.00	3,267.00	2,622.00	1,875.00	2,380.50	1,707.00	3,142.50	1,464.00	1,971.00	1,542.00
Details of Surrendered/Cancelled Houses under BLC Verticals in the State of TRIPURA	No. of EWS Beneficiary of Revised DPR	12,451	783	1,607	1,283	1,073	1,445	1,014	2,011	891	1,082	066
BLC Verticals	(Amount Ks. in Lakh) No. of EWS Houses Surrendered R	4,917	369	571	465	177	142	124	84	85	232	38
Houses under	No of EWS Beneficiary as per DPR	17,368	1,152	2,178	1,748	1,250	1,587	1,138	2,095	976	1,314	1,028
'Cancelled	Vertical	BLC	BLC	BLC	BLC	BLC	BLC	BLC	BLC	BLC	BLC	BLC
of Surrendered,	CSMC Approval Date	22.07.2016	22.07.2016	22.07.2016	22.07.2016	22.07.2016	22.07.2016	22.07.2016	22.07.2016	22.07.2016	22.07.2016	22.07.2016
Project-Wise Details	Č.	Agartala M Corp	Amarpur NP	Ambassa MC	Betonia MC	Bishalgath MC	Dharmanagar MC	Jiranıa NP	Kailashahar MC	Kamalpur NP	Khowai MC	Kumarghat MC
Proj	s Z		C1	'n	<u>+</u>	ē	0	ţ-	· æ	6	10	

Muutes of the 38th CSMC/26.09.2018



1,479.00 1,585.50 1,836.00 2,140.50 51,277.50	157.50 87.00 603.00 448.50 13,066.50	1,636.50 1,672.50 2,439.00 2,589.00 64,344.00	986 1,057 1,224 1,427 34,185	105 58 402 299 8,711	1,091 1,115 1,626 1,726 42,896	BLC BLC BLC	22.07.2016 22.07.2016 22.07.2016 22.07.2016 d:	22 22 22 22 22 22 22 22 22 22 22 22 22	Santirbazar MC 22 Sonamura NP 22 Teliamura MC 22 Udaipur MC 22
	117.00	840.00	482	78	1,091		BLC	22.07.2016 BLC 22.07.2016 BLC	22.07.2016
	81.00	1,003.50	615	54	699		BLC	22.07.2016 BLC	<u> </u>
00.669	48.00	747.00	466	32	498		BLC	22.07.2016 BLC	
2,674.50	501.00	3,175.50	1,783	334	2,117		BLC	22.07.2016 BLC	
2,272.50	217.50	2,490.00	1,515	145	1,660		BLC	22.07.2016 BLC	



Annexure XIII A: Salient details of 3 ISSR projects submitted by the state of Maharashtra

				,	
Rs. in lakhs	1st Instalment of Central Sharc (40%)	123.2	184.8	9.66	407.60
Rs. ii	Remark s	77			
	EWS Unit Cost (Rs. Lacs)	ard are awaitec	ard are awaitec	8.25	8.25
	Beneficiary Share (Rs. Lacs)	Compliances from Konkan Board are awaited	Compliances from Konkan Board are awaited	1551.80	1551.8
	I/A Share (Rs. Lacs)	mpliances f	mpliances f	3.69	3.69
	EWS Project Cost (Rs. Lacs)	ပိ	တိ	2053.49	2053.49
	GoM Share (Rs. Lacs)	308.00	462.00	249.00	1019
	Central Assistanc e (Rs. Lacs)	308.00	462.00	249.00	1019.00
	Land Ownership	Govt. of Maharashtra	ULB	Karad Municipal Council	
	EWS House s	308	162	249	1019
	ULB /1A	Kulgaon Badlapur Municipal Council	Kulgaon Badlapur Municipal Council	Karad Municipal Council	Total
	S. C.		c1	·	

arm

Annexure XIII B: Salient details of the 07 AHP projects submitted by the State of Maharashtra

Rs. in lakhs

SI. Zo.	ULB /IA	EWS Houses	Land Ownership	Central Assistance (Rs. Lacs)	GoM Share (Rs. Lacs)	EWS Project Cost	I/A Share (Rs.	Beneficiary Share (Rs. Lacs)	1st instalment of Central Assistance
					,	(Rs. Lacs)	Lacs)	,	(40%)
I — .	Alumadnagar Municipal Corporation	298	Ahmadnagar Municipal Corporation	447.00	298.00	1881.56	589.73	546.83	178.80
c 1	Paithan Municipal Council	09	Rashtra Mata Indura Gandhi Haatmaag Vinkar Mahila Co- operative society Paithan.	90.00	00.09	352.65	0.00	202.65	36.00
с с.	Shegaon Municipal Council	350	Shegaon Municipal Council	525.00	350.00	2244.05	0.00	1369.05	210.00
-	Nashik Board, MHADA	5_1	Nashik Board	262.50	175.00	2071.88	0.00	1634.38	105.00
i Inc	Nashik Board. MHADA	C +	Nashik Board	63.00	42.00	495.39	0.00	390.39	25.20
S	Kulgaon Badlapur Municipal Council	495	Govt of Mahatashtra	742.50	495.00	Details awaited	Details awaited	Details awaited	297.00
	Kulgaon Badlapur Municipal Council	1836	CIJB .	2754.00	1836.00	Details awaited	Details avaited	Details awaited	1101.60
	Total	3,256		4884.00	3256.00			4,143.30	1,953.60



Annexure XIII C: Salient details of the 20 AHP (PPP) projects submitted by the State of Maharashtra

Rs. in lalchs

Si.	ULB /IA	EWS	Central	GoM	EWS	A/1	Beneficiary	EWS	1st
Ž		Houses	Assistance (Rs. Lacs)	Share (Rs. Lacs)	Cost (Rs. Lacs)	Share (Rs. Lacs)	Share (Rs. Lacs)	Onit Cost (Rs. Lacs)	of central share (40%)
_	1701 Infraventures at Kh. No. 57(P), 56(P), 55, 35/1, 35/3, Mauja Nanda, Tahsil Koparna, District Chandrapur through Naxpur Board	1050	1575.00	1050.00	N/A	To be finalized	To be finalized	7.19	630.00
C1	Rajmudra Vastunitman LLP At- Gat No-116, Khandala, Dist- Satara Through- Pune Board	134	201.00	134.00	N/A	To be finalized	To be finalized	8.97	80.40
6	Skyline Enterprises At: Gat No- 308, 309, Jamkhed through- Nashik Board	280	420.00	280.00	N/A	To be finalized	To be finalized	9.97	168.00
+	Vijyalaxmi Infrarealtors at Sr. No. 331(Part), Bokori, Tal. Haveli through- PMRDA	3200	4800.00	3200.00	N/A	To be finalized	To be finalized	14.00	1920.00
10	Vijyalaxmi Infrarealtors (Ajinky Mahadeo Kanchan) at Sr. No. 200/2, Koregaonmul, Tal. Havelithrough- PMRDA	800	1200.00	800.00	N/A	To be finalized	To be finalized	9.95	480.00
	Deeparthat Mulkhed, Tal. Mulsi through- PMRDA	937	1405.50	937.00	N/A	To be finalized	To be finalized	11.27	562.20
	Deshmukh Developers at Gat No. 347 (part), Dapodi, (Kadegaon), Tal. Daund through, PMRDA	400	00.009	400.00	N/A	To be finalized	To be finalized	10.00	240.00
	C. L 30th CO. 17 (10 2010								

Minutes of the 38th CSMC/26.09.2018

an

		1		I	1	1	· [
300.00	251.40	1174.80	75.60	67.20	To be finalized	75.60	126.00
12.00	15.20	10.49	Ready reckon price	N/A	N/A	N/A	V/V
To be finalized	To be finalized	To be finalized	To be finalized	To be finalized	To be	To be finalized	To be finalized
To be finalized	To be finalized	To be finalized	To be finalized	To be finalized	To be finalized	To be finalized	To be finalized
N/A	√/X 	N/N	V/X	N/A	N/A	N/A	N/A
500.00	419.00	1958.00	126.00	112.00	63.00	126.00	210.00
750.00	628.50	2937.00	189.00	168,00	94.50	189.00	315.00
500	419 ·	1958	126	112	63	126	210
Deshmukh Developersat Gat No. 215 (part), 216 (part), 217, Boripardhi (Kadegaon), Tal. Daundthrough-PMRDA	Gada Group at Gat No. 1,2,3,4,5 Khed,Charholi Rd.	Linity Global Realtors at St. No. 160/13, 160/1B, 160/2, 161/2, Dhingrajwadi, Tal. Shirur rhrough- PMRDA	MI/s Sky Developers and promoters India Pvt. Ltd. Ar Gotal Panjari, Sr. No. 44/1 Nagpur through- Nagpur Board	M/s Royal Realities At Mauja-Yerkheda, Tal- Kamthi, S. No. 203/1 A through- Nagpur Board	M/s Bharmal Builders and Developers At- S. No.147/1, Mauja-Bhilgaon, Tal- Kamthi, Dist-Nagpur Inrough- Nagpur Board	M/s Paradise Associates At S. No. 81/1, 82, Mauja- Waghdhara, Tal- Hingana, Dist- Nagpur through- Nagpur Board	M/s Green Space At S. No. 21/1, 21/3, Ghotal Panjari, Nagpur Board
⊃c	6	2	=	<u>e</u> 1	5	; ; <u>†</u>	15

Manutes of the 38th CSMC/26.09.2018



arm

Annexure XIII-D: Salient details of 17 BLC (N) projects submitted by the State of Maharashtra

Ks. in lakhs	itl of	(S) (S)	000	0					
KS. 1	y 1st Instl. of Central Assistance	(40%)	180.00	78.00	66.00	120.00	88.80	126.00	155.40
	Beneficiar Share	1297.02	842.40	427.27	342.85	571.00	436.60	746.18	724.94
Project Cost	Implementing Beneficiary 1st Instl. of Agency Share Share Central Assistance	115.60	63.69	13.39	0.00	0.00	0.00	0.00	68.62
P	State	406.00	300.00	130.00	110.00	200.00	148.00	210.00	259.00
	Central Assistance	00.609	450.00	195.00	165.00	300.00	222.00	315.00	388.50
	Total Project Cost	2427.62	1656.09	765.66	617.85	1071.00	806.60	1271.18	1441.06
S	ST	33	17		23	2	21	 ∞	22
Detai	sc	36	28	22	6	9	15	13	72
Beneficiary Details	Gen	58	125	73	41	110	31	70	127
	General (Including OBC)	337	225	107	78	192	112	189	165
No of Beneficiaries		406	300	130	110	200	148	210	259
Implementing Agency		Jalgaon Municipal Corporation	Anjangaon Municipal Council	Malegaon Municipal Corporation	Maregaon Municipal Council	Murtjapur Municipal Council	Parola Municipal Council	Sasvad Municipal Council	Udgir Municipal Council
Z. S.			2 2 0	e - 0	I				<u> </u>

Minutes of the 38th CSMC/26,09,2018

79.20								ı	
	70.20	162.00	27.00	75.00	93.00	90:00	82.80	30.60	1,767.60
420.88	315.90	898.20	149.13	415.40	513.68	528.89	460.75	169.02	9,260.11
00:00	30.42	0.00	0.00	00:00	0.00	0.00	0.00	0.00	291.72
132.00	117.00	270.00	45.00	125.00	155.00	150.00	138.00	51.00	2,946.00
198.00	175.50	405.00	67.50	187.50	232.50	225.00	207.00	76.50	4,419.00
750.88	638.82	1573.20	261.63	727.90	901.18	903.89	805.75	296.52	16,916.83
5	4	7	₩	6	r.	-	10	r.	174
18	ر ي	4	0	6	7	0	27	4	303
20	25	199	7	50	∞	7	26	24	;
109	110	259	44	107	143	149	101	42	2,469
132	117	270	45	125	155	150	138	51	2,946
9 Wani Municipal Council	Warud Municipal Council	Ashta Municipal	Kuhi Municipal Council	Kalameshwat Municipal Council	Mowad Municipal Council	Warora Municipal Council	Narkhed Municipal Council	Shirala Municipal Council	Total
6	9		21	13	1	5	91		



Annexure XIV: Salient details of the 2 AHP (PPP) considered 'in-principal' in 33" CSMC i/r of State of Maharashtra

Rs. in lakhs

SI. Zo.	Project Name	Compo	EWS	MIG	HIG	MIG HIG Cost Cost (Rs. Lakhs)	Central Assistance (Rs. Lakhs)	GoM Share (Rs. Lakhs)	1st instalment of central assistance (40%)
	Projects on PPP Model to be developed on Private Land								
-	Construction of 975 tenements by Rajendra Sukhdev Mugane at Sukhdev Nagar Barshi, Gat No-1240/2/1/2 & 1239/2/1/1	AHP	526			8670.00	1,462.50	975.00 585.00	585.00
-;	Construction of 900 tenements by RSM Dharashiv Shelters developer at RSM Dharashiv Shelters, Car No 380, Osmanabad.	ЛНР	006	<u>.</u>		6791.93	1,350.00	00.006	900.00 540.00
	Total		1875			15,461.93			1,125.00

